

**The Spark Foundation - GRIP Program**

**Data Science and Business Analytics**

**Task - Exploratory Data analysis on Sample Super Store**

By Rahul Salokhe



# Sample Super Store

Total Sales  
2.30M

Total Profit  
286.40K

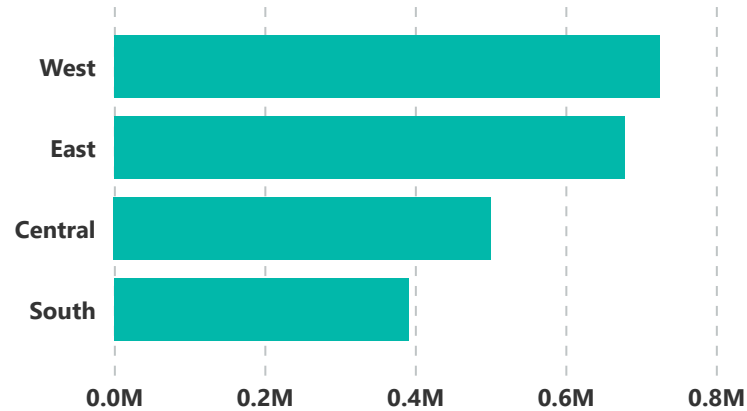
## Sub-Catego...

- ☐ Accessories
- ☐ Appliances
- ☐ Art
- ☐ Binders
- ☐ Bookcases
- ☐ Chairs
- ☐ Copiers
- ☐ Envelopes
- ☐ Fasteners
- ☐ Furnishings
- ☐ Labels
- ☐ Machines

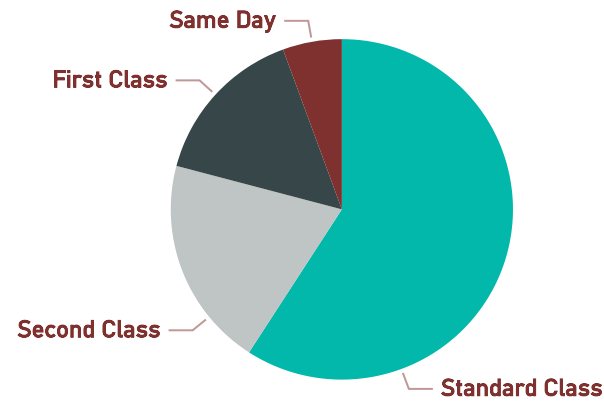
## State

- ☐ Alabama
- ☐ Arizona
- ☐ Arkansas
- ☐ California
- ☐ Colorado
- ☐ Connecticut
- ☐ Delaware
- ☐ District of Colum...
- ☐ Florida
- ☐ Georgia
- ☐ Idaho
- ☐ Illinois
- ☐ Indiana

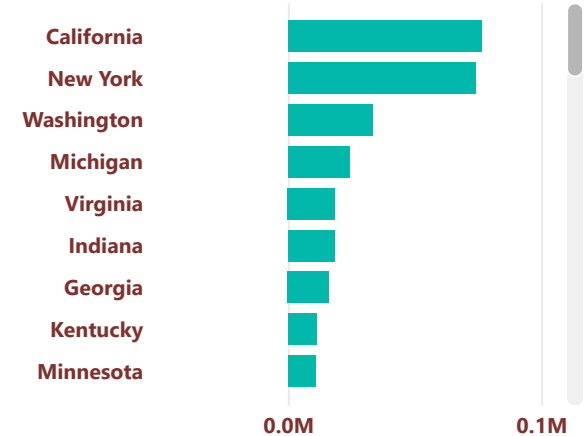
### Sales By Region



### Sales by Ship Mode



### Sum of Profit by State



### Sum of Sales by City

