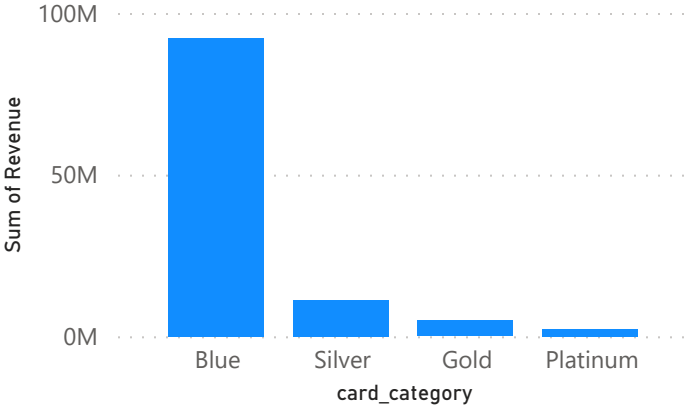


Sum of Revenue by card_category



week_num2	Previous_week_Reveneue	Current_week_Reveneue	wow_revenue
52	2140878	1866269	-12.8%
51	2053098	2140878	4.3%
50	1960305	2053098	4.7%
49	2017553	1960305	-2.8%
48	2094241	2017553	-3.7%
47	2157830	2094241	-2.9%
46	2189853	2157830	-1.5%

Credit Card Transaction Report Dashboard

Revenue

111M

Total Interest

16M

Transaction Amount

89M

Transacton Count

1M

week_start_date

All

F

M

Silver

Blue

Gold

Platinum

Q4

Q3

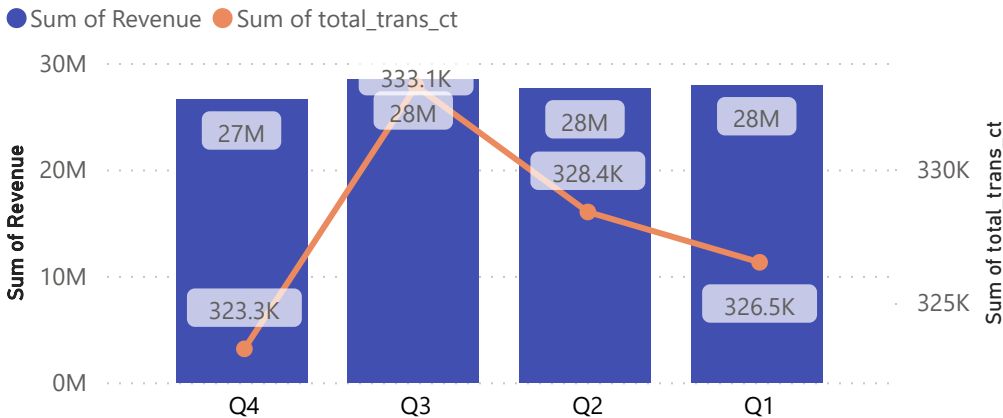
Q2

Q1

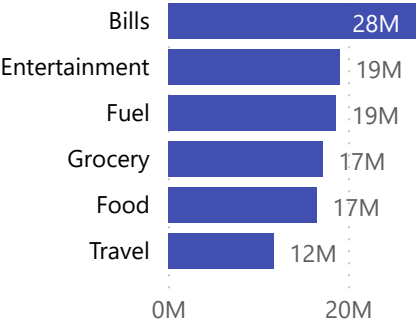
card_category Sum of Revenue Sum of total_trans_amt Sum of interest_earned

Blue	92278795	73915750	12991775
Gold	4908144	4048156	747568
Platinum	2271216	1906628	323258
Silver	11172665	9173492	1624163
Total	110630820	89044026	15686764

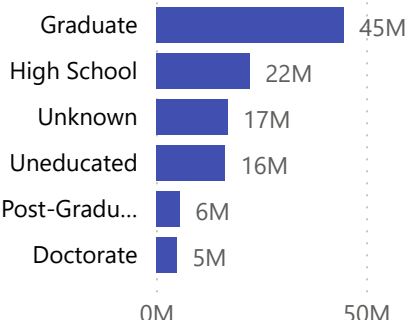
QTR Revenue and total trans count



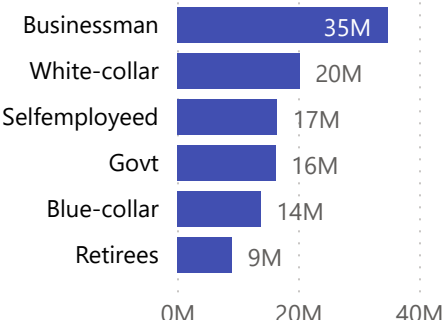
Revenue by expenduter type



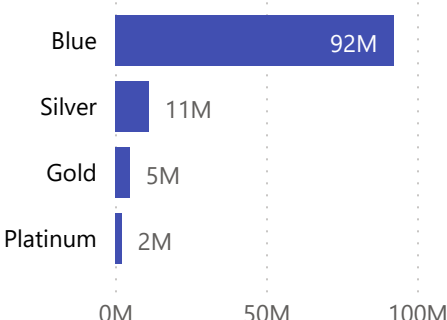
Revenue by educaton_level



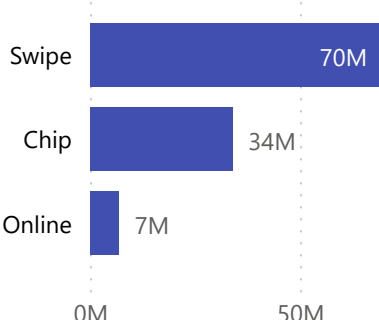
Revenue by customer_job



Revenue by Card category



Revenue by use chip



Credit Card Customer Report Dashboard

Revenue

110.6M

Total Interest

15.7M

Income

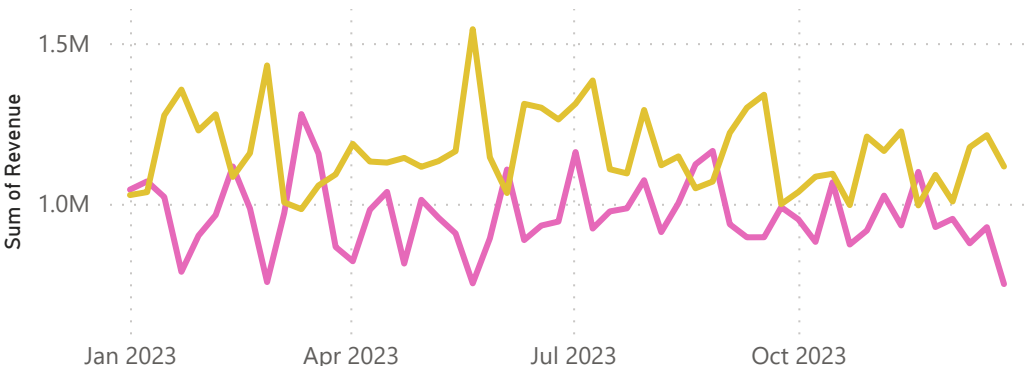
10.3K

CSS

3.19

Revenue by Week

gender F M




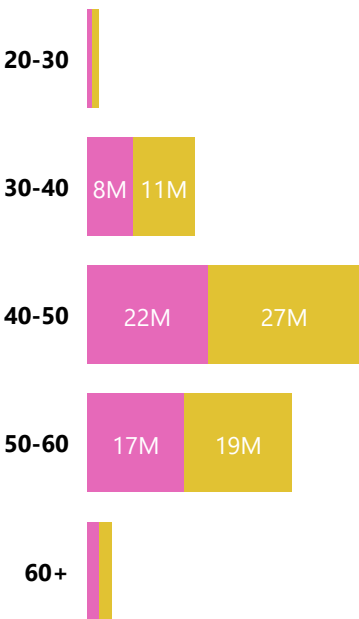
Q4

Q3

Q2

Q1

Revenue by Age group



week_start_date

All

Silver

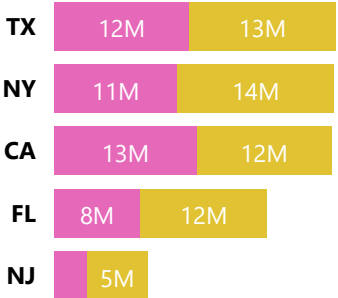
Blue

Gold

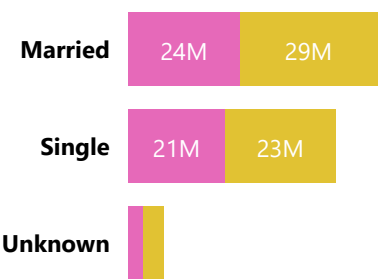
Platinum

customer_job	Sum of Revenue	Sum of interest_earned	income
Blue-collar	3712	482	10005
Blue-collar	3573	193	10006
Blue-collar	3407	193	10008
Blue-collar	3516	652	10019
Blue-collar	3035	169	10037
Total	110630820	15686764	

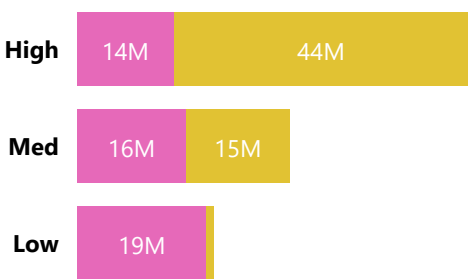
Top 5 State



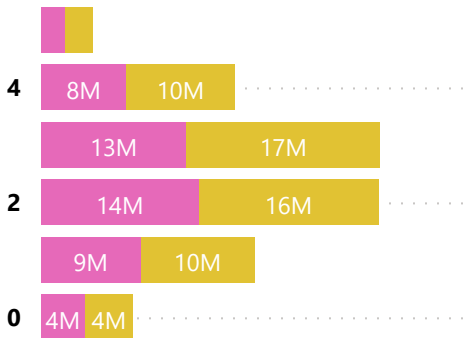
Revenue by Marital status



Revenue by Income grp



Revenue by dependent



Revenue by Education

