

# Credit Card Transaction Report

Revenue

56M

Total\_Transaction

45M

Interest\_earned

8.0M

Trans\_count

667...

Q4

Q3

Q2

Q1

Week\_Start\_Date

All

F

M

Silver

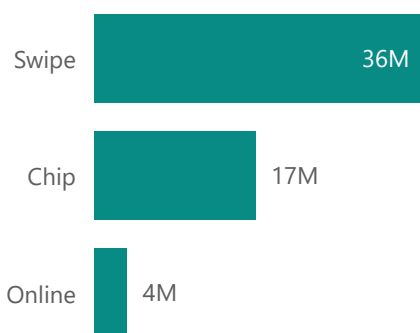
Blue

Gold

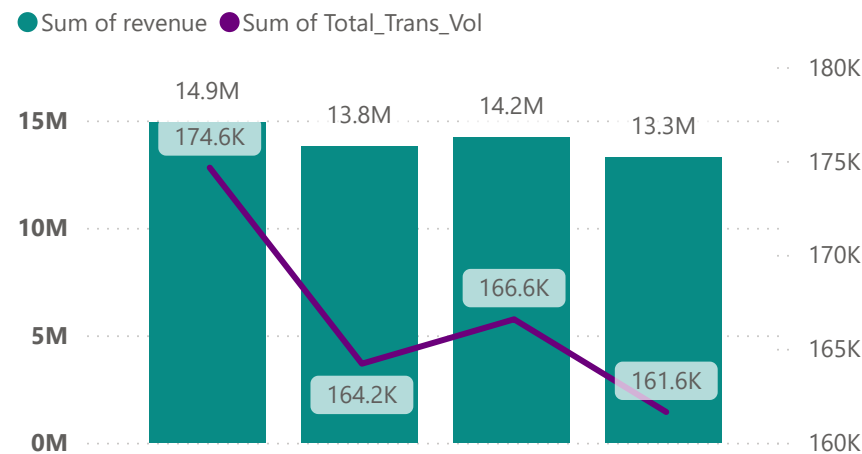
Platinum

Card_Category	Sum of revenue	Sum of Total_Trans_Amt	Sum of Interest_Earned
Blue	46905433	37571433	6601700
Gold	2505672	2067443	380554
Platinum	1171203	982197	167776
Silver	5695184	4677763	826736
Total	56277492	45298836	7976766

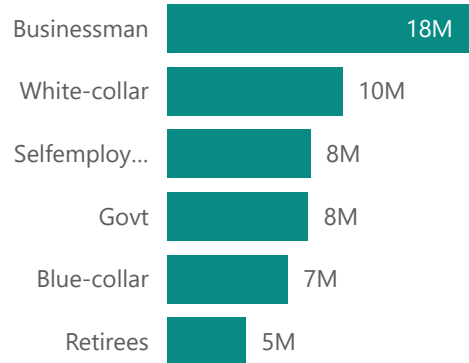
revenue by chips\_



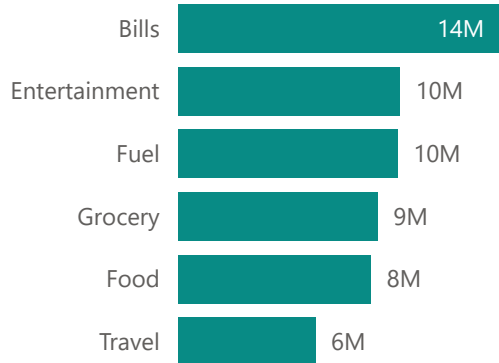
revenue and Total\_Trans\_count by Qtr



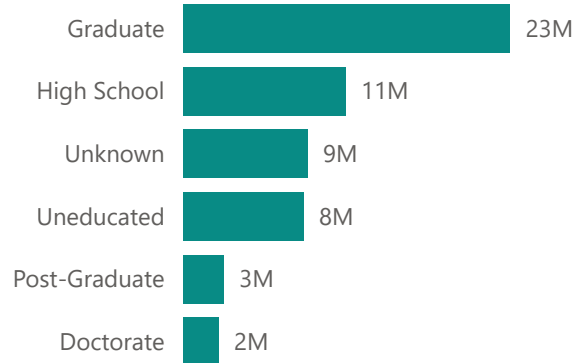
revenue by job\_



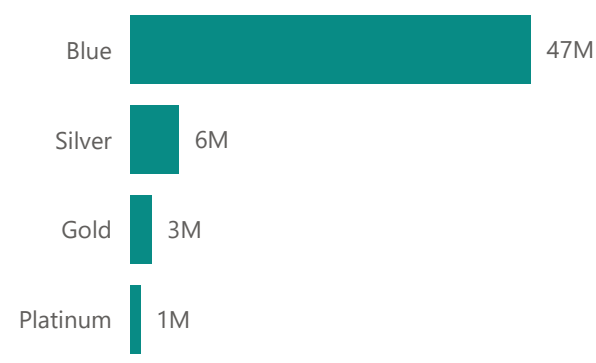
revenue by Exp\_Type



revenue by Edu\_



revenue by cards\_



# Credit Card Customer Report

Revenue

56M

Income

576M

Interest\_earned

8.0M

CSS

3.19

Silver

Blue

Gold

Platinum

Swipe

Online

Chip

Q4

Q3

Q2

Q1

Week\_Start\_Date

All

M

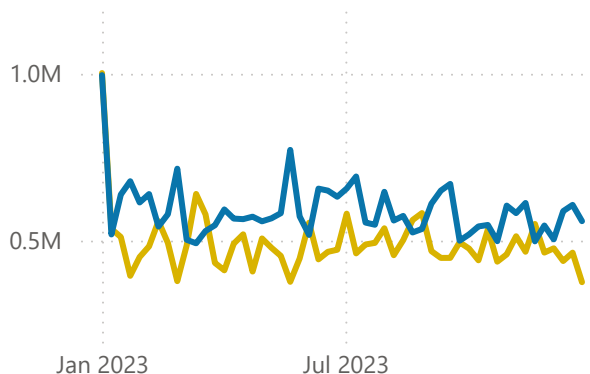
31M

F

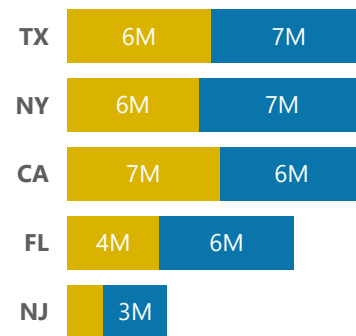
26M

Customer_Job	Sum of revenue	Sum of Income	Sum of Interest_Earned
Blue-collar	7063792	72262158	973139
Businessman	17703046	186959919	2582928
Govt	8255818	88773989	1181783
Retirees	4595637	48675030	638333
Selfemployed	8392166	75313288	1136576
White-collar	10267022	102020055	1464007
Total	56277492	575914439	7976766

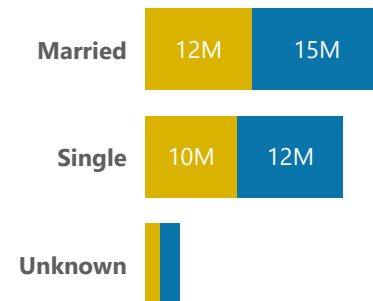
revenue by week



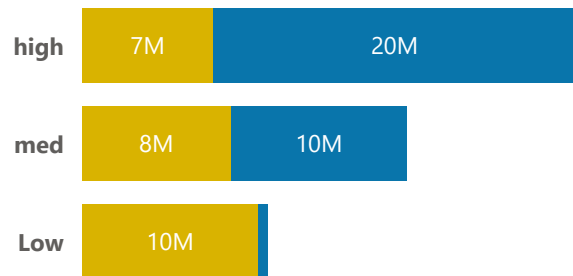
Top\_5 revenue by state\_cd



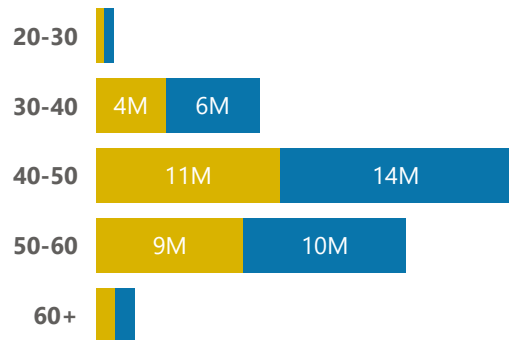
revenue by Marital\_status



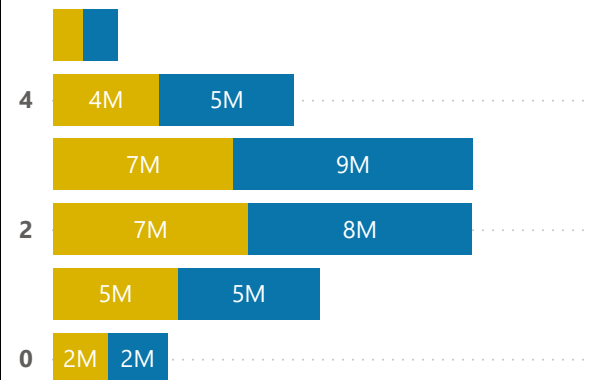
Sum of revenue by salary\_group and Gender



revenue by age\_group



revenue by depend\_count



revenue by edu\_level

