

# Credit Card Transaction Report

Total Revenue  
57M

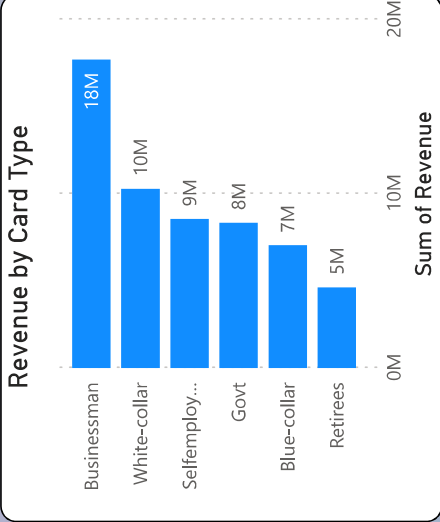
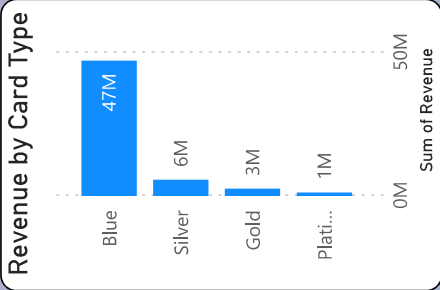
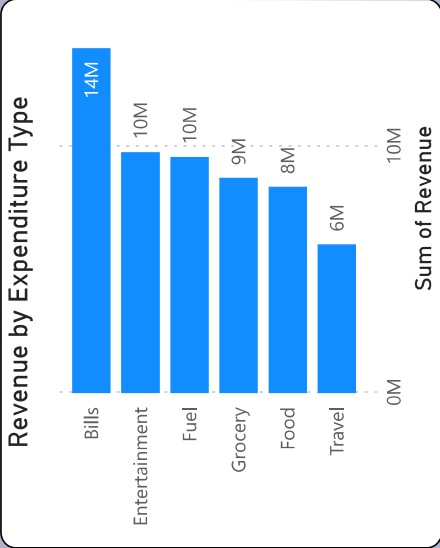
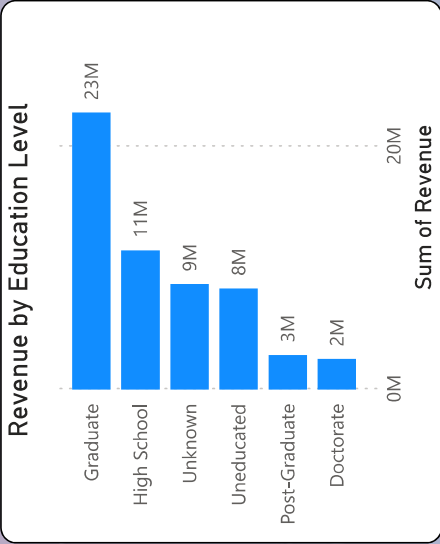
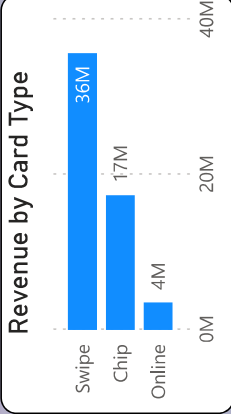
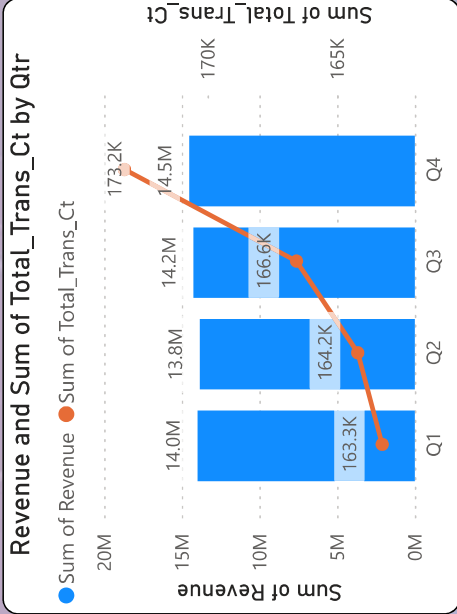
Interest  
7.98M

Total transactions  
667K

Transaction Amount  
46M



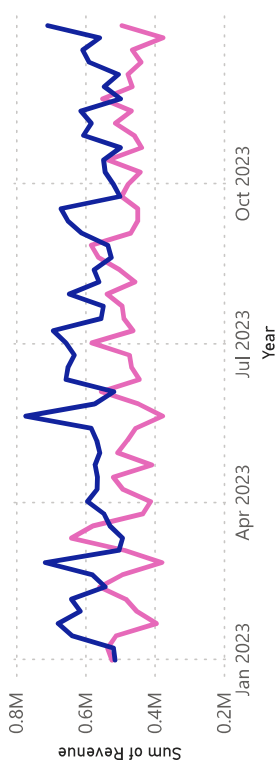
Card_Category	Sum of Revenue	Sum of Total_Trans_Amt	Sum of Interest_Earned
Blue	47188612	37840749	66,14,172.62
Silver	5659109	4647596	8,21,922.98
Gold	2533682	2091362	3,84,755.16
Platinum	1135608	953314	1,61,629.05
Total	56517011	45533021	79,82,479.81



# Credit Card Transaction Report

Total Revenue	Interest	Income	CSS
57M	7.98M	588M	3.19

Sum of Revenue by Year, Quarter, Month, Day and Gender



Week\_Start\_Date

All

Q4

Q3

Q2

Q1

Gold

Silver

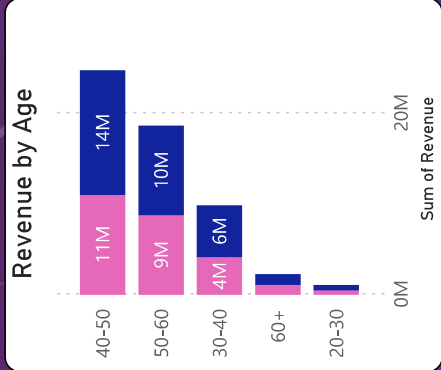

Blue

Platinum

LOW

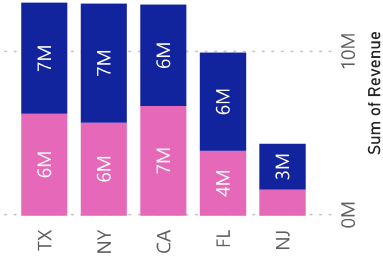
MEDIUM

High

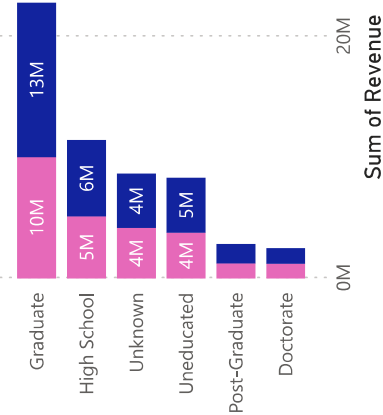


Customer_Job	Sum of Revenue	Sum of Income	Sum of Interest_Earned
Blue-collar	7040606	73516911	9,67,751.42
Businessman	17697472	190350431	25,84,604.01
Govt	8335534	90834727	11,82,230.84
Retirees	4617448	49619308	6,41,692.22
<b>Total</b>	<b>56517011</b>	<b>587599783</b>	<b>79,82,479.81</b>

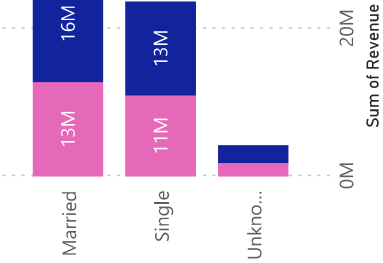
Top 5 States



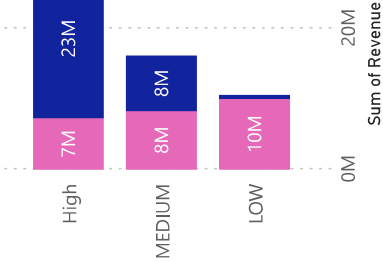
Revenue by Job



Revenue by Marital Status



Revenue by Income



Dependent Wise

