



Adidas US Interactive Sales Dashboard



Note:

Last Update 25/7/2022

Slicer

Region

Midwest	Northeast
South	Southeast
West	

Years

2020	2021
------	------

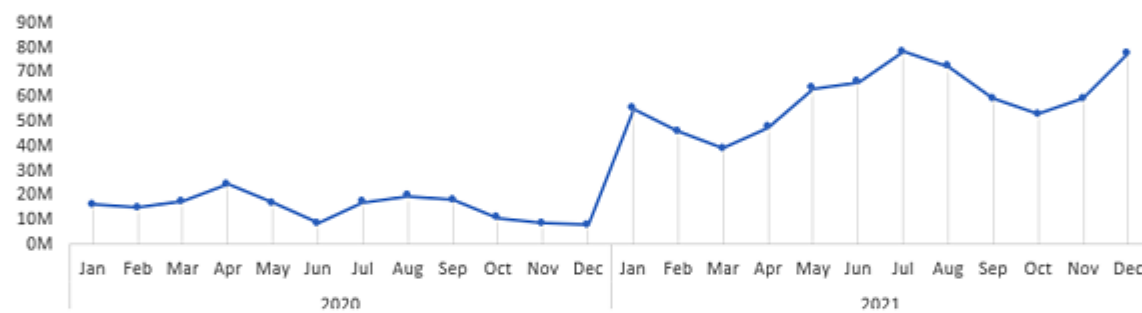
Product

Men's Apparel	Men's Athletic Foot...
Men's Street Footw...	Women's Apparel
Women's Athletic F...	Women's Street Fo...

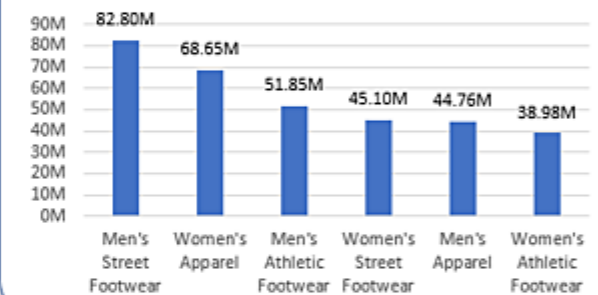
Sales Method

In-store	Online
Outlet	

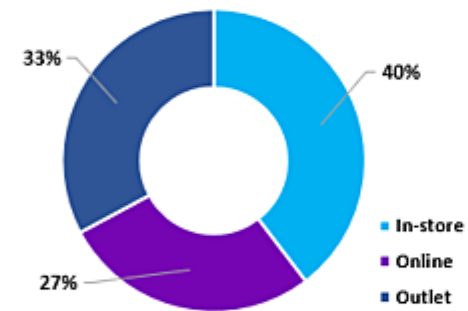
Sales By Months In Last 2 Years



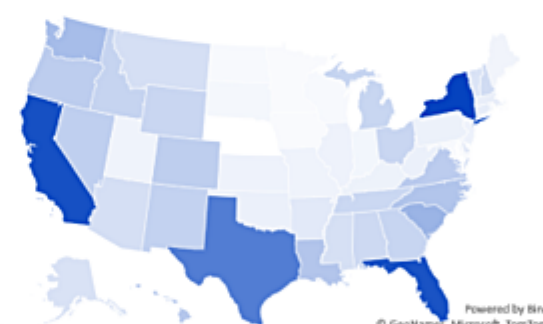
Profit By Products



Sales Method



Sales By Region



Sales By Channel

