

BANK LOAN REPORT | SUMMARY



Summary

Overview

Details

State

All

Grade

All

Purpose

All

Total Loan Applications

38.6K

MTD

4.3K

MTD

6.9%

Total Funded Amount

\$435.8M

MTD

\$54.0M

MTD

13.0%

Total Amount Received

\$473.1M

MTD

\$58.1M

MTD

15.8%

Avg Interest Rate

12.0%

MTD

12.4%

MTD

3.5%

Avg DTI

13.3%

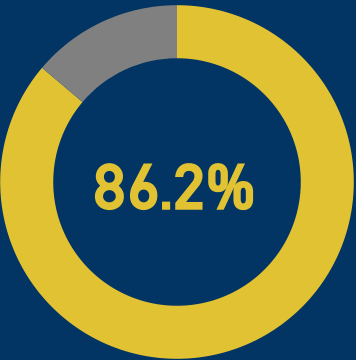
MTD

13.7%

MTD

2.7%

Good Loan Issued



Good Loan Applications

33.2K

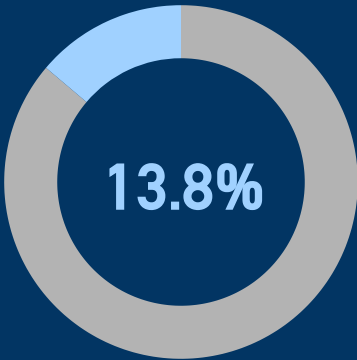
Good Loan Funded Amount

\$370.2M

Good Loan Total Received

\$435.8M

Bad Loan Issued



Bad Loan Applications

5.3K

Bad Loan Funded Amount

\$65.5M

Bad Loan Total Received

\$37.3M

Loan Status

Loan Status	Total Loan Applications	Total Funded Amount	Total Amount Received	MTD Funded Amount	MTD Total Amount Received	Avg Intrest Rate	AVG DTI
Fully Paid	32145	\$35,13,58,350	\$41,15,86,256	\$4,13,02,025	\$4,78,15,851	11.64%	13.17%
Charged Off	5333	\$6,55,32,225	\$3,72,84,763	\$87,32,775	\$53,24,211	13.88%	14.00%
Current	1098	\$1,88,66,500	\$2,41,99,914	\$39,46,625	\$49,34,318	15.10%	14.72%
Total	38576	\$43,57,57,075	\$47,30,70,933	\$5,39,81,425	\$5,80,74,380	12.05%	13.33%

# BANK LOAN REPORT | OVERVIEW



Summary

Overview

Details

State

All

Grade

All

Good vs Bad Loan

All

Total Loan Applications

38.6K

MTD

4.3K

MTD

6.9%

Total Funded Amount

\$435.8M

MTD

\$54.0M

MTD

13.0%

Total Amount Received

\$473.1M

MTD

\$58.1M

MTD

15.8%

Avg Interest Rate

12.0%

MTD

12.4%

MTD

3.5%

Avg DTI

13.3%

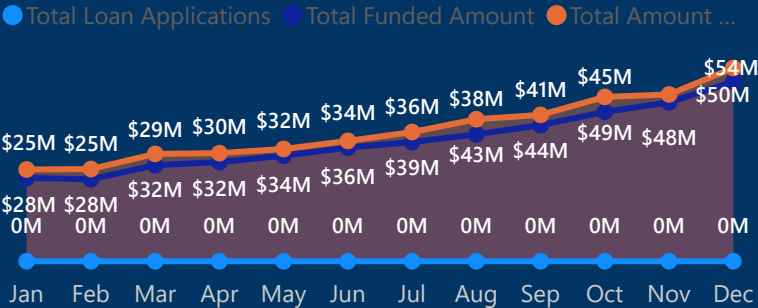
MTD

13.7%

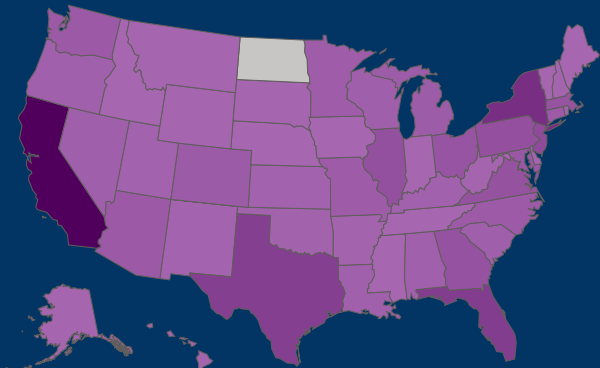
MTD

2.7%

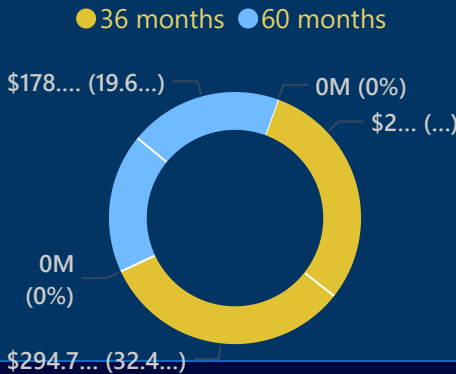
Total Loan Applications, Total Funded Amount and Total Amount Received by Month



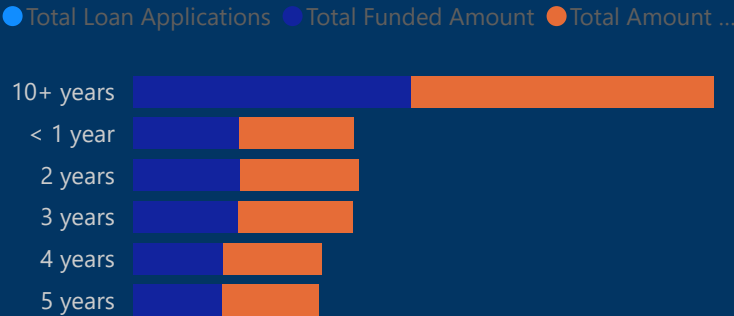
Total Loan Applications by State



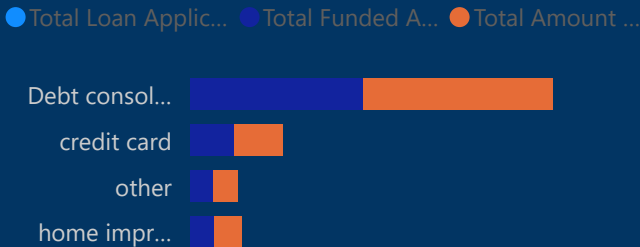
Total Loan Applications by Term



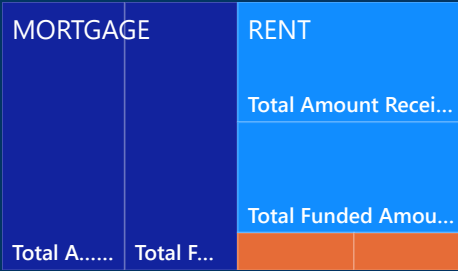
Total Loan Applications, Total Funded Amount and Total Amount Received by Employee Length



Total Loan Applications, Total Funded Amount and Total Amount Received by Purpose



Total Loan Applications, Total Funded Amount and Total Amount Received by Home Ownership



# BANK LOAN REPORT | DETAILS



Total Loan Applications

38.6K

MTD

4.3K

MTD

6.9%

Total Funded Amount

\$435.8M

MTD

\$54.0M

MTD

13.0%

Total Amount Received

\$473.1M

MTD

\$58.1M

MTD

15.8%

Avg Interest Rate

12.0%

MTD

12.4%

MTD

3.5%

Avg DTI

13.3%

MTD

13.7%

MTD

2.7%

Summary

Overview

Details

State

All

Grade

All

Good vs Bad Loan

All

ID	Purpose	Home Ownership	Grade	Sub Grade	Issue Date	Funded Amount	Int Rate	Installment	Amount Received
632417	small business	OWN	F	F1	11 May 2021	\$35,000	0.20	932.17	\$10,430
653921	renewable_energy	MORTGAGE	D	D5	11 March 2021	\$35,000	0.16	851.51	\$39,846
668166	credit card	MORTGAGE	G	G2	11 February 2021	\$35,000	0.20	936.66	\$53,494
670409	Debt consolidation	RENT	F	F3	11 February 2021	\$35,000	0.19	907.73	\$49,122
672549	credit card	MORTGAGE	E	E3	11 February 2021	\$35,000	0.17	872.48	\$52,349
672680	Debt consolidation	OWN	E	E1	11 February 2021	\$35,000	0.16	858.59	\$35,479
673070	Debt consolidation	MORTGAGE	E	E4	11 February 2021	\$35,000	0.18	879.47	\$3,511
673667	credit card	MORTGAGE	D	D5	11 February 2021	\$35,000	0.16	851.51	\$41,509
674426	Debt consolidation	MORTGAGE	F	F1	11 March 2021	\$35,000	0.18	893.54	\$53,612
674448	Debt consolidation	MORTGAGE	G	G2	11 February 2021	\$35,000	0.20	936.66	\$56,199
674846	home improvement	MORTGAGE	C	C4	11 February 2021	\$35,000	0.14	1,192.83	\$41,819
674982	Debt consolidation	MORTGAGE	G	G4	11 February 2021	\$35,000	0.21	951.21	\$14,374
675763	home improvement	MORTGAGE	E	E4	11 February 2021	\$35,000	0.18	879.47	\$43,703
676268	Debt consolidation	MORTGAGE	C	C1	11 February 2021	\$35,000	0.13	1,173.91	\$41,341
676756	Debt consolidation	MORTGAGE	E	E3	11 February 2021	\$35,000	0.17	872.48	\$49,760
678088	home improvement	MORTGAGE	E	E4	11 March 2021	\$35,000	0.18	879.47	\$41,630
678292	Debt consolidation	MORTGAGE	E	E2	11 February 2021	\$35,000	0.17	865.52	\$45,468