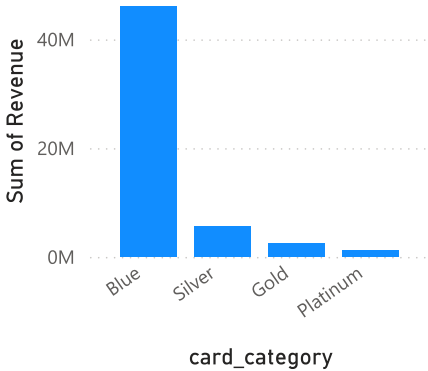
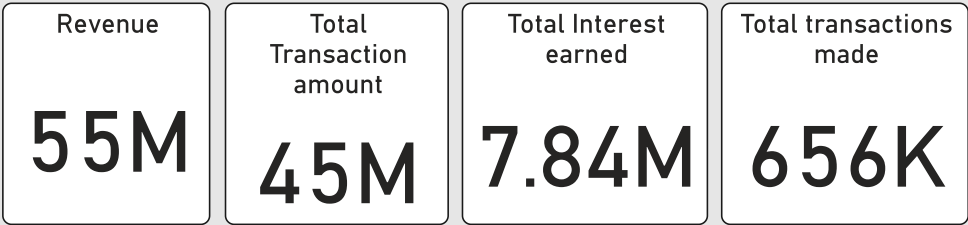


Sum of Revenue by card_category



week_num2	Current_week_revenue	Previous_week_revenue	wow_revenue
52	933134	1070439	-12.8%
51	1070439	1026549	4.3%
50	1026549	980152	4.7%
49	980152	1008777	-2.8%
48	1008777	1047120	-3.7%
47	1047120	1078915	-2.9%
Total	933134	1070439	-12.8%

Credit card Transaction Report



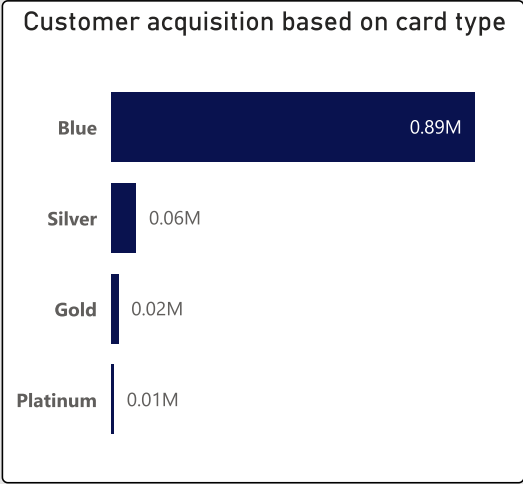
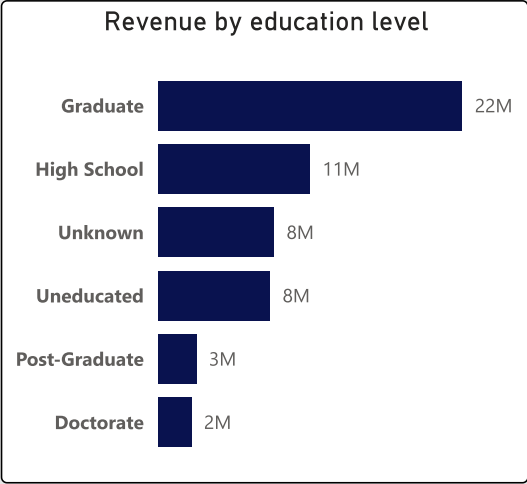
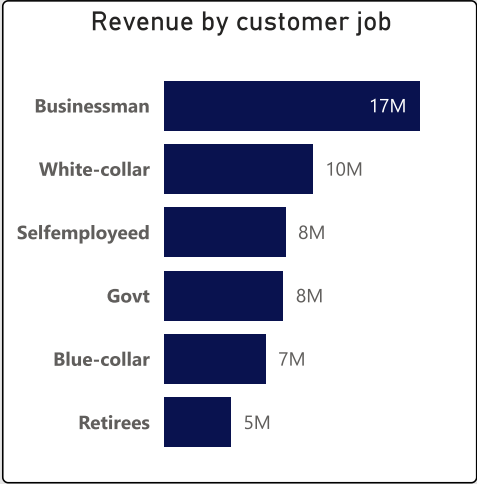
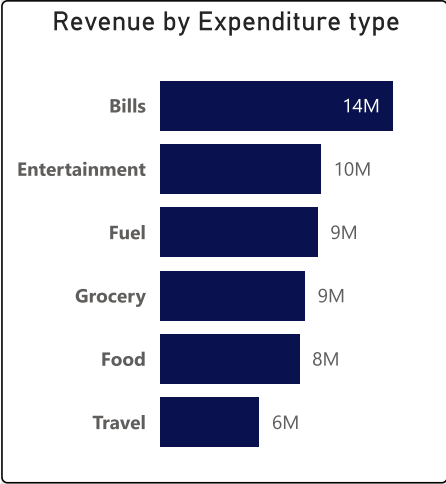
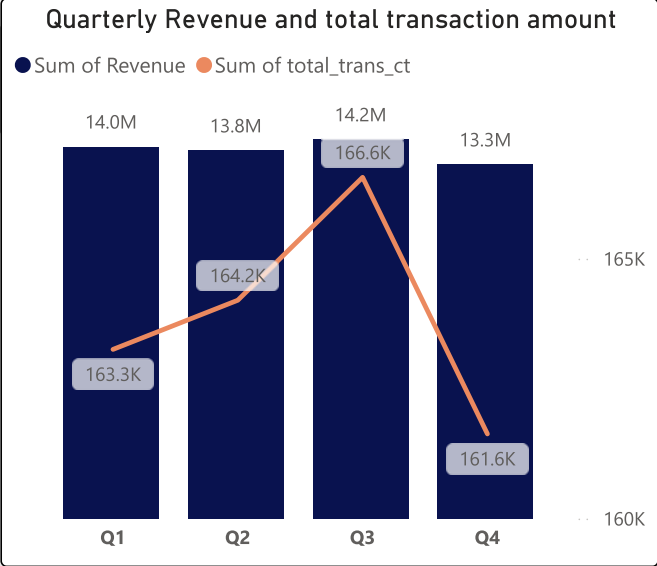
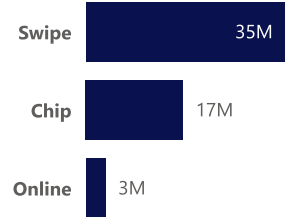
card_category	Sum of Revenue	Sum of total_trans_amt	Sum of interest_earned
Blue	46139398	36957875	64,95,887.74
Gold	2454072	2024078	3,73,784.16
Platinum	1135608	953314	1,61,629.05
Silver	5586332	4586746	8,12,081.28
Total	55315410	44522013	78,43,382.23

week_start_date

All



Revenue by use chip



Credit card Customer Report



Sum of Revenue by gender



Revenue

55M

Total Income

576M

Total Interest earned

7.84M

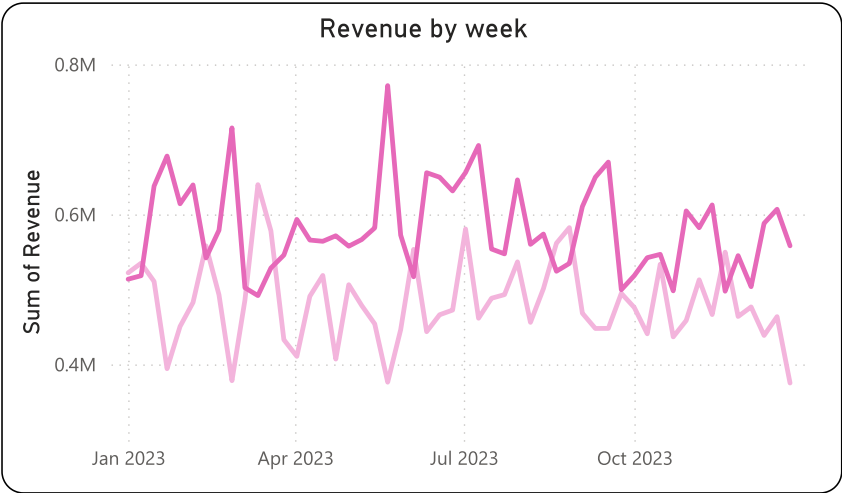
CSS

3.19

week_start_date

All

Sum of Revenue	Sum of interest_earned	customer_job	Sum of income
6904279	9,52,800.57	Blue-collar	72262158
17387832	25,39,390.31	Businessman	186959919
8111701	11,60,016.37	Govt	88773989
4535184	6,30,359.24	Retirees	48675030
8261758	11,19,741.81	Selfemployed	75313288
10114656	14,41,072.02	White-collar	102020055
55315410	78,43,382.23		575914439



Revenue by Marital Status

gend... F M

Unknown

Single

11M

12M

Married

13M

15M

Revenue by State

gen... F M

NJ

3M

FL

4M

6M

CA

7M

6M

NY

6M

7M

TX

6M

7M

Revenue by Age Group

gen... F M

20-30

30-40

5M

40-50

11M

14M

50-60

9M

10M

60+

Revenue by Dependent type

gender F M

5

4M

5M

7M

9M

7M

8M

4M

5M

0

Revenue by education level

gender F M

Doctorate

Post-Graduate

Uneducated

Unknown

High School

5M

6M

Graduate

10M

12M