

SUPER STORE SALES PROFIT REPORT

Profit by State

- State
- ☐ Alabama
- ☐ Arizona
- ☐ Arkansas
- ☐ California
- ☐ Colorado
- ☐ Connecticut
- ☐ Delaware
- ☐ District of Columbia
- ☐ Florida
- ☐ Georgia
- ☐ Idaho
- ☐ Illinois
- ☐ Indiana
- ☐ Iowa
- ☐ Kansas
- ☐ Kentucky
- ☐ Louisiana

2.30M

Sum of Sales

286.40K

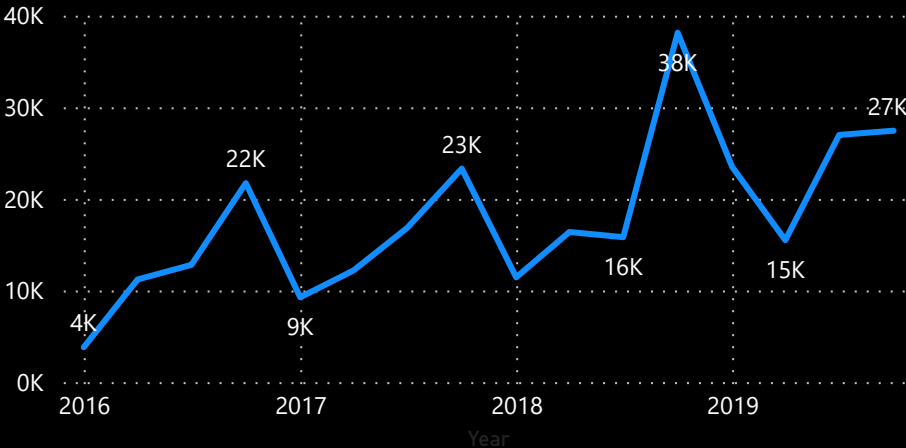
Sum of Profit

38K

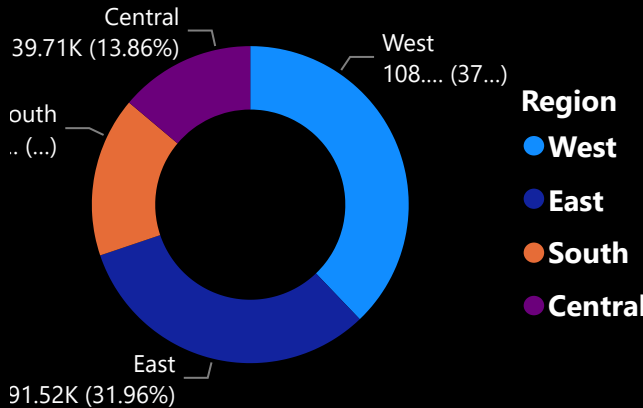
Sum of Quantity

Sub-Category	Central	East	South	West	Total
Accessories	33,956.08	45,033.37	27,276.75	61,114.12	1,67,380.32
Appliances	23,582.03	34,188.47	19,525.33	30,236.34	1,07,532.16
Art	5,765.34	7,485.76	4,655.62	9,212.07	27,118.79
Binders	56,923.28	53,498.00	37,030.34	55,961.11	2,03,412.73
Bookcases	24,157.18	43,819.33	10,899.36	36,004.12	1,14,880.00
Chairs	85,230.65	96,260.68	45,176.45	1,01,781.33	3,28,449.10
Copiers	37,259.57	53,219.46	9,299.76	49,749.24	1,49,528.03
Envelopes	4,636.87	4,375.87	3,345.56	4,118.10	16,476.40
Fasteners	778.03	819.72	503.32	923.22	3,024.28
Furnishings	15,254.37	29,071.38	17,306.68	30,072.73	91,705.16
Labels	2,451.47	2,602.93	2,353.18	5,078.73	12,486.31
Machines	26,797.38	66,106.17	53,890.96	42,444.12	1,89,238.63
Paper	17,491.90	20,172.60	14,150.98	26,663.72	78,479.21
Phones	72,403.28	1,00,614.98	58,304.44	98,684.35	3,30,007.05
Storage	45,930.11	71,612.58	35,768.06	70,532.85	2,23,843.61
Supplies	9,467.37	10,760.12	8,318.93	18,127.12	46,673.54
Total	5,01,239.89	6,78,781.24	3,91,721.91	7,25,457.82	22,97,200.86

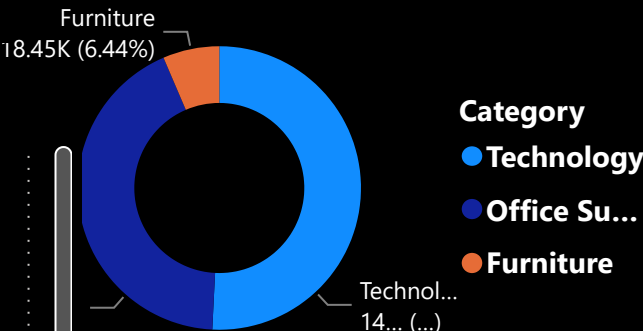
Sum of Profit by Year and Quarter



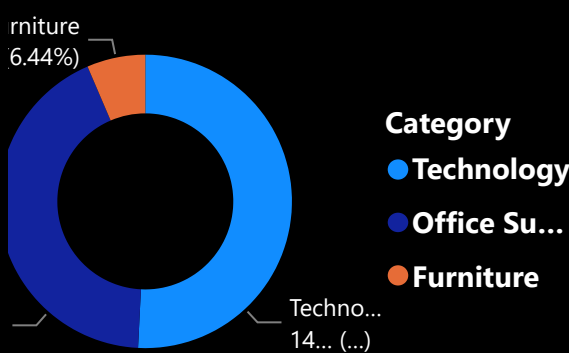
Sum of Profit by Region



Sum of Profit by Category



Sum of Profit by Category



Sum of Profit by Sub-Category

