

BANK LOAN REPORT | SUMMARY



SUMMARY

OVERVIEW

DETAILS

STATE

All

GARDE

All

PURPOSE

All

Total Loan Applications

38.6K

MTD
4.3K

MOM
6.9%

Total Funded Amount

\$435.8M

MTD
\$54.0M

MOM
13.0%

Total Amount Received

\$473.1M

MTD
\$58.1M

MOM
15.8%

Average Interest Rate

12.0%

MTD
12.4%

MOM
3.5%

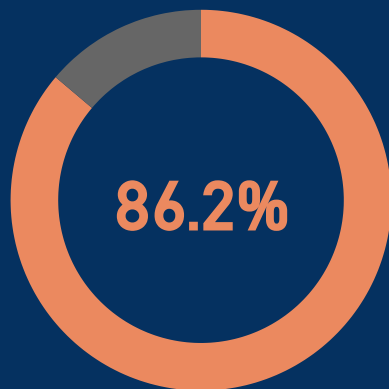
Average DTI

13.3%

MTD
13.7%

MOM
2.7%

GOOD LOAN ISSUED



Good loan applications

33.2K

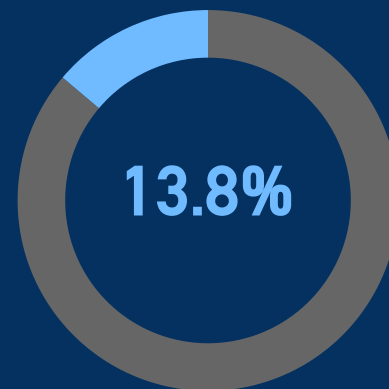
Good loan Amount...

\$435.8M

Good Funded Amount

\$370.2M

BAD LOAN ISSUED



Bad loan applications

5K

Bad Funded Amount

\$65.5M

Bad loan Amount...

\$37.3M

LOAN STATUS

loan_status	Total_Loan_Applications	Total_Loan_Amount	Total_Loan_Payment	MTD_funded_amount	PMTD_amount_received	Average_int_rate	Average_dti
Current	1098	\$1,88,66,500	\$2,41,99,914	\$39,46,625	3717514	15.10%	14.72%
Charged Off	5333	\$6,55,32,225	\$3,72,84,763	\$87,32,775	3994065	13.88%	14.00%
Fully Paid	32145	\$35,13,58,350	\$41,15,86,256	\$4,13,02,025	42420451	11.64%	13.17%
Grand Total	38576	\$43,57,57,075	\$47,30,70,933	\$5,39,81,425	50132030	12.05%	13.33%

BANK LOAN REPORT | OVERVIEW



SUMMARY

OVERVIEW

DETAILS

SELECT MEASURE

Total_Loan_... ▾

STATE

All ▾

GARDE

All ▾

PURPOSE

All ▾

Total Loan Applications

38.6K

MTD

4.3K

MOM

6.9%

Total Funded Amount

\$435.8M

MTD

\$54.0M

MOM

13.0%

Total Amount Received

\$473.1M

MTD

\$58.1M

MOM

15.8%

Average Interest Rate

12.0%

MTD

12.4%

MOM

3.5%

Average DTI

13.3%

MTD

13.7%

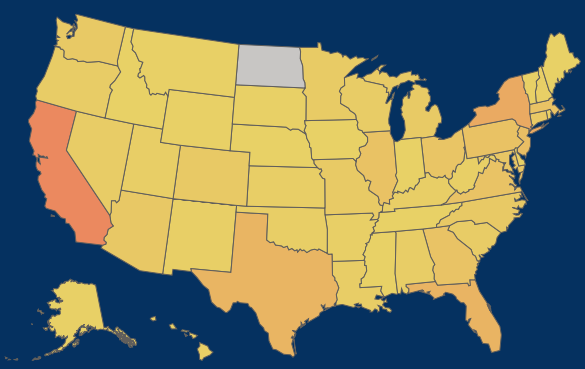
MOM

2.7%

Total_Loan_Applications by Month_name

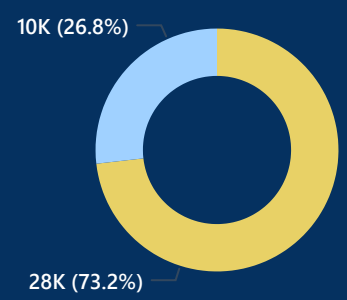


Total_Loan_Applications by State

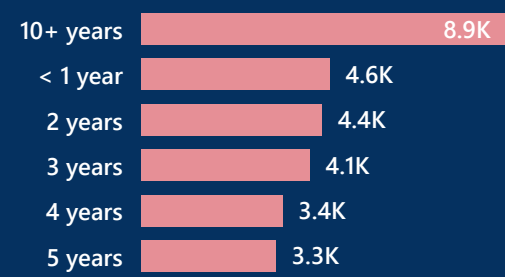


Total_Loan_Payment by Term

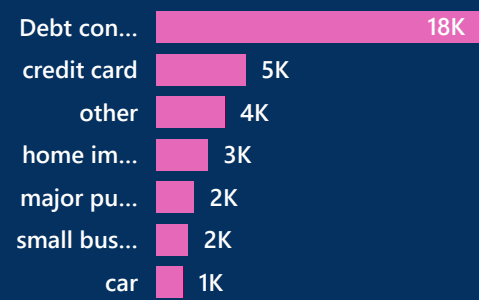
Term ● 36 months ● 60 months



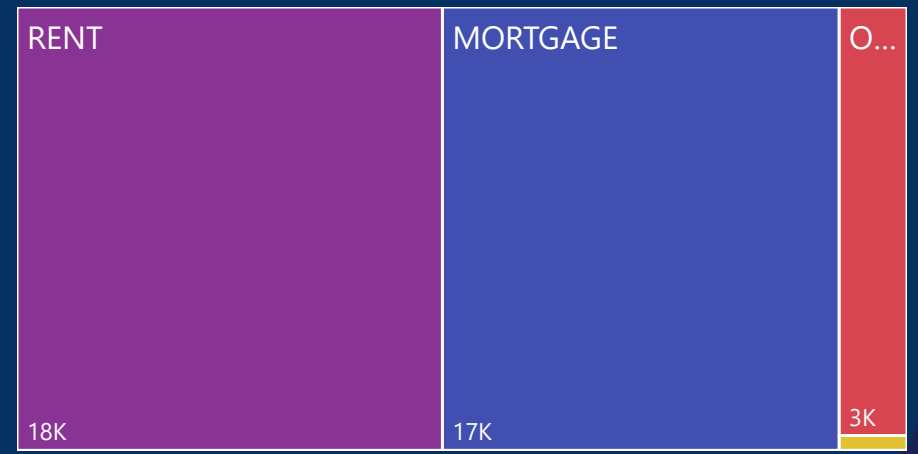
Total_Loan_Applications by EMP_length



Total_Loan_Applications by purpose



Total_Loan_Applications by Home Ownership



BANK LOAN REPORT | DETAILS



Total Loan Applications

38.6K

MTD

4.3K

MOM

6.9%

Total Funded Amount

\$435.8M

MTD

\$54.0M

MOM

13.0%

Total Amount Received

\$473.1M

MTD

\$58.1M

MOM

15.8%

Average Interest Rate

12.0%

MTD

12.4%

MOM

3.5%

Average DTI

13.3%

MTD

13.7%

MOM

2.7%

SUMMARY

OVERVIEW

DETAILS

STATE

All



GARDE

All



PURPOSE

All



Id	Purpose	Home_Ownershi p	Grade	Sub_Grade	issue_date	Total_Loa n_Amount	Sum of int_rate	Sum of installment	Total_Loan_Payment ▲
432820	other	RENT	C	C3	09 August 2021	\$1,000	0.14	33.97	\$34
763325	moving	RENT	D	D5	11 May 2021	\$1,000	0.17	35.90	\$36
457883	other	RENT	B	B5	09 November 2021	\$2,000	0.13	66.94	\$67
529214	other	RENT	B	B3	10 June 2021	\$1,600	0.11	34.89	\$70
690459	small business	OWN	C	C5	11 March 2021	\$3,000	0.14	70.07	\$70
543732	moving	RENT	D	D3	10 July 2021	\$1,000	0.16	34.96	\$79
366248	Debt consolidation	RENT	D	D2	08 December 2021	\$2,450	0.14	84.24	\$84
660835	wedding	RENT	C	C4	11 February 2021	\$4,000	0.14	92.66	\$92
847552	other	RENT	E	E4	11 August 2021	\$1,200	0.19	44.17	\$97
489032	Debt consolidation	MORTGAGE	B	B2	10 March 2021	\$20,000	0.10	647.70	\$99
448326	educational	RENT	C	C1	09 October 2021	\$1,325	0.13	44.57	\$103
867876	other	RENT	C	C1	11 September 2021	\$2,500	0.13	56.87	\$113
606429	home improvement	MORTGAGE	C	C3	10 October 2021	\$1,200	0.13	40.43	\$121
504214	moving	RENT	B	B1	10 April 2021	\$1,600	0.10	51.54	\$122
754872	Debt consolidation	OWN	C	C5	11 May 2021	\$1,600	0.15	55.65	\$126
798434	other	RENT	E	E3	11 July 2021	\$5,000	0.19	129.13	\$128