



Credit Card Transaction Report

Q4

Q3

Q2

Q1

week_start_date

All

Total Transaction
Count

656K

Total interest

7.84M

Revenue

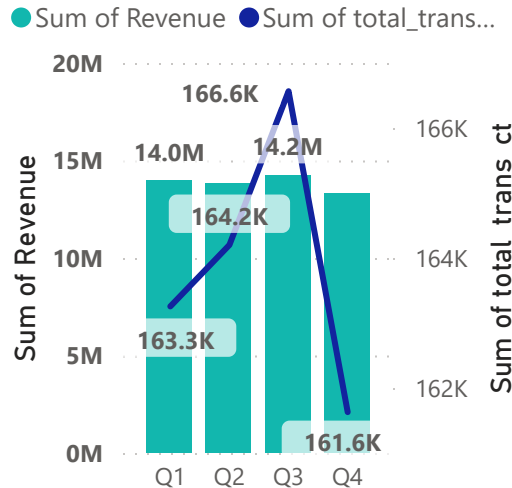
55M

Total Transaction
Amount

45M

card_category	Sum of Revenue	Sum of total_trans_ct	Sum of total_trans_amt	Sum of interest_earned
Blue	46139398	581338	36957875	64,95,887.74
Silver	5586332	48599	4586746	8,12,081.28
Gold	2454072	18224	2024078	3,73,784.16
Platinum	1135608	7490	953314	1,61,629.05
Total	55315410	655651	44522013	78,43,382.23

QTR of Revenue and Sum of
total_trans_ct by qtr



F

M

Med

Low

High


Silver

Blue

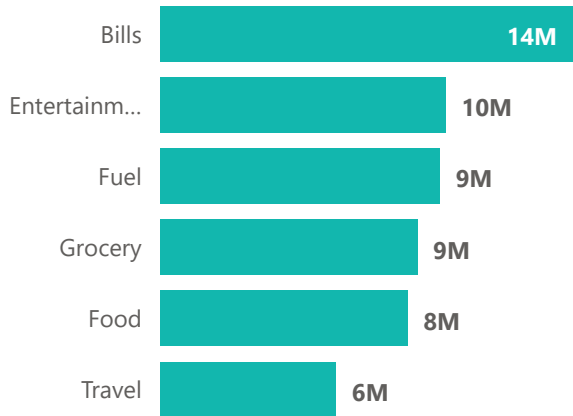
Gold

Platin...

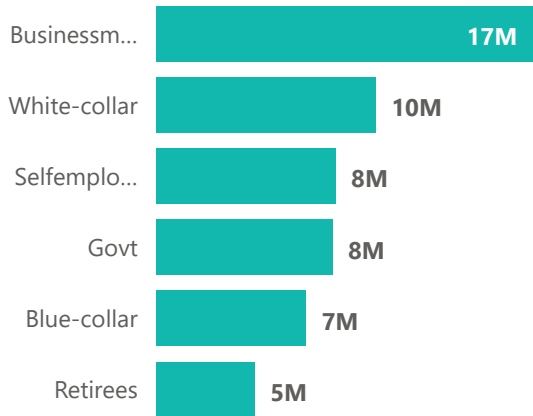
Revenue by use chip



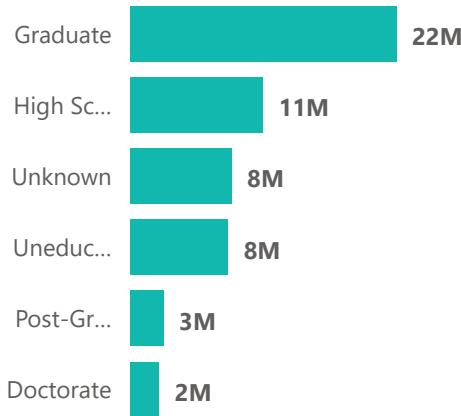
Revenue by exp_type



Revenue by job



Revenue by education



Revenue by Card-Category

