

SALES ANALYSIS DASHBOARD

BY RAJALAKSHMI B

Year

2012

2013

2014

2015

Sales

\$12.64M

Quantity

178.31K

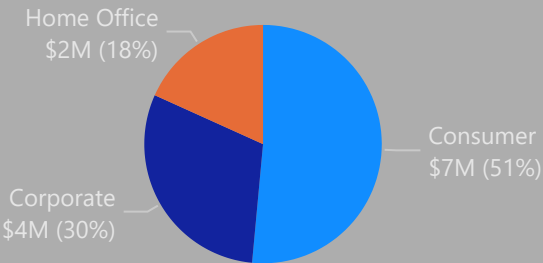
Avg. Delivery Days

4

Returned Orders

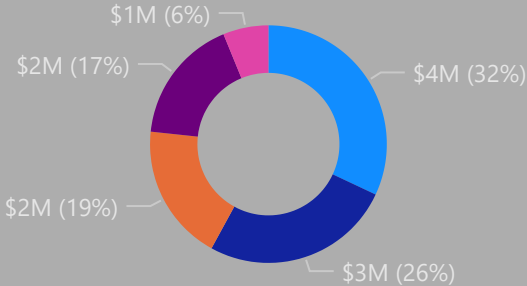
1079

Sales by Segment



Segment Consumer Corporate Home Office

Sales by Market

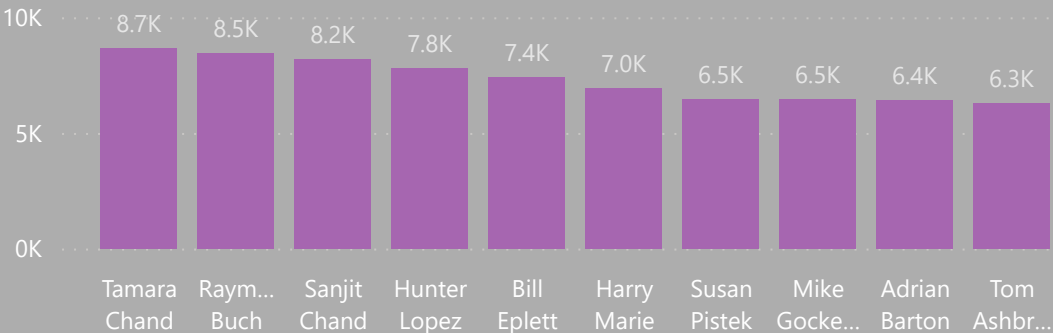


Market Asia Pacific Europe USCA LATAM

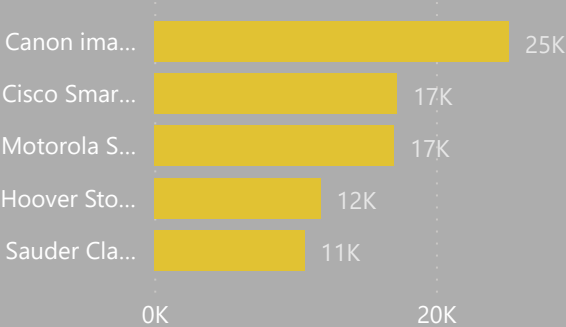
Sales by Region



TOP 10 Customer



TOP 5 Profit Product



TOP 5 Loss Product

