

# E-Commerce Sales Performance Dashboard

148K

Total Profit

44

Total Quantity

802K

Total Sales

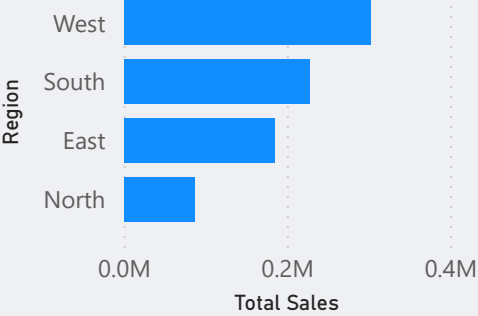
18%

Profit Margin %

Total Sales by Category



Total Sales by Region



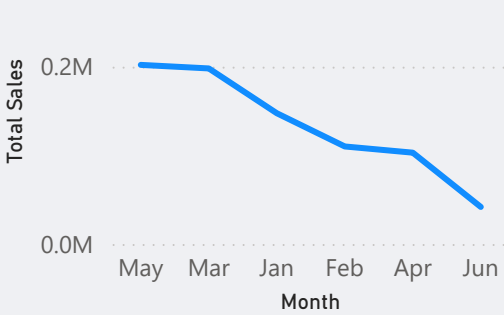
Month

- ☐ Apr
- ☐ Feb
- ☐ Jan
- ☐ Jun
- ☐ Mar
- ☐ May

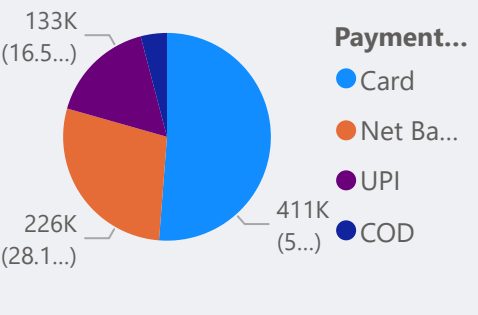
Region

- ☐ East
- ☐ North
- ☐ South
- ☐ West

Total Sales by Month



Total Sales by Payment\_Mode



Category

- ☐ Clothing
- ☐ Electronics
- ☐ Furniture