

# Summary

Archive\_Date

31-01-2018

31-03-2021

Case\_Type

All

Specialty\_Name

All

709K

Latest Month Wait Li...

640K

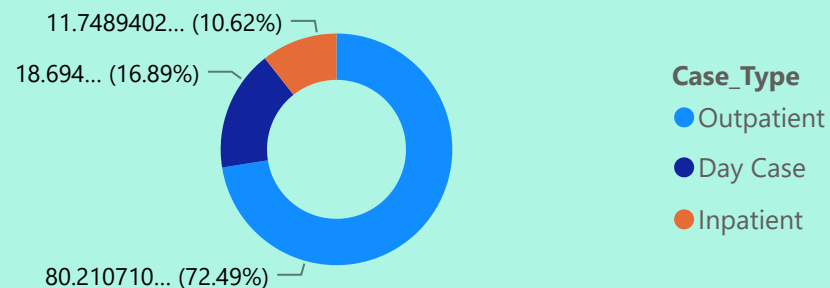
PY Latest Month Wait ...

Calc Method

Average

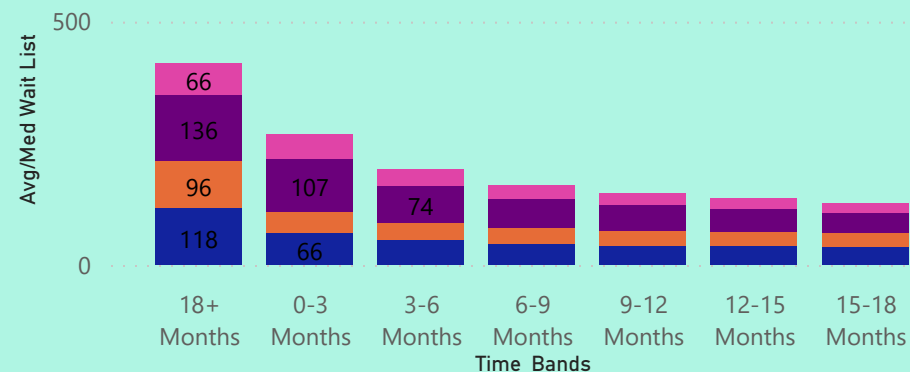
Median

## Avg/Med Wait List by Case\_Type



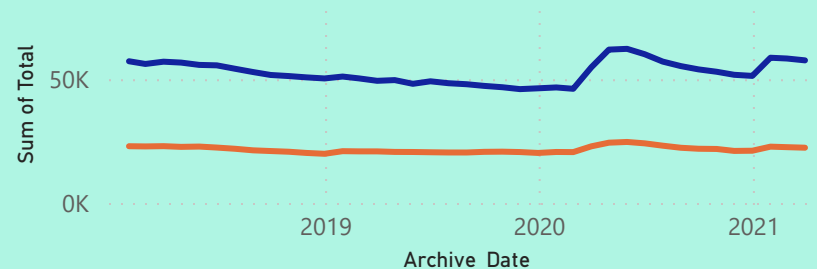
## Avg/Med Wait List by Time\_Bands and Age\_Profile

Age\_Profile ● 0-15 ● 0-15 ● 16-64 ● 65+



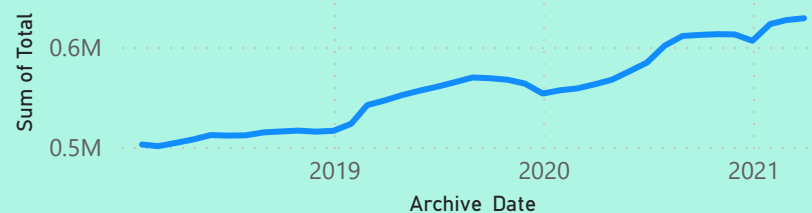
## Sum of Total by Archive\_Date and Case\_Type

Case\_Type ● Day Case ● Inpatient



## Sum of Total by Archive\_Date and Case\_Type

Case\_Type ● Outpatient



Otolaryngology (ENT)

159.44

Avg/Med Wait List

Paed Orthopaedic

264.45

Avg/Med Wait List

Paediatric Dermatology

233.15

Avg/Med Wait List

Paediatric ENT

272.15

Avg/Med Wait List

Paediatric Surgery

163.21

Avg/Med Wait List



# Detailed View



Archive\_Date

31-01-2018

31-03-2021

Case\_Type

All

Specialty\_Name

All

Time\_Bands

All

Archive_Date	Day Case	Inpatient	Outpatient	Total
<div>31 January 2018</div>	57267	22937	502482	582686
<div></div>			502482	502482
<div>0-15</div>			82148	82148
0-3 Months			22613	22613
12-15 Months			6225	6225
15-18 Months			5224	5224
18+ Months			13869	13869
3-6 Months			13959	13959
6-9 Months			11275	11275
9-12 Months			8983	8983
<div>16-64</div>			309766	309766
0-3 Months			91877	91877
12-15 Months			22436	22436
15-18 Months			18875	18875
18+ Months			44280	44280
3-6 Months			56096	56096
6-9 Months			42899	42899
9-12 Months			33303	33303
Total	2059882	845348	21735739	24640969

# 25M

Sum of Total

## Sum of Total by Speciality

