

Video Games Sales Analytics

Year
1980 to 2016

Total # of Games

16,598

Total Global Sales

\$ 8,920 Million

Revenue
Regionwise

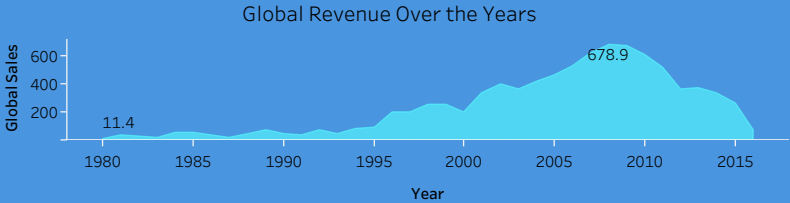
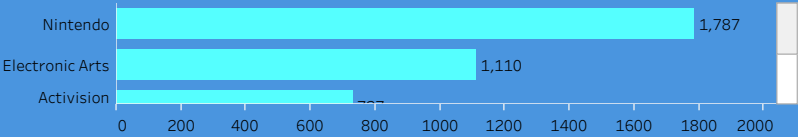
Global Sales	8,920
NA Sales	4,393
EU Sales	2,434

Top 5 Games

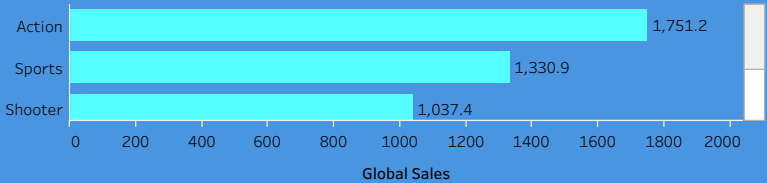
Wii Sports	82.74
Grand Theft Auto V	55.92
Super Mario Bros.	45.31



Top 5 Global Publishers



Top 5 Globally Performing Genre



Globally Generated Revenue Platformwise

PS2 1,255.6	X360 980.0	Wii 926.7	PS 730.7	PSP	PS4
	PS3 957.8	DS 822.5	GBA	PC	