

Blinkit

India's Last Minute App.

FILTER PANEL

Outlet Location... ▾

All ▾

Outlet Size ▾

All ▾

Item Type ▾

All ▾

REFRESH

\$1.20M

TOTAL SALES



\$141

AVG SALES



8523

NUMBER OF ITEMS



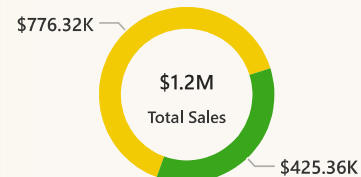
4

AVG RATING



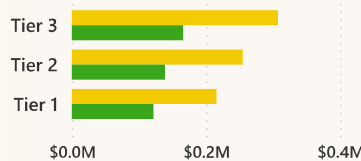
FAT CONTENT

Low Fat Regular



FAT BY OUTLET

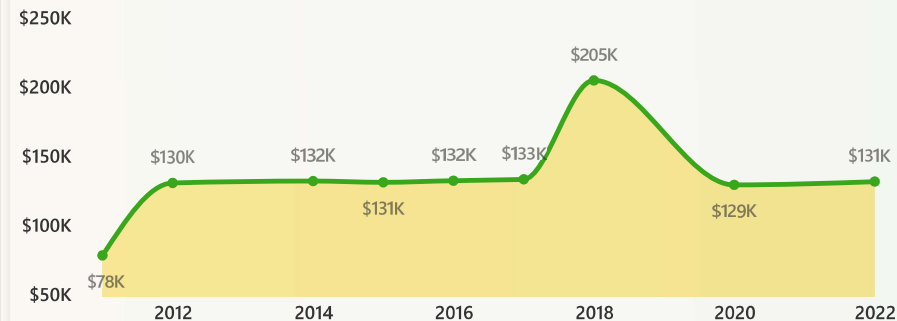
Low Fat Regular



ITEM FILE

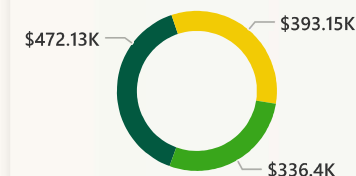
Fruits a...	\$0.18M
Snack F...	\$0.18M
Househ...	\$0.14M
Frozen ...	\$0.12M
Dairy	\$0.10M
Canned	\$0.09M
Baking ...	\$0.08M
Health ...	\$0.07M
Meat	\$0.06M
Soft Dri...	\$0.06M
Breads	\$0.04M
Hard D...	\$0.03M
Others	\$0.02M
Starchy...	\$0.02M
Breakfast	\$0.02M
Seafood	\$0.01M

OUTLET ESTABLISHMENT

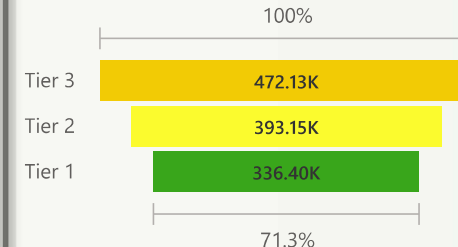


OUTLET SIZE

Tier 3 Tier 2 Tier 1



OUTLET LOCATION



OUTLET TYPE

Outlet Type	Total Sales	Number of Items	Avg Sales	Avg Rating	Item Visibility
Supermarket Type1	\$788K	5577	\$141	4	₹ 338.6517
Grocery Store	\$152K	1083	\$140	4	₹ 113.5667
Supermarket Type2	\$131K	928	\$142	4	₹ 56.6227
Supermarket Type3	\$131K	935	\$140	4	₹ 54.8035