

# ROAD ACCIDENT ANALYSIS-2021

Area Type

Urban\_or\_Rural\_Area

Urban

Weather Conditions

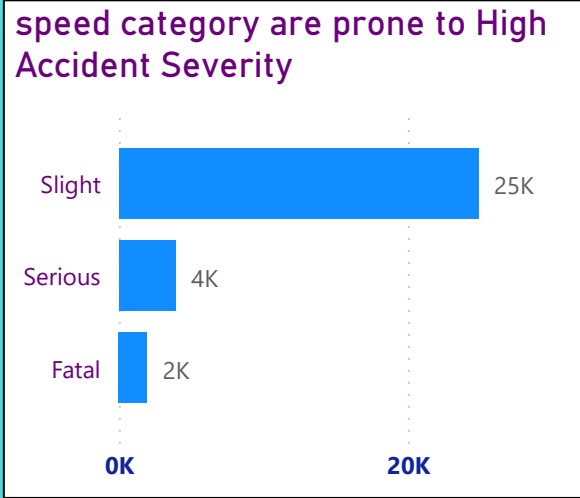
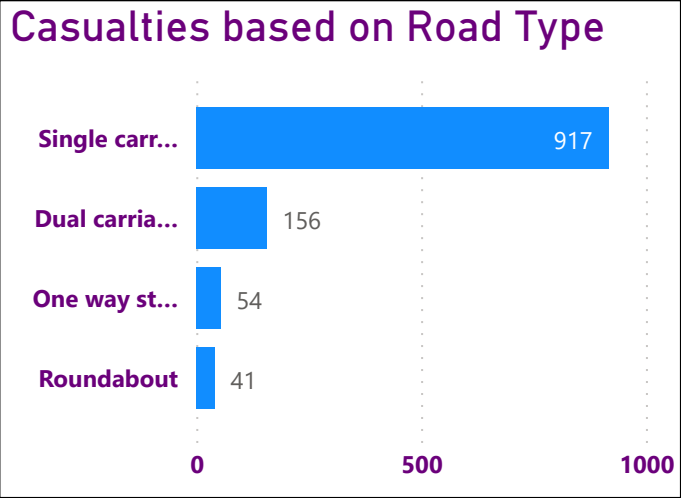
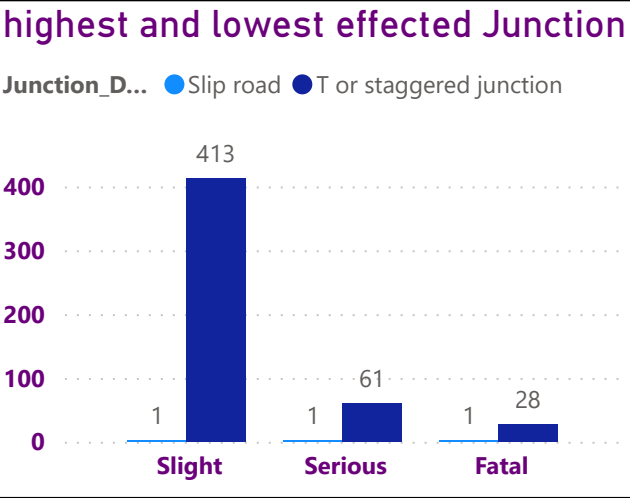
☐ Fine + high winds

☐ Fine no high winds

☐ Fog or mist

Total no of Casualties

1168

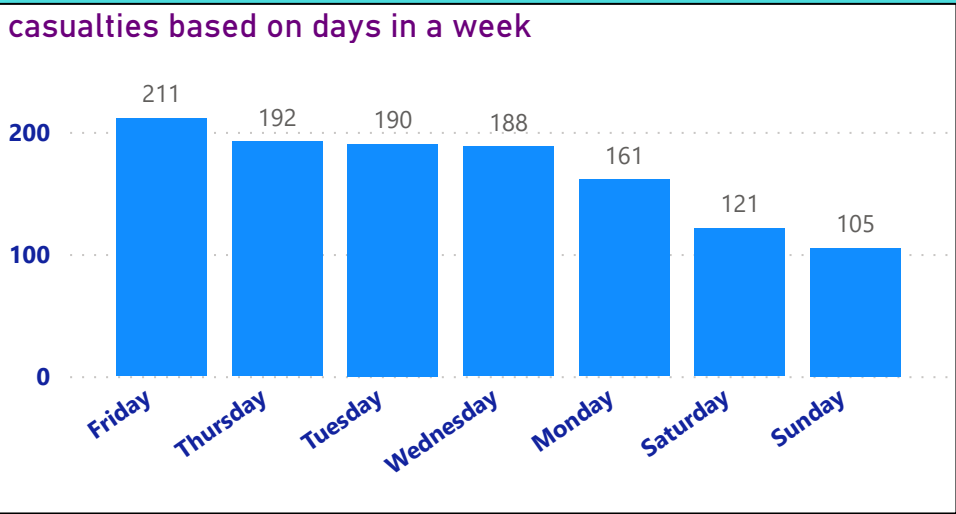
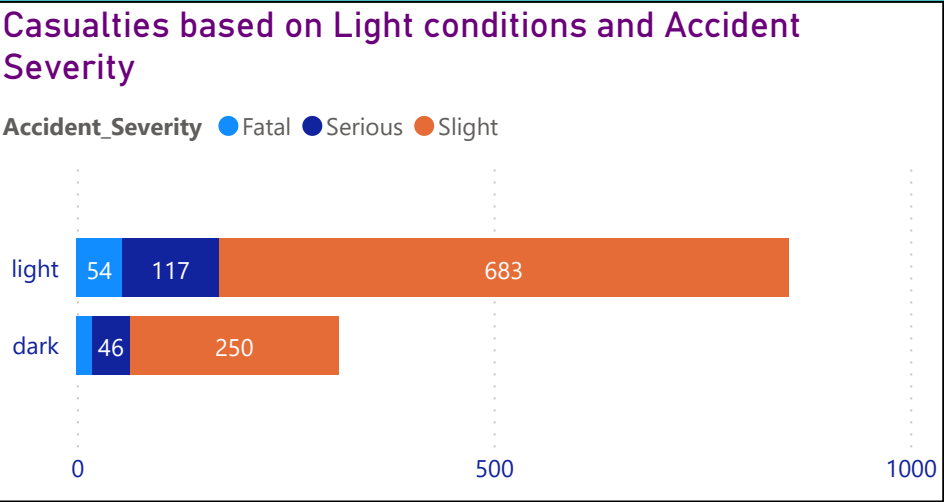


Casualties in 2021

1168

Serious Casualties

163



Slight Casualties

933

At 211, Friday had the highest casualties in a year and was 100.95% higher than Sunday, which had the lowest casualties in a year at 105.

Vehicle was prone to Maximum high severity maximum low severity of accident

CAR
981
BIKE
116
BUS
60
Other vehicle
7
Agricultural vehicle
4

casualties were there in the Severity levels of Accident based on Road Safety		
Road_Surface_Conditions	Accident_Severity	casualties in a year
Dry	Fatal	55
Dry	Serious	120
Dry	Slight	754
Frost or ice	Serious	1
Frost or ice	Slight	11
Snow	Serious	6
Snow	Slight	6
Wet or damp	Fatal	17
Wet or damp	Serious	36
Wet or damp	Slight	162
Total		1168

