

HR ANALYTICS DASHBOARD

Human Resources

Research &
Development

Sales

Count of Employee

1413

Attrition

229

Attrition Rate

16%

Avg Age

37

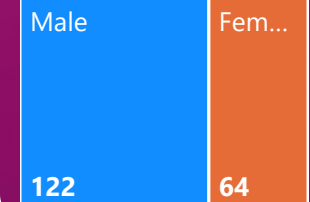
Avg Salary

6.5K

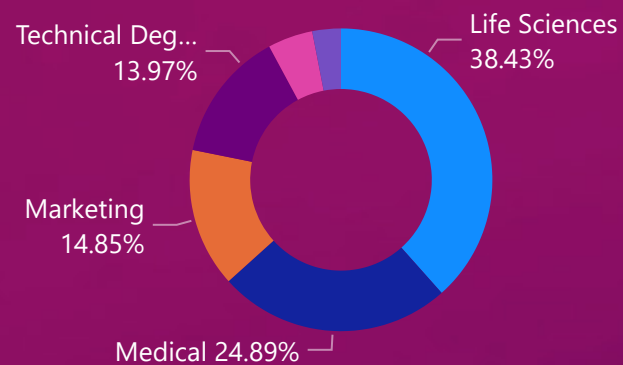
Avg Years

7.0

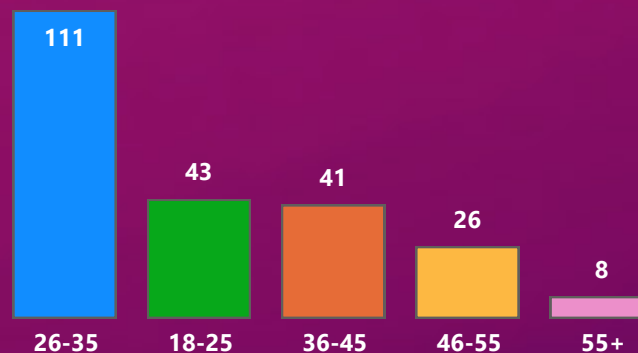
Attrition by Age



Attrition by EducationField




Attrition by Age

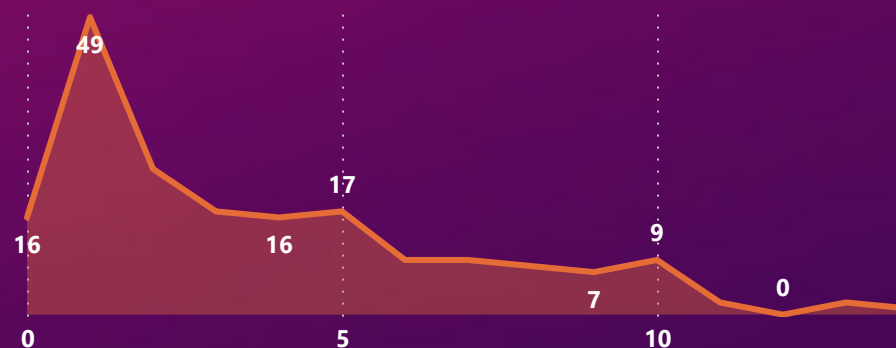


JobRole	1	2	3	4	Total
Healthcare Representative	2	2	1	4	9
Human Resources	5	2	3	2	12
Laboratory Technician	18	8	21	13	60
Manager	1	2	1	1	5
Manufacturing Director	2	2	3	2	9
Research Director	0	1	1	0	2
Research Scientist	11	10	14	9	44
Sales Executive	16	9	18	12	55
Sales Representative	7	10	9	7	33
Total	62	46	71	50	229

Attrition by Salary Slab



Attrition by YearsAtCompany



Attrition by JobRole

