



AMAZON SALES ANALYSIS

2010

2011

2012

2013

2014

2015

2016

2017

19.1K

Unit Cost

100

Count of Units Sold

44.2M

Total Profit

137.3M

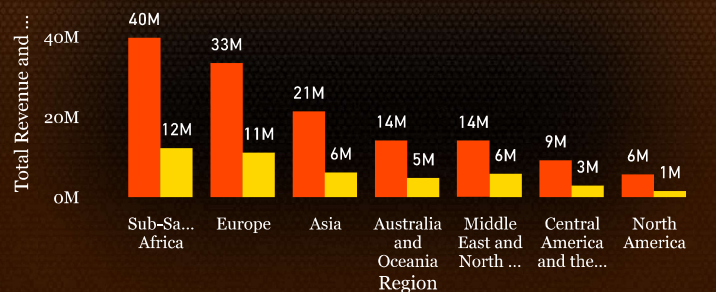
Total Revenue

Region

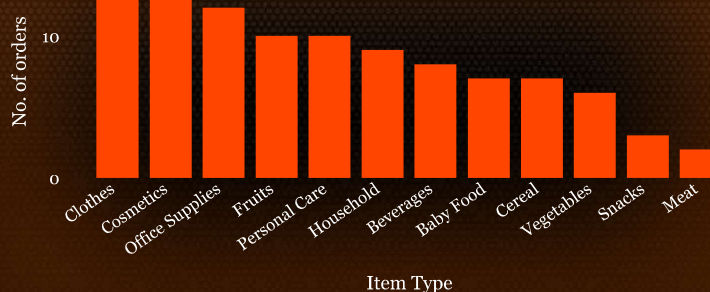
All

Region wise profit and revenue

● Total Revenue ● Total Profit

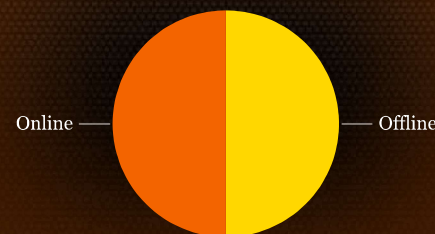


Number of Orders by Item Type

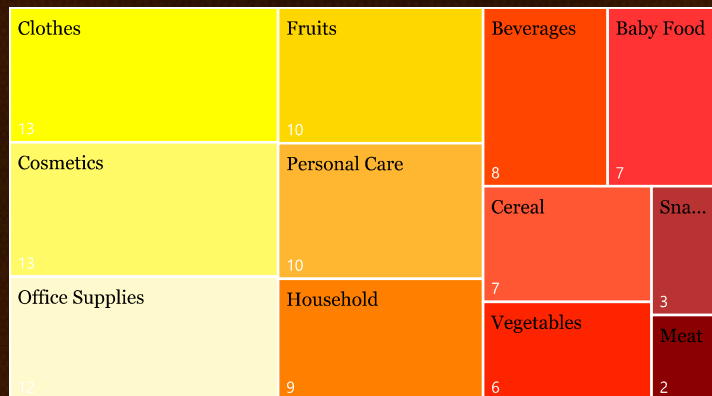


Sales Channel Distribution

Sales Channel ● Offline ● Online



Item Type Distribution



Order Priority Breakdown

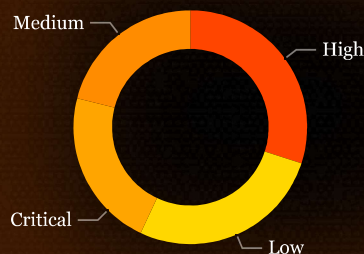
Order Priority

● High

● Low

● Critical

● Medium



Revenue Trend Over Time

Sum of Total Revenue

