

# OVERALL SALES & ORDER PERFORMANCE

SALES OVERVIEW

TREND ANALYSIS

PRODUCT & ORDER INSIGHTS

ROOT CAUSE & DRILLDOWN

INTERACTIVE Q&A

## TOTAL SALES REVENUE

304.28K ✓

Goal: 304.28K (+0%)

## UNITS SOLD

81K

## RETURN RATE

0.00

## TOTAL ORDERS

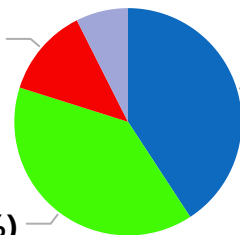
91K

## SALES REVENUE BY SHIP WAREHOUSE

227.67K (12.7%)

731.24K (40.78%)

701.06K (39.1%)



Ship Warehouse

● RAND

● ALGO

● NEUR

● AACU

91274

Sum of Ordered Units

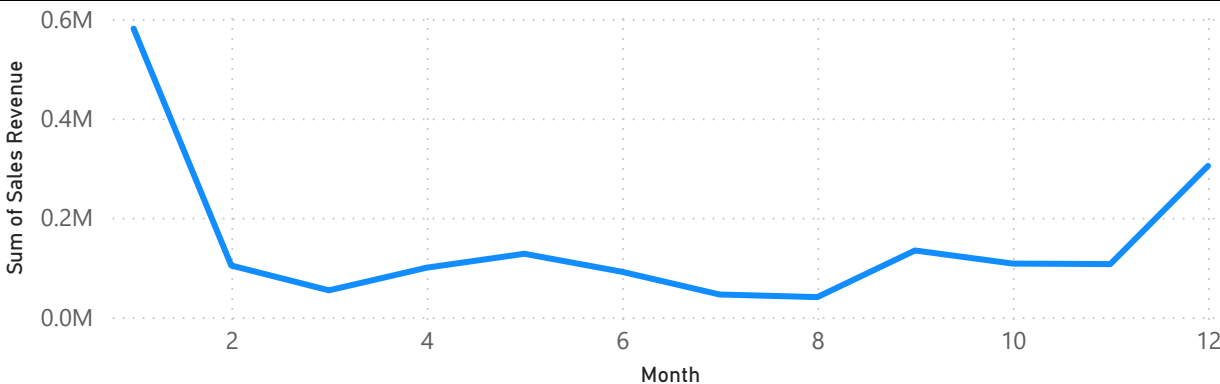
1,793,160.30

Sum of Sales Revenue

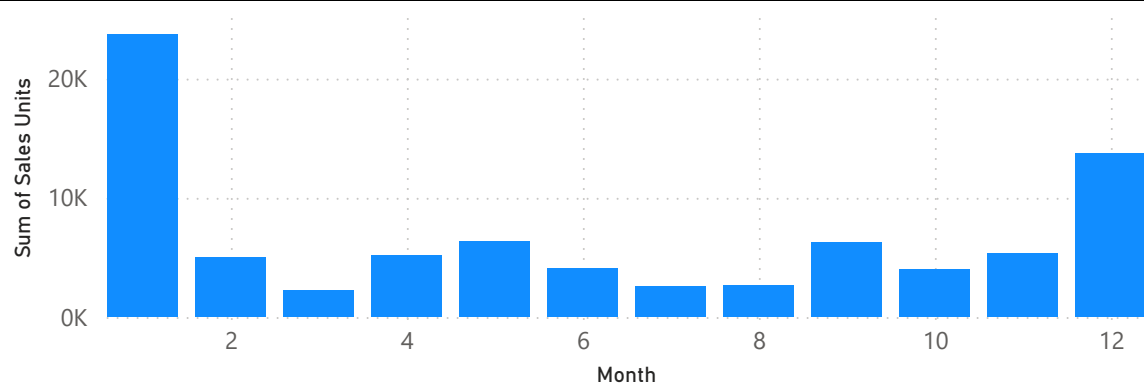
1445

Count of Order ID

## SALES REVENUE BY MONTH



## SALES UNITS BY MONTH



# MONTHLY AND YEARLY SALES TRENDS

SALES OVERVIEW

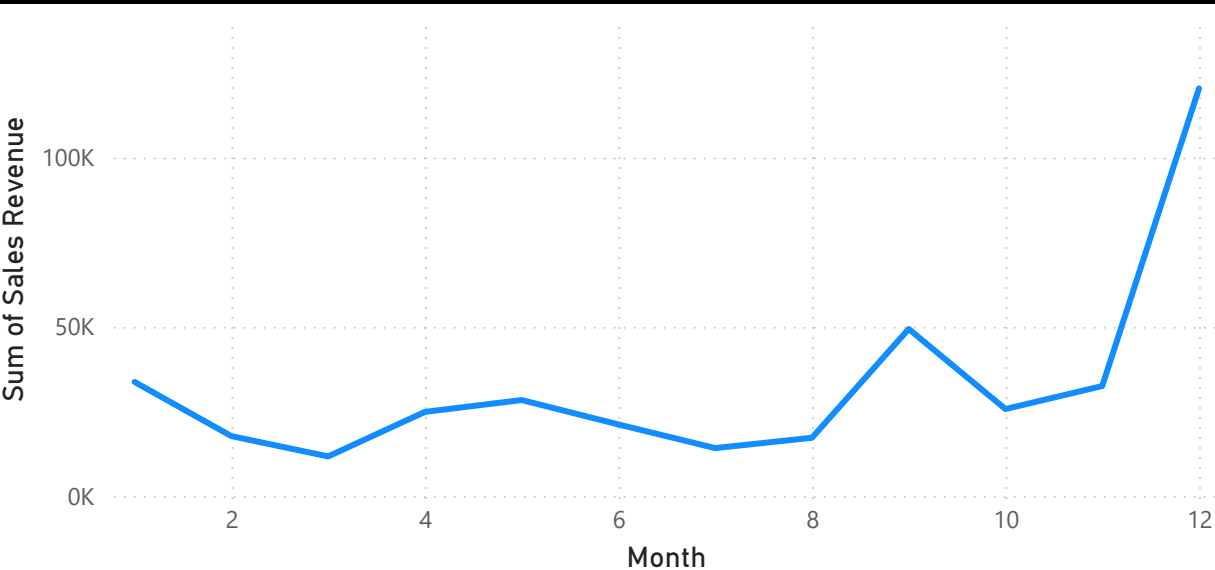
TREND ANALYSIS

PRODUCT & ORDER INSIGHTS

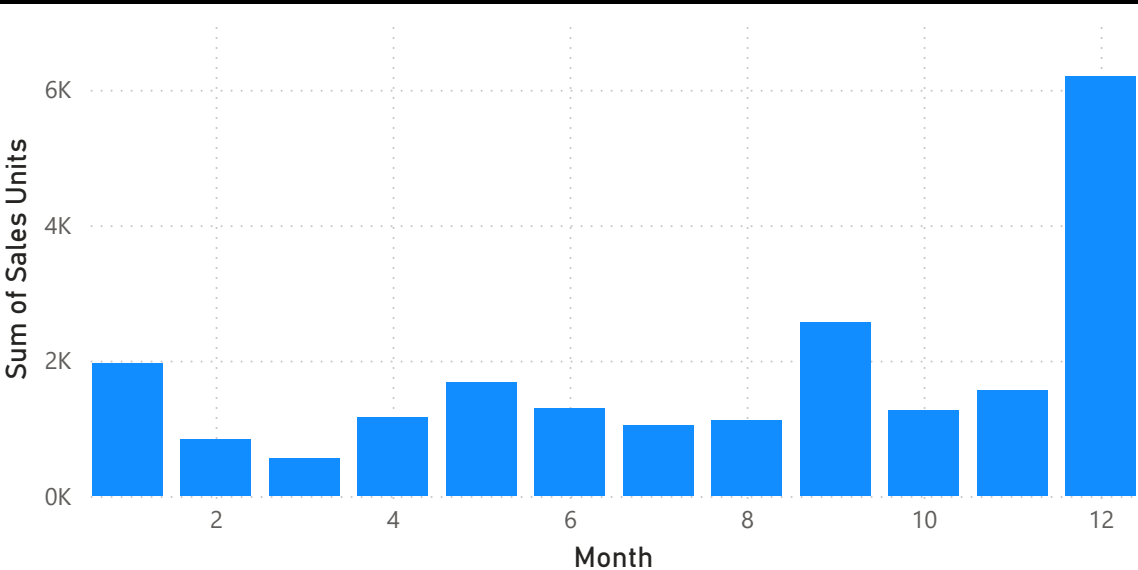
ROOT CAUSE & DRILLDOWN

INTERACTIVE Q&A

## SALES REVENUE BY MONTH



## UNITS SOLD BY MONTH



## YEAR

2023

2025

2024

Apply all slicers

Clear all slicers

## ORDER TYPE

☒ Regular

## SHIP\_WAREHOUSE

☐ AACU

☒ ALGO

☐ NEUR

☐ RAND

# TOP PRODUCTS & ORDER BREAKDOWN

SALES OVERVIEW

TREND ANALYSIS

PRODUCT & ORDER INSIGHTS

ROOT CAUSE & DRILLDOWN

INTERACTIVE Q&A

## TOP 3 ITEM ID'S BY SALES REVENUE

Item ID	Sum of Sales Revenue
SAR92120275	48,367.70
SAR92143350	61,301.35
SAR92144176	44,666.35
Total	154,335.40

## TOTAL RETURNS BASED ON WAREHOUSE

Ship Warehouse	Sum of Qty Returned
AACU	0
ALGO	0
NEUR	0
RAND	0
Total	0

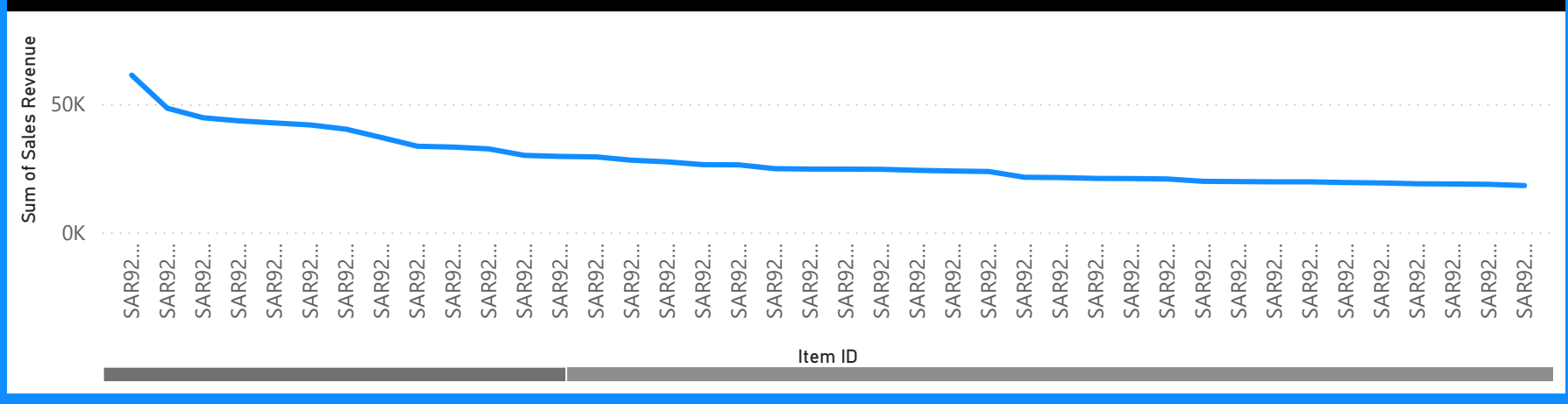
DISTINCT  
ORDER COUNT

1445

## MONTHLY SALES BY ORDER TYPE & ITEM ID

Item ID	Order Type	Month
SAR92100437	Regular	1
SAR92100437	Regular	2
SAR92100437	Regular	4
SAR92100437	Regular	6
SAR92100437	Regular	7
SAR92100437	Regular	8
SAR92100437	Regular	10
SAR92100437	Regular	11
SAR92100437	Regular	12
SAR92100538	Regular	1
SAR92100538	Regular	2
SAR92100538	Regular	3
SAR92100538	Regular	4
SAR92100538	Regular	5
SAR92100538	Regular	6
SAR92100538	Regular	7

## SALES REVENUE BY ITEM ID



# DRIVERS OF SALES & RETURNS

SALES OVERVIEW

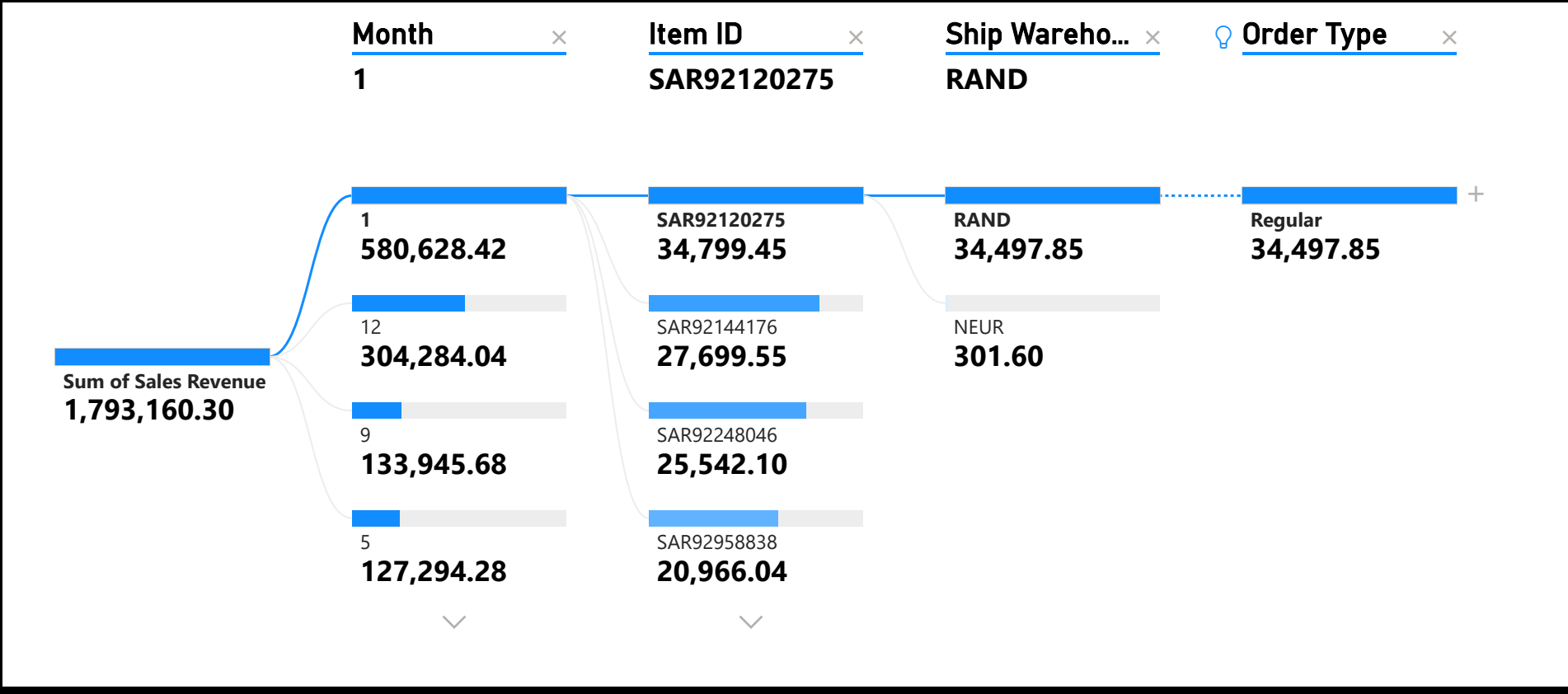
TREND ANALYSIS

PRODUCT & ORDER INSIGHTS

ROOT CAUSE & DRILLDOWN

INTERACTIVE Q&A

## ROOT CAUSE ANALYSIS USING DECOMPOSITION TREE



# ASK YOUR DATA - Q&A VISUALS


SALES OVERVIEW

TREND ANALYSIS

PRODUCT & ORDER INSIGHTS

ROOT CAUSE & DRILLDOWN

INTERACTIVE Q&A

 Help Q&A understand people better by adding synonyms.

[Add synonyms now](#)



total sales revenue by ship warehouse

