

HR ANALYTICS DASHBOARD

Human Resources

Research & Development

Sales

Number of
Employee
1413

Attrition
229

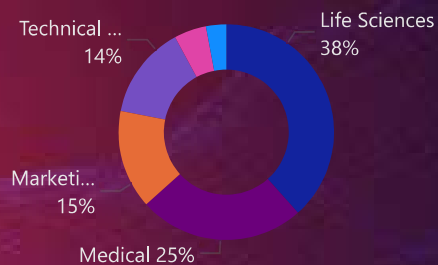
Attrition-Rate
16.2%

Avg_Age
37

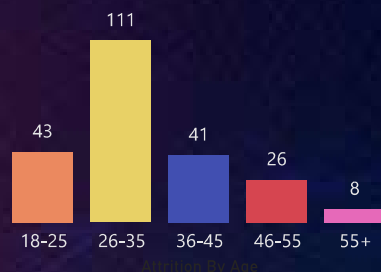
Avg_Salary
6.5K

Avg_Years
7.0

Attrition of EducationField



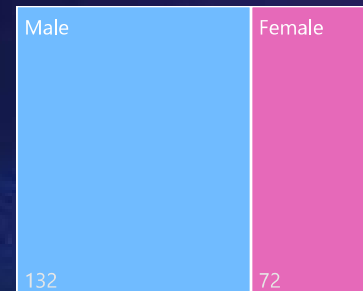
Attrition By Age




JobRole

	1	2	3	4	Total
Healthcare Representative	2	2	1	4	9
Human Resources	5	2	3	2	12
Laboratory Technician	18	8	21	13	60
Manager	1	2	1	1	5
Manufacturing Director	2	2	3	2	9
Research Director	0	1	1	0	2
Research Scientist	11	10	14	9	44
Sales Executive	16	9	18	12	55
Sales Representative	7	10	9	7	33
Total	62	46	71	50	229

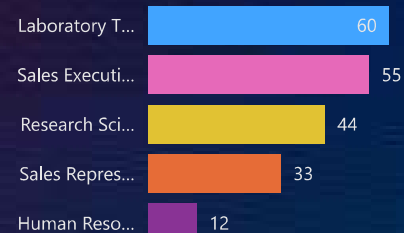
Attrition By Gender



Attrition By Salary slab



Attrition By Job Role



Attrition By YearsAtCompany

