

Credit Card Customer Report

Average of Client_Num by Qtr

Q4

Q3

Q2

Q1

Week_Start_Date

All

Revenue

55M

Total Transact Amt

45M

Total Interest

7.84M

CSS

3.19

Client_Num by Card_Cat

Silver

Blue

Gold

Platinum

Count of Client_Num by Gender

F

M

Client_Num by Use Chip

Swipe

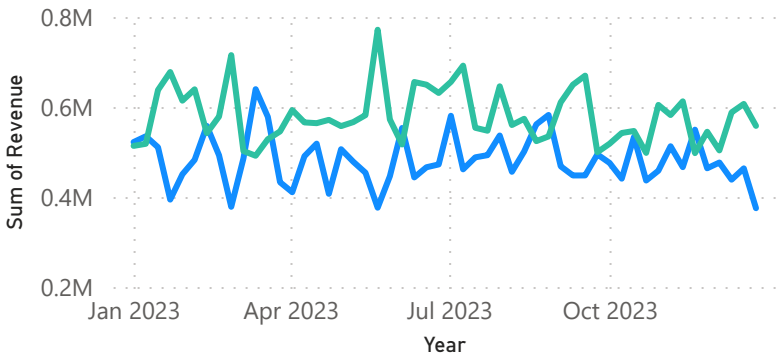
Online

Chip

Card_Category	Sum of Total_Trans_Amt	Sum of Interest_Earned	Sum of Revenue
Blue	36957875	64,95,887.74	46139398
Gold	2024078	3,73,784.16	2454072
Platinum	953314	1,61,629.05	1135608
Silver	4586746	8,12,081.28	5586332
Total	44522013	78,43,382.23	55315410

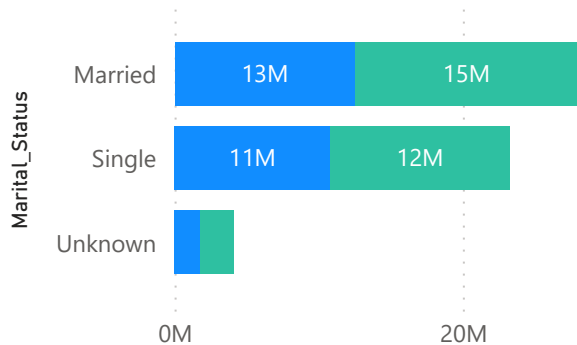
Sum of Revenue by Year, Month, Day and Gender

Gender ● F ● M



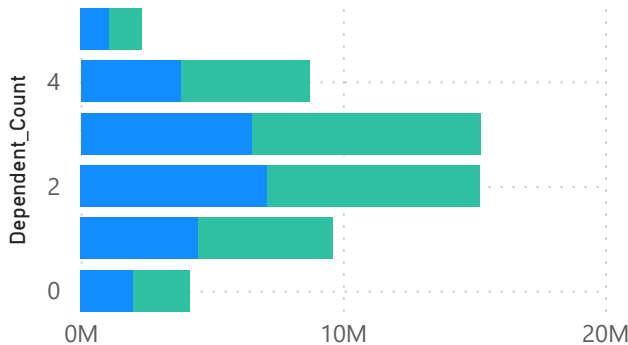
Revenue by Marital Status

Gender ● F ● M



Revenue by Dependent

Gender ● F ● M



Revenue by Education_Level

Gender ● F ● M

