

FILTER PANEL

Outlet Location Type
All

Outlet Size
All

Item Type
All

\$1.20M
TOTAL SALES



\$141
AVG SALES



8523
NO OF SALES

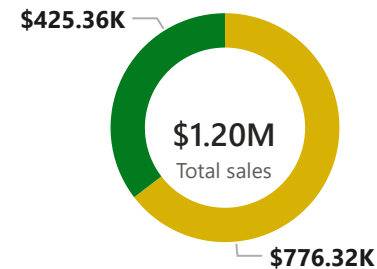


3.9
AVG RATING



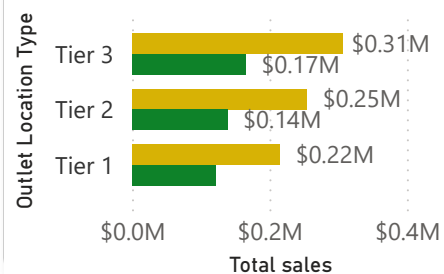
Fat Content

Fat Co... ● Low Fat ● Regular

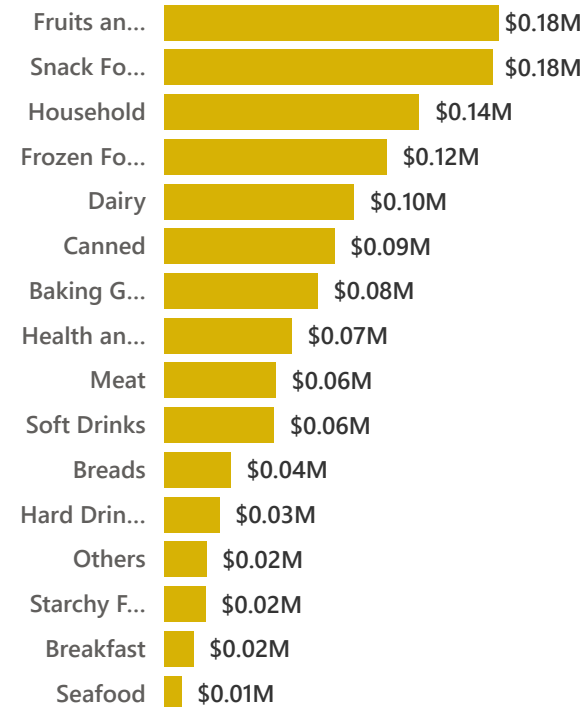


Fat by Outlet

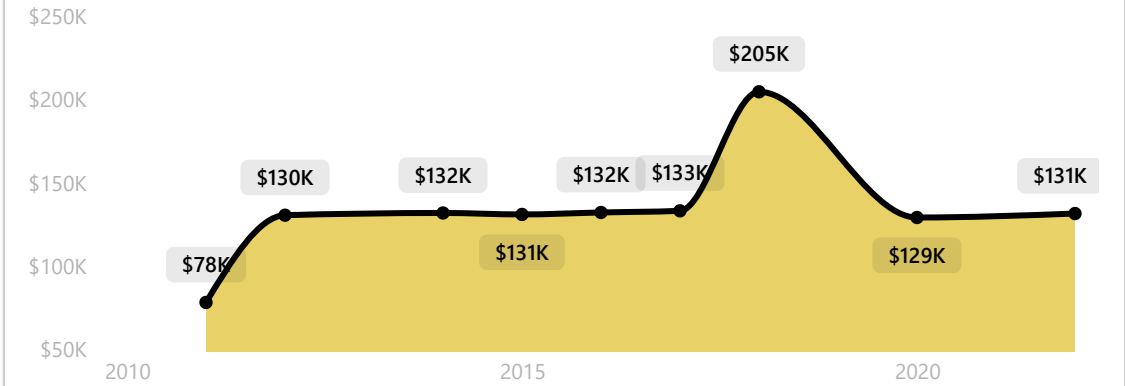
Item ... ● Low Fat ● Regular



ITEM TYPE

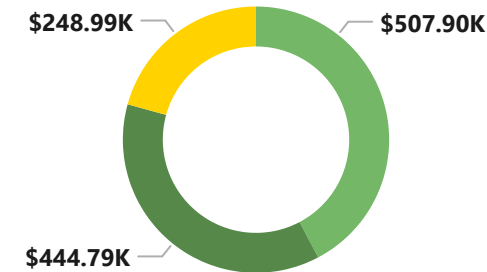


Outlet Establishment

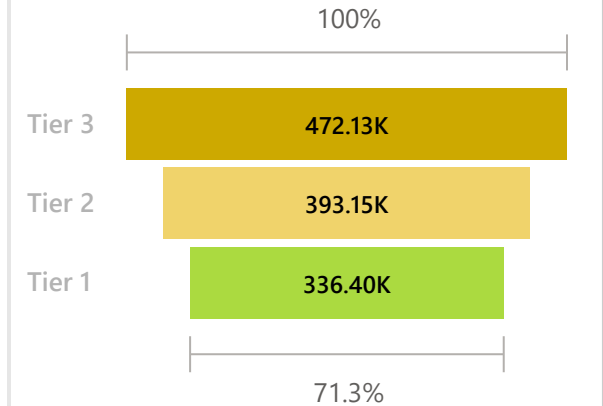


Outlet Size

Fat Cont... ● Medium ● Small ● High



Outlet Location



Outlet Type

Outlet Type	Total sales	No of items	Avg Sales	Avg rating	Item Visibility
Grocery Store	\$151.94K	1083	\$140	4	0.10
Supermarket Type1	\$787.55K	5577	\$141	4	0.06
Supermarket Type2	\$131.48K	928	\$142	4	0.06
Supermarket Type3	\$130.71K	935	\$140	4	0.06