

RAOD ACCIDENT'S ANALYSIS

Road Surface

All

weather_conditions

All

Total CY casualties

195.7K

-11.9%

Total CY accidents

144.4K

-11.7%

CY Fatal casualties

2.9K

-33.3%

CY Fatal casualties

27.0K

-16.2%

CY Fatal casualties

165.8K

-10.6%



Agricultural

399



Bike

15610



Bus

6573



Car

155804



Others

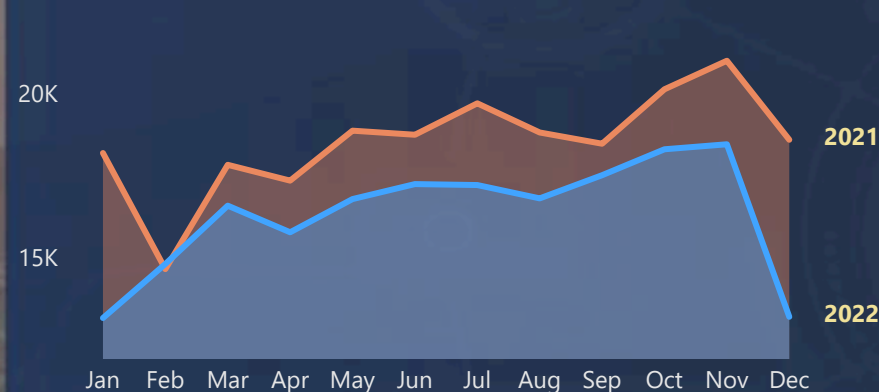
1446



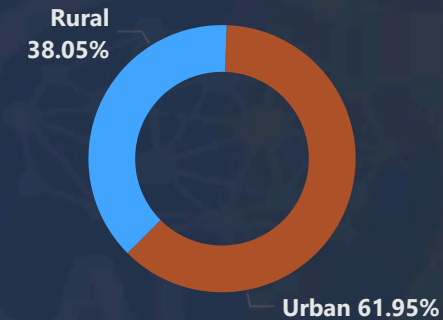
Van

15905

CY casualties vs PY casualties Monthly trends



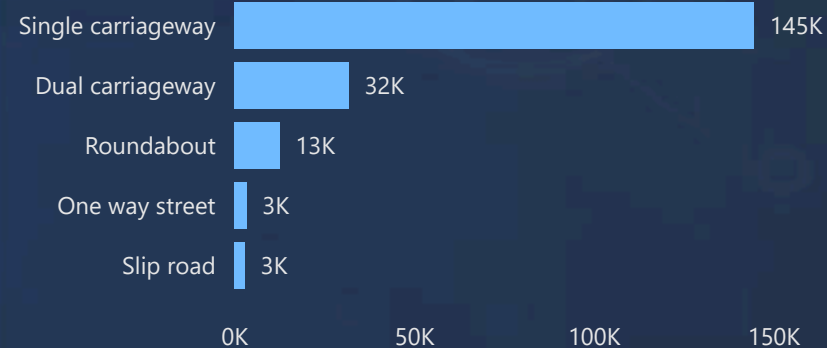
CY casualties by urban/Rural



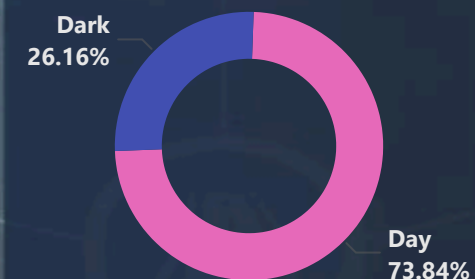
Total accident by severity



CY casualties by road_type



CY casualties by Light conditions



Total accidents by day_of_week

