

Employee Performance & Workforce Trends

Total Performance Score

149,404

Total Employee

50,041

Avg Sick Days

7

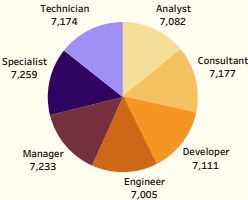
Avg Overtime Hours

14.52

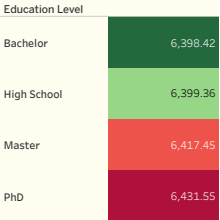
Performance Score Trend Over Time



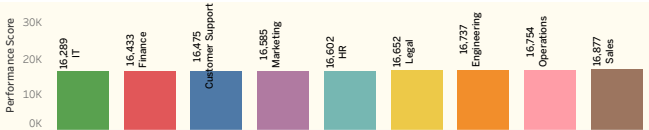
Employee Distribution by Job Title



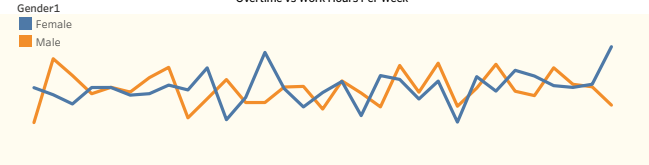
Average Monthly Salary by Education Level



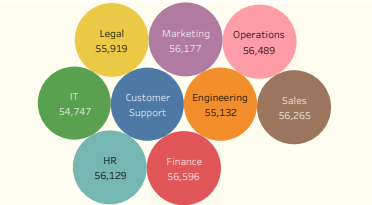
Performance Score by Department



Overtime vs Work Hours Per Week



Department wise Team Size



Promotions vs Years at Company

