

Credit Card Customer Report

Q4

Q3

Q2

Q1

Week_Start_Date

All

Total Revenue

55M

Total Interest

7.8M

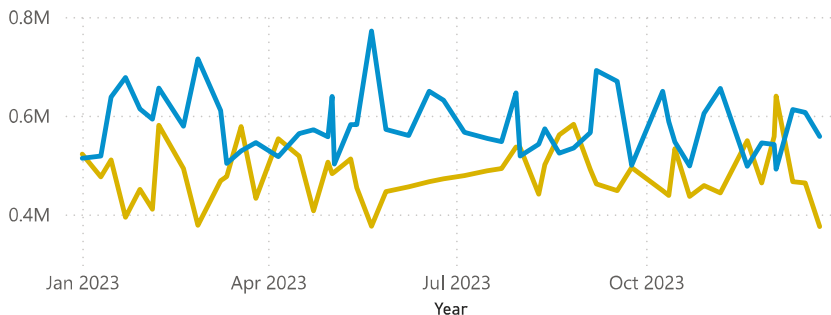
Total Income

576M

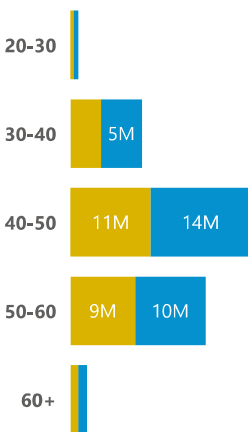
CSS

3.19

Revenue vs Gender



Age Group



M

30M

F

25M

Silver

Blue

Gold

Platinum

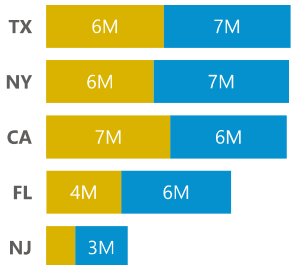
Mid

Low

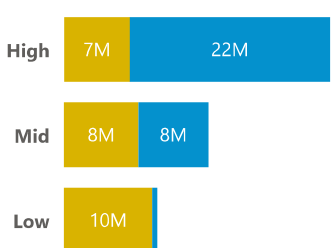
High

Customer_Job	Sum of Revenue	Sum of Total_Trans_Amt	Sum of Income
Blue-collar	6,904,279	5,488,838	72262158
Businessman	17,387,832	14,285,412	186959919
Govt	8,111,701	6,507,875	88773989
Retirees	4,535,184	3,623,120	48675030
Selfemployeed	8,261,758	6,395,026	75313288
White-collar	10,114,656	8,221,742	103930055
Total	55,315,410	44,522,013	575914439

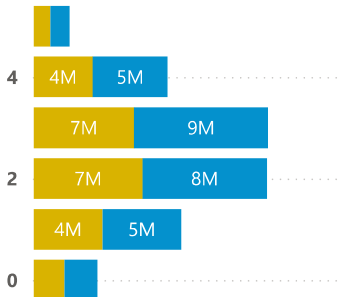
Top 5 States



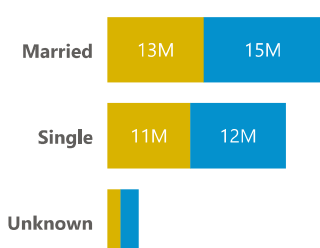
Salary Group



Dependent Count



Marital Status



Education level

