

Credit Card Transaction Report

Total_Revenue

56.52M

Total_inetrest_earned

8M

Total_Transaction

46M

Count_of_total_transaction

667K

card_category	Sum of Revenue	Sum of total_trans_amt	Sum of interest_earned	Sum of annual_fees
Platinum	11,35,608.05	953314	1,61,629.05	20665
Gold	25,33,682.16	2091362	3,84,755.16	57565
Silver	56,59,108.98	4647596	8,21,922.98	189590
Blue	4,71,88,611.62	37840749	66,14,172.62	2733690
Total	5,65,17,010.81	45533021	79,82,479.81	3001510

QTR

Q1

Q2

Q3

Q4

Income_group

Good_Income

Low_Class

>

Week_start_days

All

▼

Card_category

Blue


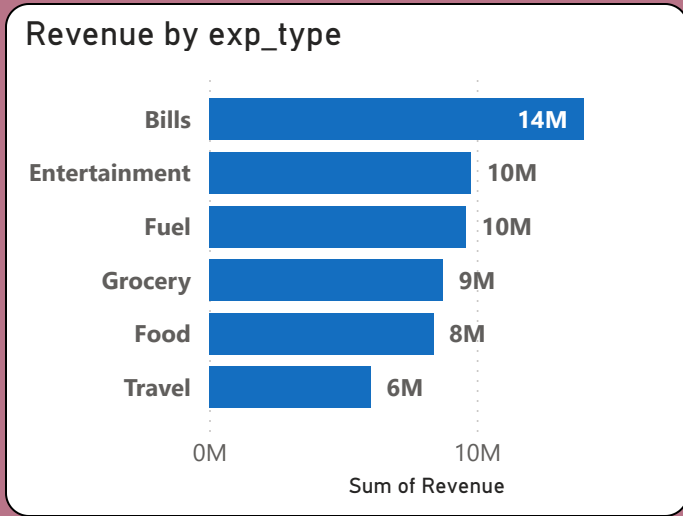
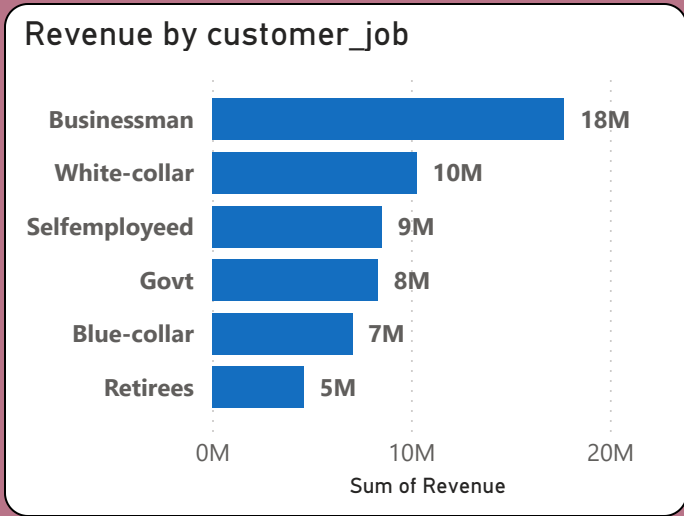
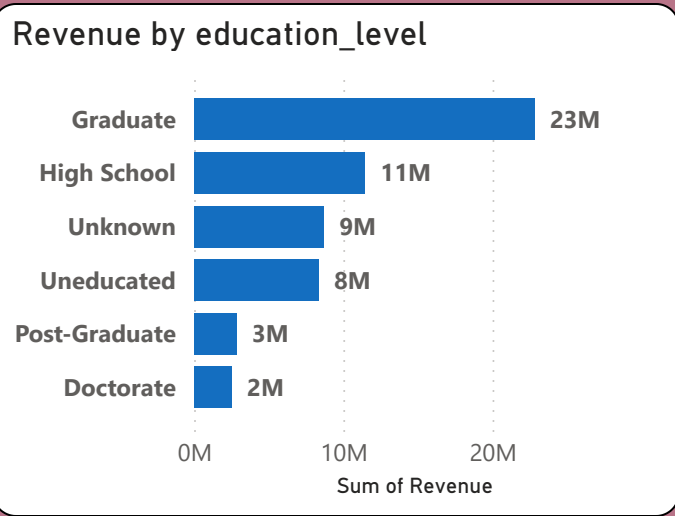
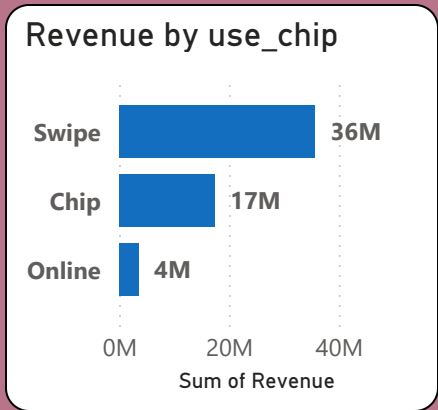
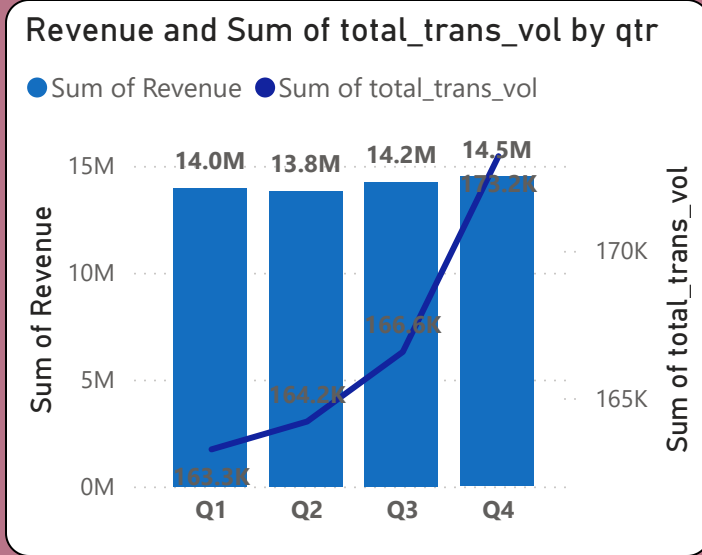
Gold

>

gender

F

M



Credit Card Customer Report

Total_Revenue

56.52M

Total_inetrest_earned

8M

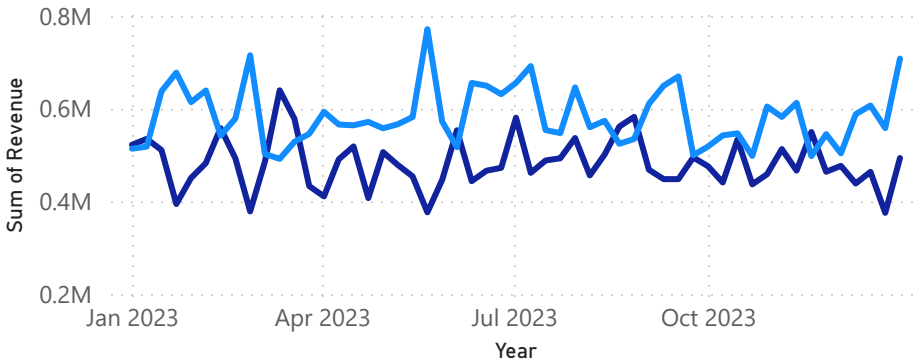
Income

588M

CSS

3.19

Revenue by Week



Week_start_days

All

QTR

Q1

Q2

Q3

Q4

Card_category

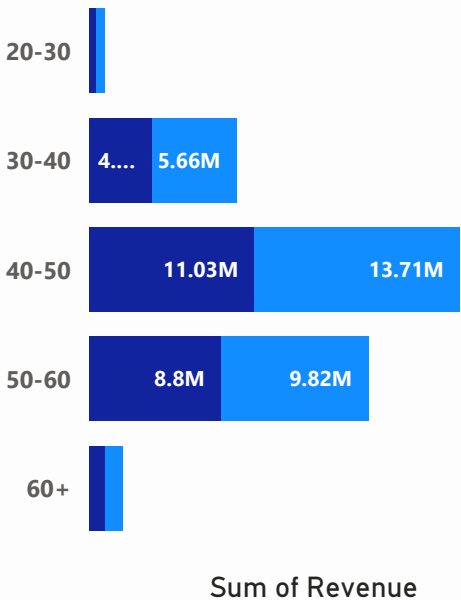
Blue

Gold

Use_Chip

All

Revenue by Age Group



M

31M

F

26M

Income_group

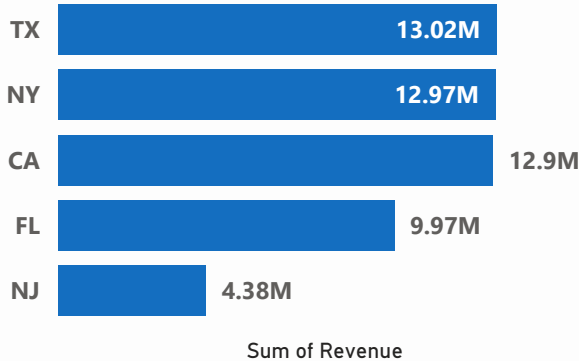
Good_Income

Low_Class

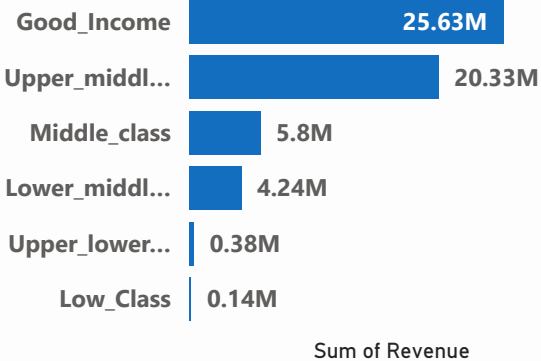
Lower_middle_class

customer_job	Sum of Revenue	Sum of income	qtr
Blue-collar	16,58,851.45	17152819	Q1
Businessman	43,42,777.50	46710017	Q1
Govt	19,46,248.52	21244175	Q1
Retirees	11,09,055.62	11906774	Q1
Total	5,65,17,010.81	587599783	

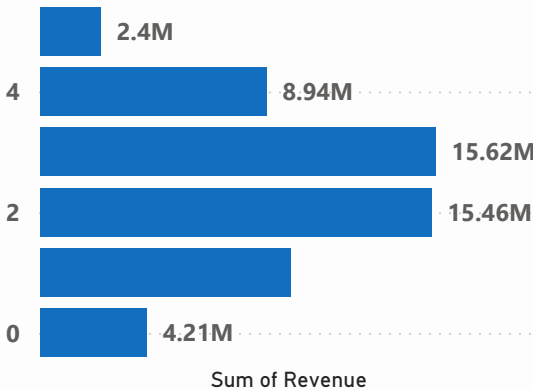
Top 5 State



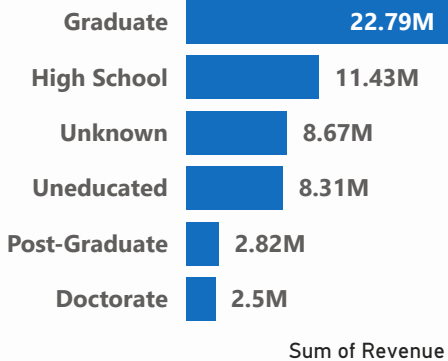
Revenue by Income Group



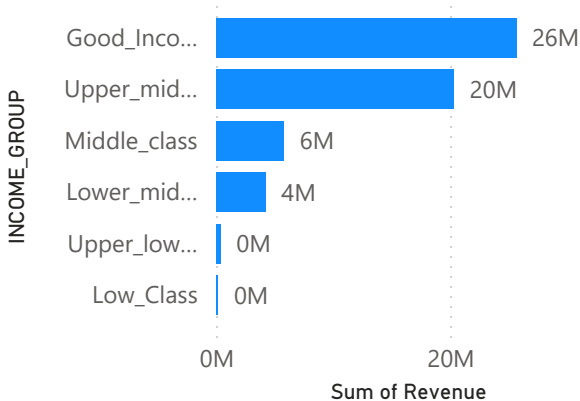
Revenue by Dependent_Count



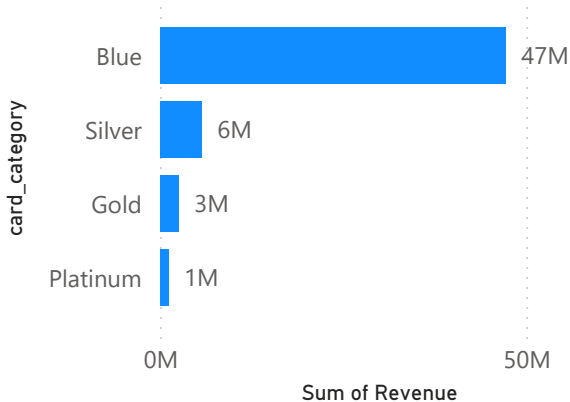
Revenue by Education_Level



Revenue by Income_Group



Sum of Revenue by card_category



Sum of income by Age_Group

