

Credit Card Transaction Report

Revenue

57M

Total Interest

8.0M

Amount

46M

Count

667K

Q4

Q3

Q2

Q1

Week_Start_Date

All

Swipe

Online

Chip

Low

Med

High

M

F

Card_Category	Sum of Revenue	Sum of Total_Trans_Amt	Sum of Interest_Earned
---------------	----------------	------------------------	------------------------

Blue	47188612	37840749	6614172.6
------	----------	----------	-----------

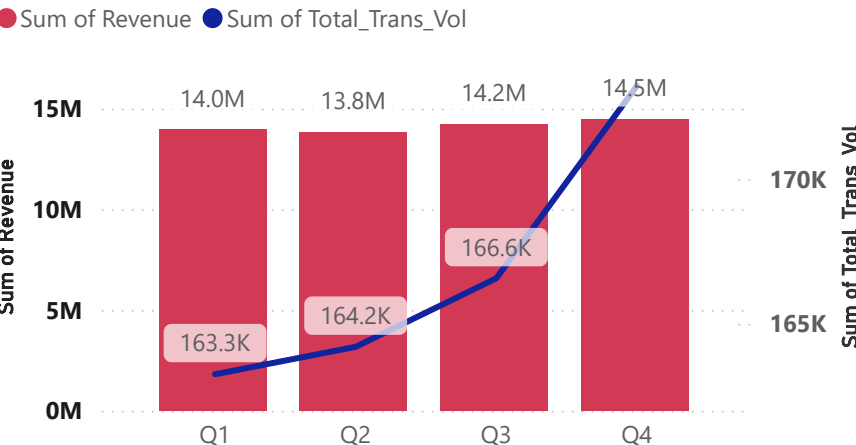
Gold	2533682	2091362	384755.2
------	---------	---------	----------

Platinum	1135608	953314	161629.1
----------	---------	--------	----------

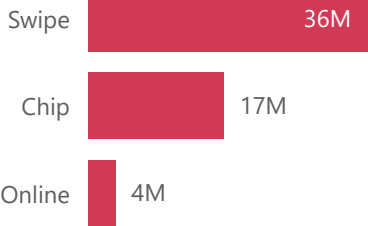
Silver	5659109	4647596	821923.0
--------	---------	---------	----------

Total	56517011	45533021	7982479.8
-------	----------	----------	-----------

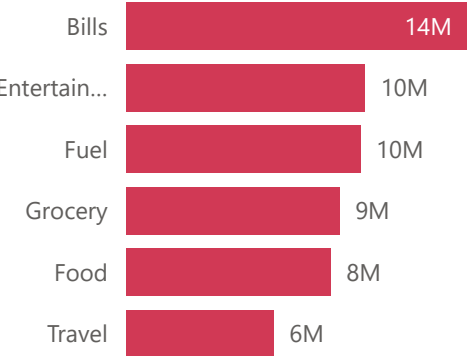
QTR Revenue and total trans count



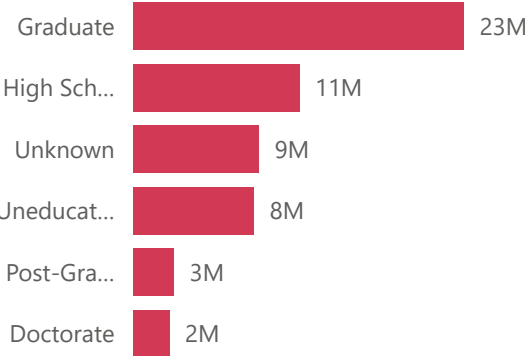
Revenue by Use Chip



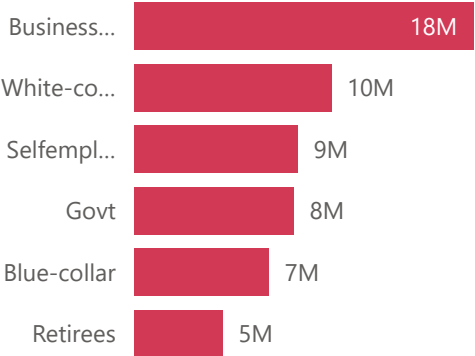
Revenue by Expenditure type



Revenue by Education-Level



Revenue by Customer job



Revenue by Card Category

