

Sales Comparision by Region

Download PDF

Primary Region

First Order Date

Total Sales

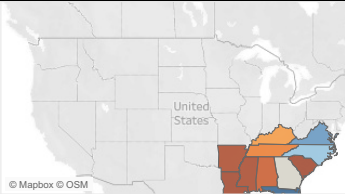
Avg. Sales per order

#####

Total Customer

Total Order

South



Secondary Region

First Order Date

Total Sales

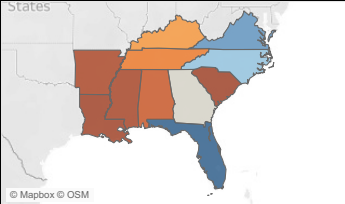
Avg. Sales per order

#####

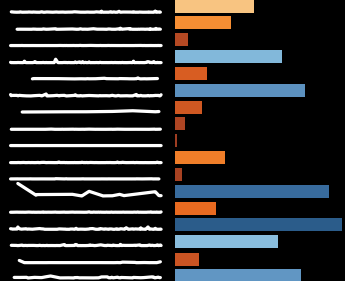
Total Customer

Total Order

South



Sub-Categ..	Sales	Min. Sales	Max. Sales
Machines	\$53,890.96	\$32.98	\$22,638.48
Binders	\$37,080.34	\$1.17	\$6,354.95
Phones	\$58,304.44	\$7.92	\$4,367.90
Tables	\$43,916.19	\$9.97	\$2,297.64
Supplies	\$8,318.93	\$2.94	\$4,164.05
Copiers	\$9,299.76	\$479.98	\$2,999.95
Chairs	\$45,176.45	\$33.94	\$2,803.92
Accessories	\$27,276.75	\$1.58	\$2,249.91
Appliances	\$19,525.33	\$5.20	\$2,104.55
Storage	\$35,768.06	\$4.46	\$1,801.63
Bookcases	\$10,899.36	\$61.96	\$1,628.82
Furnishings	\$17,305.68	\$2.78	\$1,196.86
Paper	\$14,150.98	\$3.42	\$629.10
Labels	\$2,353.18	\$2.61	\$491.53
Envelopes	\$3,345.56	\$2.90	\$311.15
Art	\$4,655.62	\$1.34	\$265.86
Fasteners	\$503.32	\$1.98	\$55.10



Sub-Categ..	Sales	Min. Sales	Max. Sales
Machines	\$53,890.96	\$32.98	\$22,638.48
Binders	\$37,080.34	\$1.17	\$6,354.95
Phones	\$58,304.44	\$7.92	\$4,367.90
Tables	\$43,916.19	\$9.97	\$2,297.64
Supplies	\$8,318.93	\$2.94	\$4,164.05
Copiers	\$9,299.76	\$479.98	\$2,999.95
Chairs	\$45,176.45	\$33.94	\$2,803.92
Accessories	\$27,276.75	\$1.58	\$2,249.91
Appliances	\$19,525.33	\$5.20	\$2,104.55
Storage	\$35,768.06	\$4.46	\$1,801.63
Bookcases	\$10,899.36	\$61.96	\$1,628.82
Furnishings	\$17,305.68	\$2.78	\$1,196.86
Paper	\$14,150.98	\$3.42	\$629.10
Labels	\$2,353.18	\$2.61	\$491.53
Envelopes	\$3,345.56	\$2.90	\$311.15
Art	\$4,655.62	\$1.34	\$265.86
Fasteners	\$503.32	\$1.98	\$55.10

