

Monthly Summary

Payor and Service Line

All Payor Breakdown

MediCare Breakown

Inpatient Performance Summary

All Payor MDC/Service Line...

All Payor MDC/Service Line...

Medicare MDC/Service Line...

Medicare MDC/Service Line...

DRG's-All Payor - Grouped...

DRG's-Medicare - Grouped...

Inpatient Monthly Performance Package

DRG's-All Payor - Individual...

DRG's-Medicare - Individual...

Medicare Summary

Medicare Outlier Analysis -...

Medicare Outlier Analysis - YTD

Provider Breakdown

Discharge Times

Discharge Order

Days Over Expected AP

Days Over Expected MCare

1-Day LOS Breakdown Medicare

1-Day LOS Breakdown All...

Inpatient Summary

Facility

All

Choose Period

01-01-2023

31-05-2023

Group

All

**Note: Inpatient SUMMARY Medicare includes
Mgd Medicare does not include OBS patients**

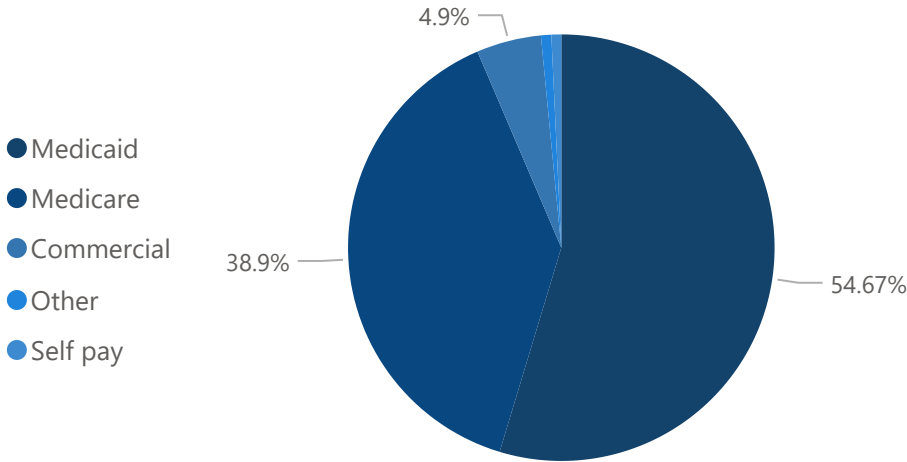
All Discharge Patients - ByPayor

Pyr_Class (groups)	Number of Records	Charge	LOS	GMLOS-LOS Diff	GMLOS	CMI	CMI_Adj_LOS
Medicaid	3289	\$69,918	4.34	0.37	4.70	0.96	4.53
Medicare	2340	\$89,982	5.07	0.51	5.58	1.73	2.94
Self pay	45	\$39,298	2.87	1.06	3.93	0.98	2.92
Other	47	\$77,687	4.47	0.42	4.89	1.67	2.68
Commercial	295	\$59,953	3.28	1.35	4.64	1.44	2.29
Total	6016	\$77,052	4.56	0.48	5.04	1.29	3.55

All Discharge Patients By Provider

Provider Name	Number of Records	Charge	LOS	GMLOS-LOS Diff
ABDOUSH,PHILIP	1	\$32,658	3.00	1.02
ADETOLA,ADEGBENGA	1	\$94,675	3.00	5.86
ALAMY,MOUSTAFA	2	\$2,32,896	12.00	-6.17
ALHAYYA,TAMEEM	1	\$82,457	6.00	-0.93
ALLEN,GWEN	28	\$58,175	3.00	-0.89
ALONSO,ALBERTO	7	\$1,50,060	10.43	-3.70
BAGGOT,PATRICK	22	\$40,317	2.41	0.06
BEI,ROBERT	1	\$2,61,568	7.00	8.50
BEVERLY,SHEREEN	1	\$47,514	1.00	1.65
BILKHU,GURTEJBIR	1	\$29,093	0.00	3.50
CASTILLO,ROMEO	0	\$67,288	2.88	0.45
Total	6016	\$77,052	4.56	0.48

All Discharge Patients - By Payor



Payor and Service Line Breakdown

Note: DRG RANKING ANALYSIS this represent ALL DRG's does not include OBS Patients

Facility

All

Choose Period

01-01-2023

31-05-2023

Group

All

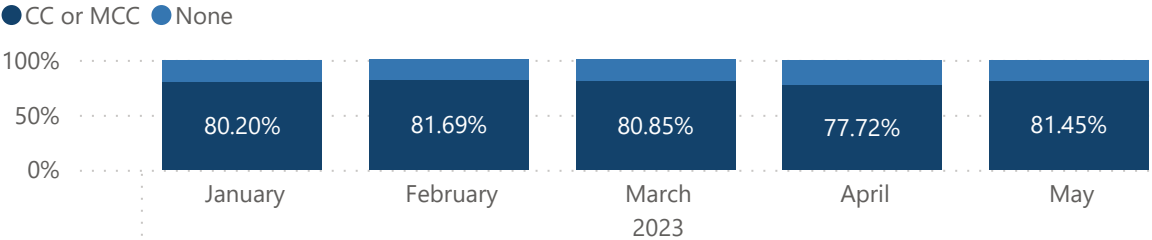
All Discharged Patients - By Payor

Pyr_Class (groups)	Number of Records	Charges	LOS
Medicaid	3289	\$69,918	4.34
Medicare	2340	\$89,982	5.07
Self pay	45	\$39,298	2.87
Other	47	\$77,687	4.47
Total	6016	\$77,052	4.50

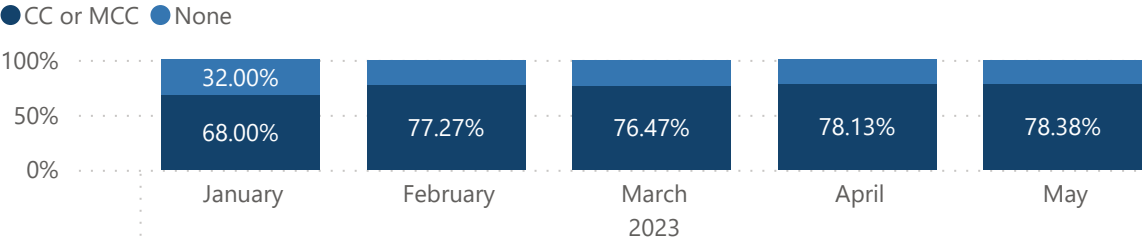
All Discharged Patients - By Type

DRG TYPE	Number of Records	Charge	LOS	GMLOS-LOS Diff	GM
	3157	\$67,874	4.26	0.34	4.26
MED	2480	\$80,190	4.62	0.64	5.07
SURG	379	\$1,32,811	6.67	0.53	7.14
Total	6016	\$77,052	4.56	0.48	5.00

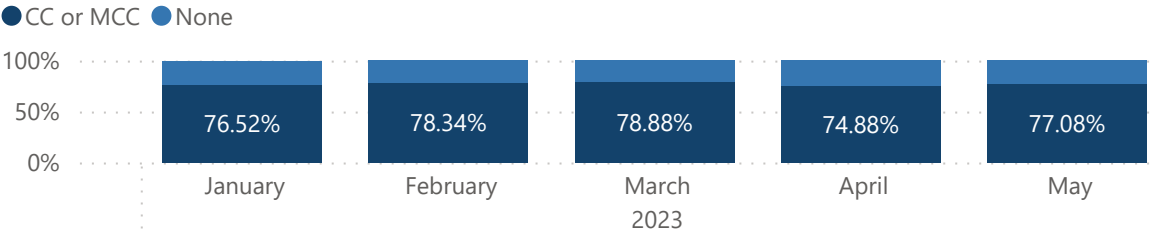
Medicare Only --Medicare CC/MCC%



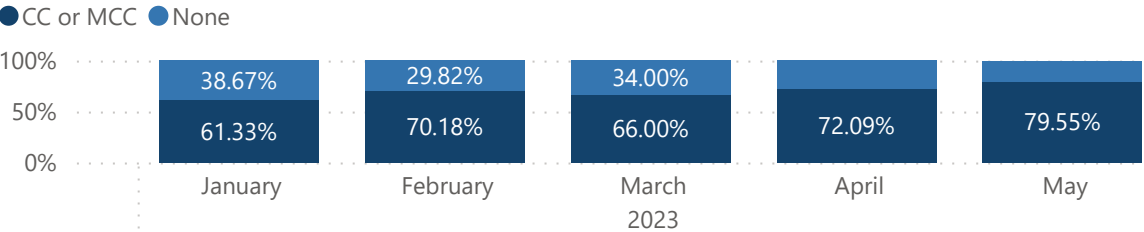
Medicare Only -- Surgery CC/MCC%



All Payor -- Medicine CC/MCC%



All Payor -- Surgery CC/MCC%



All Payor Breakdown

Facility

All

Choose Period

01-01-2023

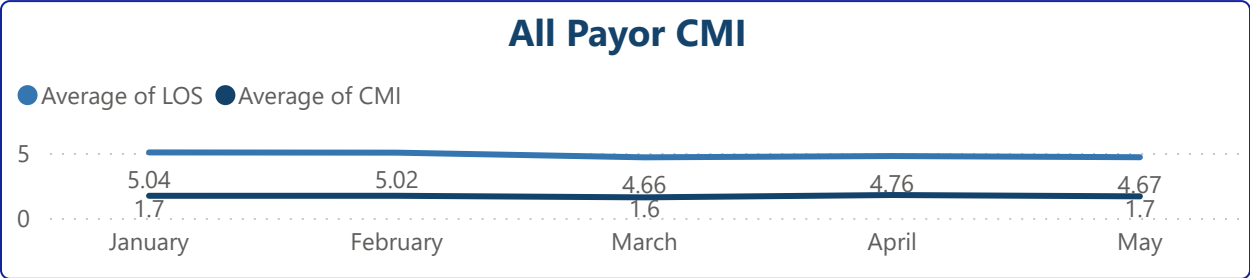
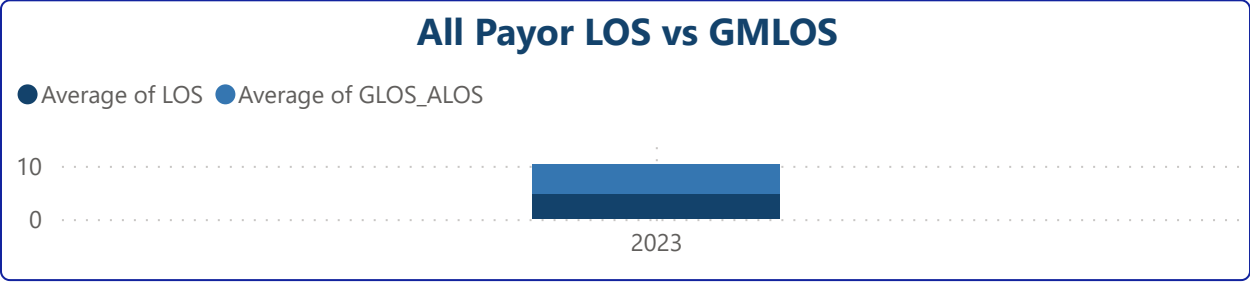
31-05-2023

Group

All

--- Denotes Avg GMLO

All Payor Patients - By Provider			
Full_Name	Number of Records	Charges	LOS
ABDOUSH,PHILIP	1	\$32,658	3.0
ADETOLA,ADEGBENGA	1	\$94,675	3.0
ALAMY,MOUSTAFA	2	\$2,32,896	12.0
ALHAYYA,TAMEEM	1	\$82,457	6.0
ALLEN,GWEN	28	\$58,175	3.0
ALONSO,ALBERTO	7	\$1,50,060	10.0
BAGGOT,PATRICK	22	\$40,317	2.4
BEI,ROBERT	1	\$2,61,568	7.0
Total	6016	\$77,052	4.83



All Payor Top DRGs					
DRG_Code	DRG Description (All Pay)	Number of Records	Charges	LOS	GMLOS-LOS
316	OTHER CIRCULATORY SYSTEM DIAGNOSES WITHOUT CC/MCC	1	\$27,179	0.00	2.20
729	OTHER MALE REPRODUCTIVE SYSTEM DIAGNOSES WITH CC/MCC	1	\$44,085	0.00	4.50
293	HEART FAILURE AND SHOCK WITHOUT CC/MCC	10	\$21,856	0.90	1.60
156	OTHER EAR, NOSE, MOUTH AND THROAT DIAGNOSES WITHOUT CC/MCC	1	\$14,245	1.00	1.60
181	RESPIRATORY NEOPLASMS WITH CC	1	\$34,455	1.00	3.20
188	PLEURAL EFFUSION WITHOUT CC/MCC	2	\$16,978	1.00	1.80
328	STOMACH, ESOPHAGEAL AND DUODENAL PROCEDURES WITHOUT CC/MCC	3	\$80,854	1.00	1.80
Total		2726	\$85,668	4.83	0.61

MediCare Breakdown

Note: DRG RANKING ANALYSIS -MediCare & Mgd Medicare ONLY
this represent All Medicare DRG's does not include OBD Patients

Facility

All

Choose Period

01-01-2023

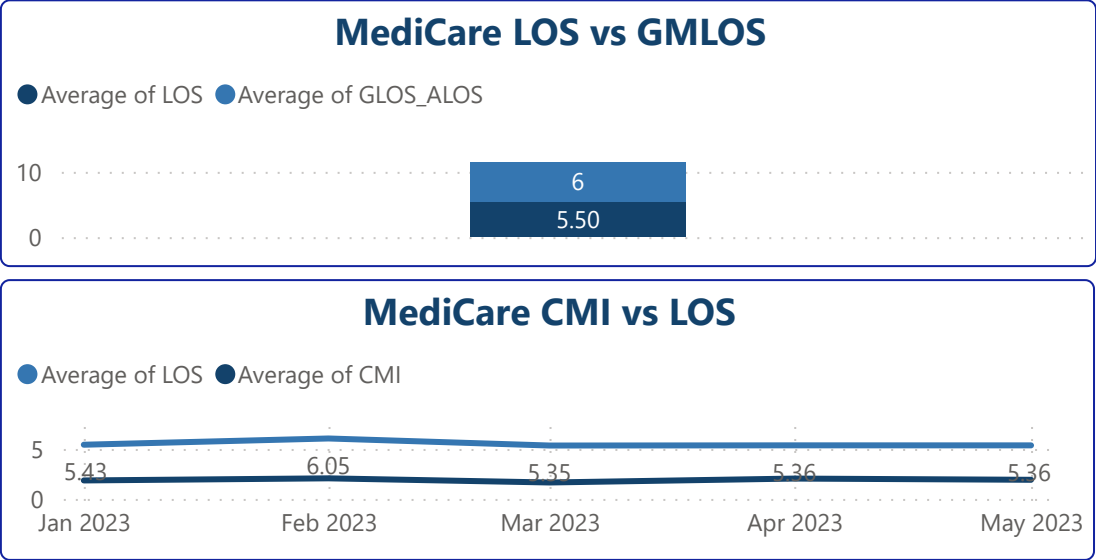
31-05-2023

Group

All

-- Denotes Avg GMLOS

Medicare Patients - By Provider				
Full_Name	Number of Records	Charges	LOS	GMLOS-LOS D
ALLEN,GWEN	1	\$59,787	4.00	-2.20
ALONSO,ALBERTO	6	\$1,47,736	10.00	-3.17
BEI,ROBERT	1	\$2,61,568	7.00	8.50
BILKHU,GURTEJBIR	1	\$29,093	0.00	3.50
CASTILLO,ROMEO	6	\$59,028	3.83	0.00
CHADHA,ARINDER	58	\$1,11,848	6.71	-1.15
CHANG,DUKE	31	\$91,936	5.71	0.24
CHANG,IVY	1	\$56,960	1.00	6.20
Total	2340	\$89,982	5.07	0.51



Top MediCare DRGs Detail		
DRG_Code	DRG Description	Number of Records
239	AMPUTATION FOR CIRCULATORY SYSTEM DISORDERS EXCEPT UPPER LIMB AND TOE WITH MCC	1
622	SKIN GRAFTS AND WOUND DEBRIDEMENT FOR ENDOCRINE, NUTRITIONAL AND METABOLIC DISORDERS WITH MCC	1
463	WOUND DEBRIDEMENT AND SKIN GRAFT EXCEPT HAND FOR MUSCULOSKELETAL AND CONNECTIVE TISSUE DISORDERS WITH MCC	1
981	EXTENSIVE O.R. PROCEDURES UNRELATED TO PRINCIPAL DIAGNOSIS WITH MCC	2
4	TRACHEOSTOMY WITH MV >96 HOURS OR PRINCIPAL DIAGNOSIS EXCEPT FACE, MOUTH AND NECK WITHOUT MAJOR O.R. PROCEDURES	7
884	ORGANIC DISTURBANCES AND INTELLECTUAL DISABILITY	2
623	SKIN GRAFTS AND WOUND DEBRIDEMENT FOR ENDOCRINE, NUTRITIONAL AND METABOLIC DISORDERS WITH CC	2
207	RESPIRATORY SYSTEM DIAGNOSIS WITH VENTILATOR SUPPORT, 96 HOURS	7
Total		1022

Inpatients Performance Summary

Facility

All

Choose Period

01-01-2023

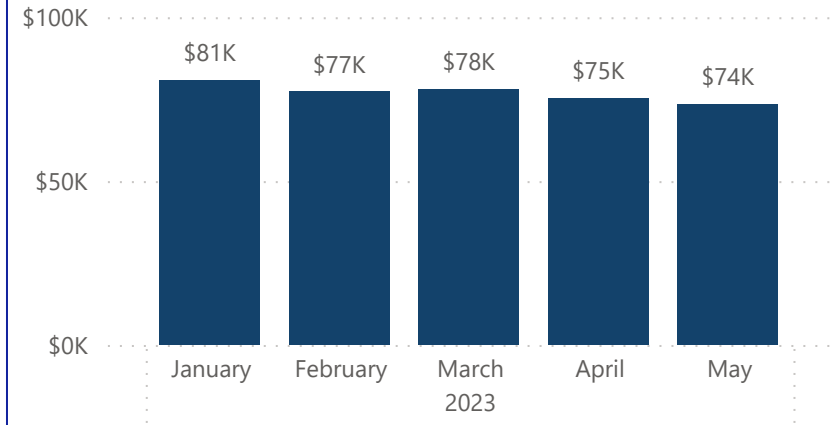
31-05-2023

Group

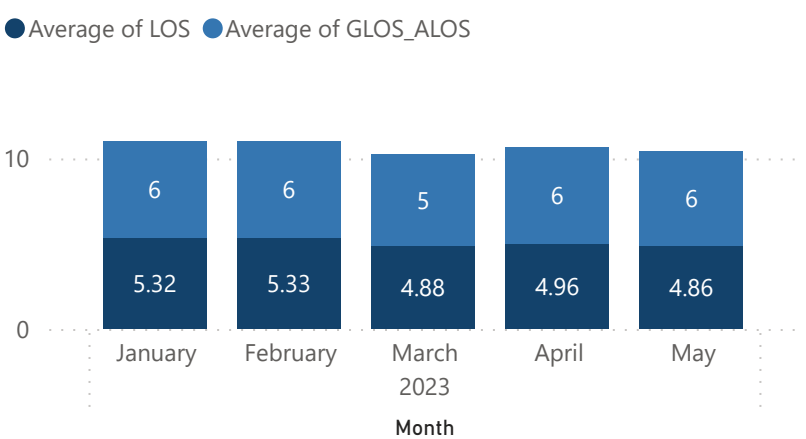
All

-- Denotes Avg GMLOS

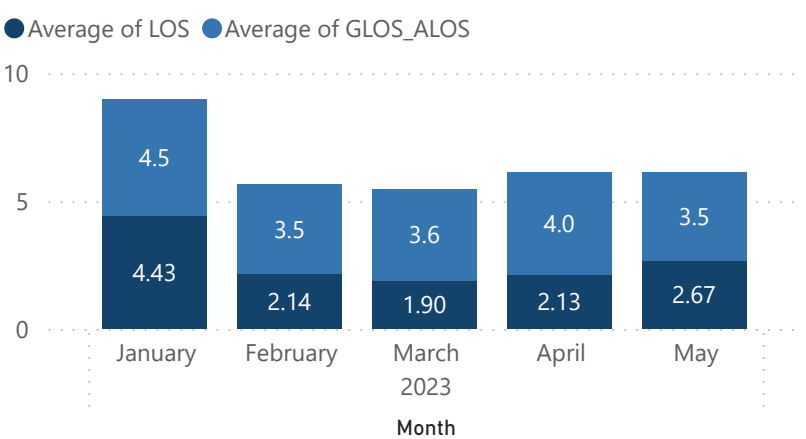
All Payor Avg Chg



Medicare LOS vs GMLOS



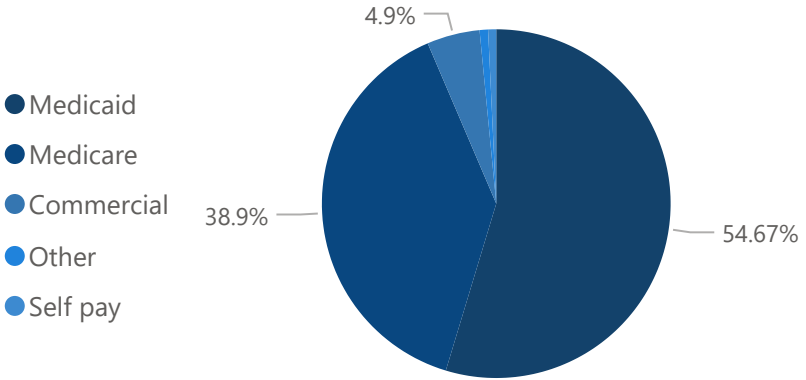
Cash LOS vs GMLOS



All Discharged Patients - By Payor

Pyr_Class (groups)	Number of Records	Charges	LOS	GMLOS-LOS Diff	GMLOS	CM
Commercial	295	\$59,953	3.28	1.35	4.64	1.4
Medicaid	3289	\$69,918	4.34	0.37	4.70	0.9
Medicare	2340	\$89,982	5.07	0.51	5.58	1.7
Other	47	\$77,687	4.47	0.42	4.89	1.6
Self pay	45	\$39,298	2.87	1.06	3.93	0.9
Total	6016	\$77,052	4.56	0.48	5.04	1.2

All Discharged Patients- By Payor



All Payor MDC/Service Line Breakdown

Facility

All

Choose Period

01-01-2023

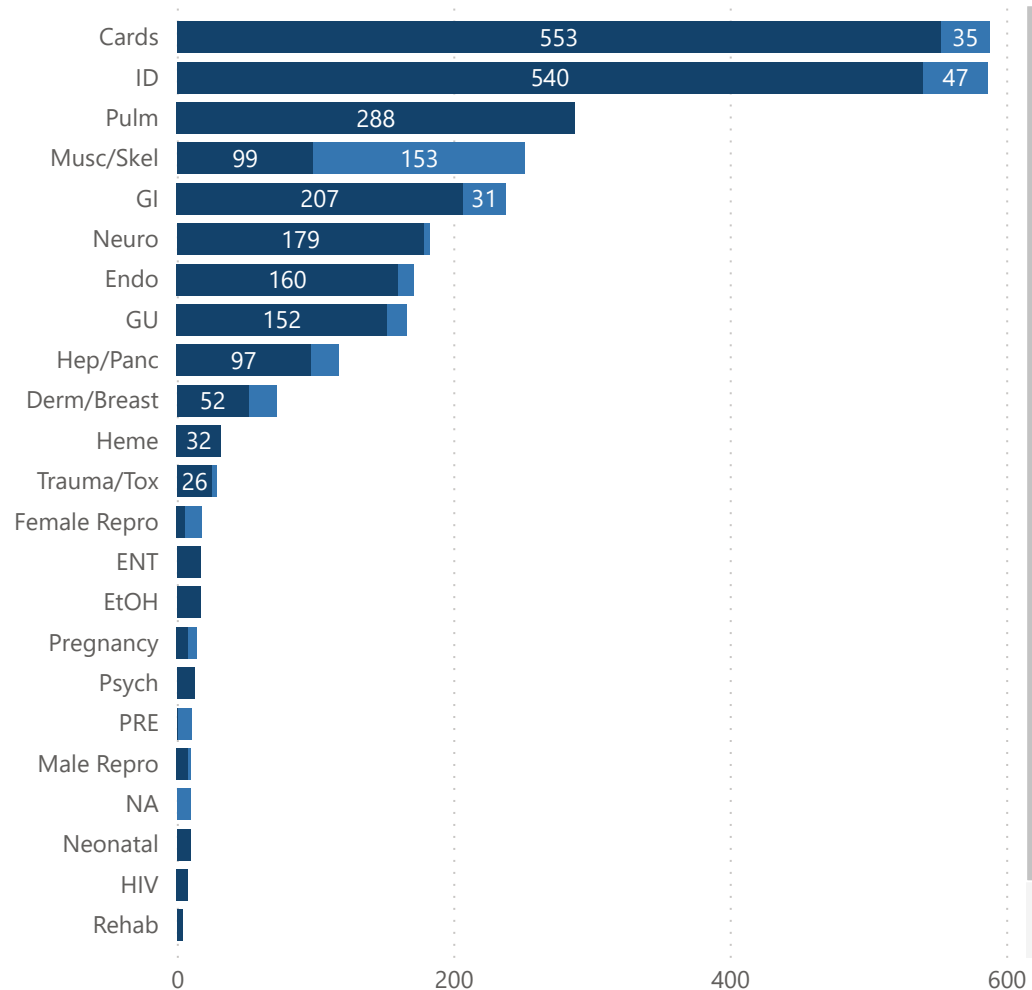
31-05-2023

Group

All

MDC/Svc Line Med vs Surg

TYPE ● MED ● SURG



MDC/Svc Line LOS Details

MDC Desc	Number of Records	LOS	GMLOS-LOS Diff	GLOS_ALOS	CMI	CMI_Adj_LOS
Eye	2	3.50	0.95	4.45	1.04	3.35
Lymph/Leuk	2	6.00	0.00	6.00	2.13	2.81
Rehab	4	2.75	0.88	3.63	0.89	3.10
HIV	8	8.75	0.63	9.38	2.68	3.27
Male Repro	10	3.00	0.96	3.96	1.07	2.81
NA	10	8.00	1.96	9.96	3.75	2.13
Neonatal	10	2.20	0.90	3.10	0.20	10.87
PRE	11	21.64	6.87	28.51	13.63	1.59
Psych	13	3.00	4.24	7.24	1.28	2.35
Pregnancy	14	3.50	-0.40	3.10	0.95	3.69
ENT	17	3.24	0.11	3.34	0.98	3.30
EtOH	17	3.12	2.49	5.61	1.30	2.40
Female Repro	18	2.89	-0.03	2.86	1.19	2.44
Trauma/Tox	29	4.03	0.84	4.88	1.46	2.76
Heme	32	3.09	1.32	4.41	1.24	2.50
Derm/Breast	72	3.65	1.24	4.90	1.13	3.23
Hep/Panc	117	4.23	0.87	5.10	1.39	3.05
GU	166	4.63	0.53	5.16	1.34	3.45
Endo	171	3.77	0.73	4.50	1.18	3.19
Neuro	183	4.70	1.13	5.83	1.75	2.68
GI	238	3.98	0.61	4.59	1.34	2.98
Total	6016	4.56	0.48	5.04	1.29	3.55

All Payor MDC/Service Line Trend

Facility

All

Group

All

MDC Desc

All

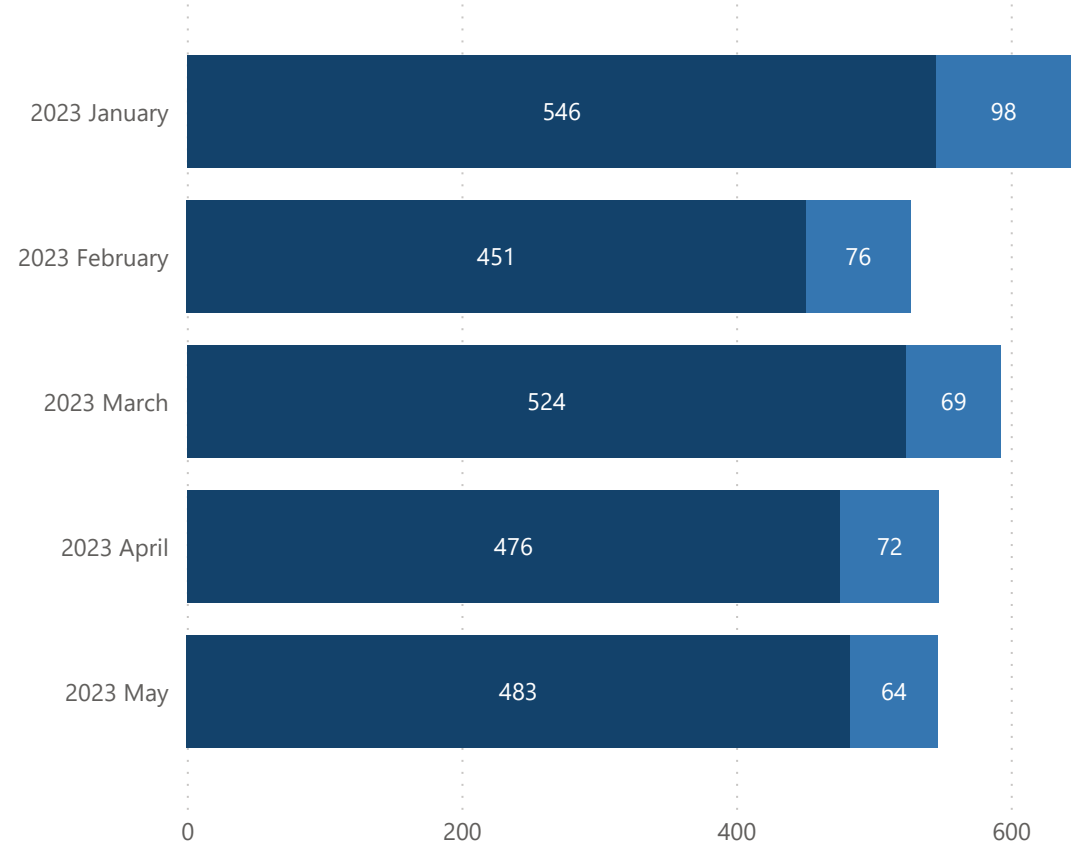
Choose Period

01-01-2023

31-05-2023

MDC/Svc Line Trend, LOS Details

TYPE ● MED ● SURG



MDC/Svc Line Trend -- Med vs Surg

MDC Desc	TYPE	Number of Records	LOS	GMLOS-LOS Diff	GMLOS	CMI	CMI_Adj
Trauma/Tox	MED	26	4.23	0.62	4.85	1.39	3.0
Trauma/Tox	SURG	3	2.33	2.77	5.10	2.06	1.1
Rehab	MED	4	2.75	0.88	3.63	0.89	3.1
Pulm	MED	288	4.82	0.33	5.14	1.46	3.2
Psych	MED	13	3.00	4.24	7.24	1.28	2.3
Pregnancy	MED	8	2.00	0.48	2.48	0.63	3.1
Pregnancy	SURG	6	5.50	-1.57	3.93	1.37	4.0
Neuro	MED	179	4.69	1.15	5.84	1.73	2.7
Neuro	SURG	4	5.00	0.33	5.33	2.86	1.7
Neonatal	MED	10	2.20	0.90	3.10	0.20	10.0
NA	MED	1	12.00	5.60	17.60	6.08	1.9
NA	SURG	20	15.30	4.48	19.78	9.07	1.6
Musc/Skel	MED	99	4.04	0.45	4.49	1.05	3.8
Musc/Skel	SURG	153	5.85	-1.06	4.79	1.73	3.3
Male Repro	MED	8	2.50	1.74	4.24	1.03	2.4
Male Repro	SURG	2	5.00	-2.15	2.85	1.22	4.1
Lymph/Leuk	MED	1	10.00	-6.60	3.40	1.10	9.0
Lymph/Leuk	SURG	1	2.00	6.60	8.60	2.16	0.6
Total		6016	4.56	0.48	5.04	1.29	3.5

Medicare MDC/Service Line Breakdown

Facility

All

Choose Period

01-01-2023

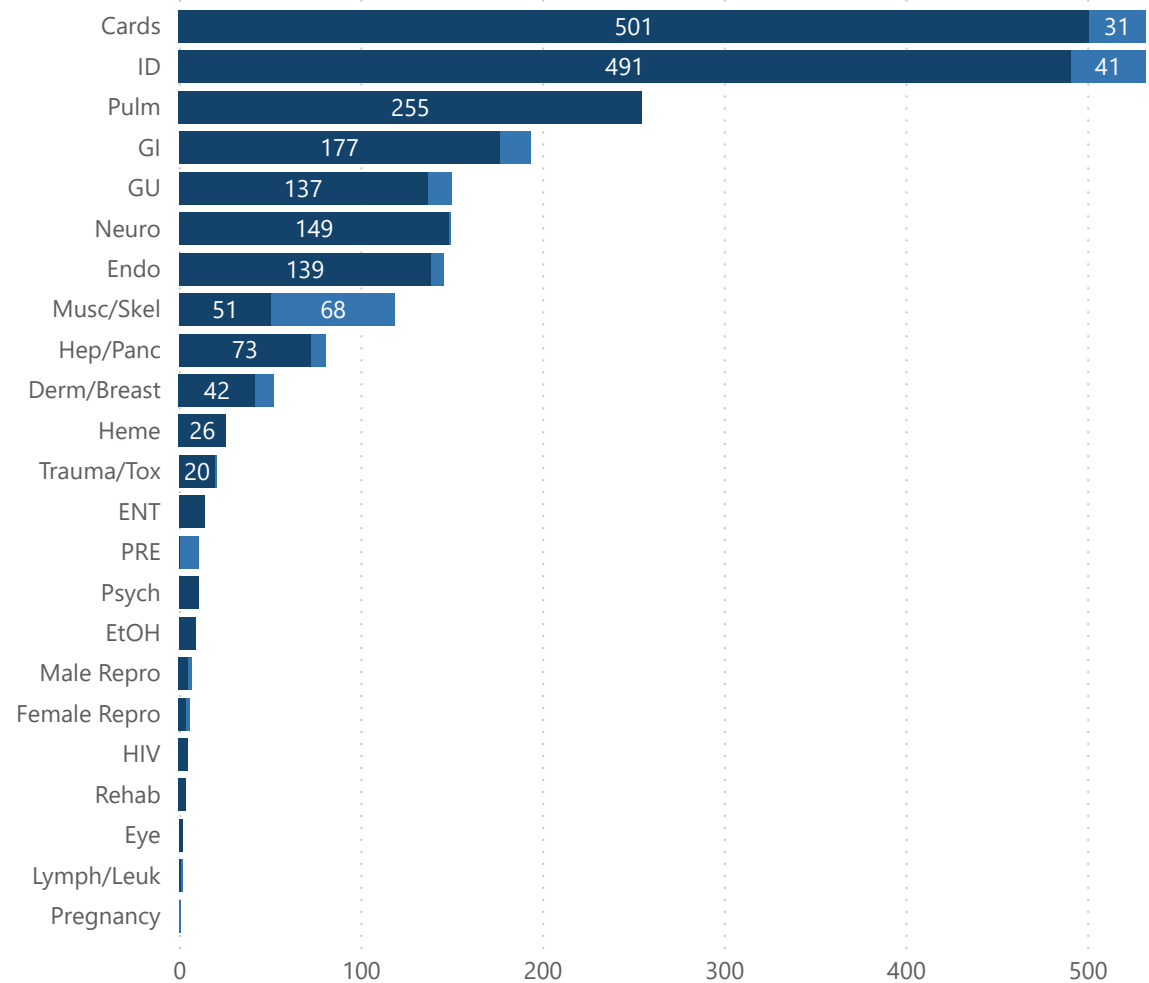
31-05-2023

Group

All

MDC/Svc Line - Medicare Med Vs Surg

TYPE ● MED ● SURG



MDC/Svc Line - Medicare LOS Detail

MDC Desc Short	TYPE	LOS	GMLOS-LOS Diff	GMLOS	CMI	CMI_Adj_LOS
Cards	MED	3.80	0.57	4.36	1.20	3.16
Cards	SURG	6.74	0.71	7.45	3.32	2.03
Derm/Breast	MED	3.29	1.12	4.40	1.03	3.18
Derm/Breast	SURG	6.60	-1.70	4.90	1.86	3.55
Endo	MED	3.87	0.47	4.34	1.12	3.46
Endo	SURG	4.14	3.91	8.06	2.40	1.73
ENT	MED	3.64	-0.10	3.54	1.03	3.55
EtOH	MED	4.00	2.00	6.00	1.42	2.81
Eye	MED	3.50	0.95	4.45	1.04	3.35
Female Repro	MED	4.00	0.27	4.28	1.16	3.45
Female Repro	SURG	4.00	-0.65	3.35	1.37	2.93
GI	MED	4.02	0.38	4.40	1.18	3.41
GI	SURG	7.29	0.44	7.74	2.99	2.44
GU	MED	4.30	0.49	4.79	1.19	3.63
GU	SURG	9.23	0.82	10.05	3.23	2.86
Heme	MED	3.38	0.99	4.38	1.23	2.75
Hep/Panc	MED	3.75	0.94	4.70	1.27	2.96
Hep/Panc	SURG	8.00	-2.40	5.60	2.33	3.44
HIV	MED	8.80	1.20	10.00	2.87	3.06
ID	MED	7.12	0.36	7.48	2.47	2.88
ID	SURG	9.39	2.00	11.40	4.35	2.16
Total		5.07	0.51	5.58	1.73	2.94

Medicare MDC/Service Line Trend

Facility

All

Group

All

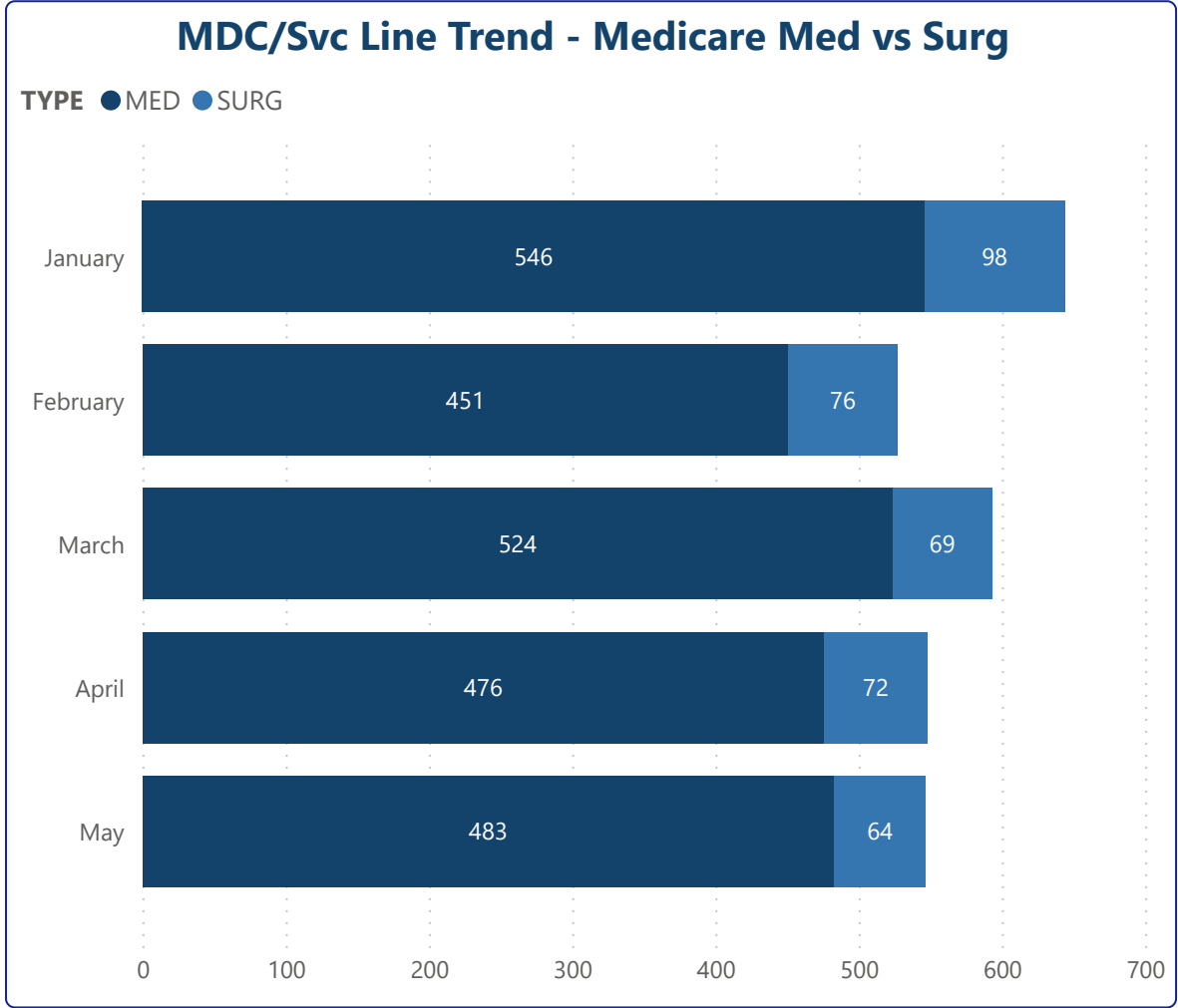
MDC Desc

All

Choose Period

01-01-2023

31-05-2023



MDC/Svc Line Trend -- Medicare LOS Details

MDC Desc Short	TYPE	Number of Records	LOS	GMLOS-LOS Diff	GMLOS	CMI	CMI
Trauma/Tox	MED	26	4.23	0.62	4.85	1.39	
Trauma/Tox	SURG	3	2.33	2.77	5.10	2.06	
Rehab	MED	4	2.75	0.88	3.63	0.89	
Pulm	MED	288	4.82	0.33	5.14	1.46	
Psych	MED	13	3.00	4.24	7.24	1.28	
Pregnancy	MED	8	2.00	0.48	2.48	0.63	
Pregnancy	SURG	6	5.50	-1.57	3.93	1.37	
PRE	MED	1	12.00	5.60	17.60	6.08	
PRE	SURG	10	22.60	7.00	29.60	14.38	
Neuro	MED	179	4.69	1.15	5.84	1.73	
Neuro	SURG	4	5.00	0.33	5.33	2.86	
Neonatal	MED	10	2.20	0.90	3.10	0.20	
NA	SURG	10	8.00	1.96	9.96	3.75	
Musc/Skel	MED	99	4.04	0.45	4.49	1.05	
Musc/Skel	SURG	153	5.85	-1.06	4.79	1.73	
Male Repro	MED	8	2.50	1.74	4.24	1.03	
Male Repro	SURG	2	5.00	-2.15	2.85	1.22	
Female Repro	MED	1	10.00	-6.60	3.40	1.10	
Total		6016	4.56	0.48	5.04	1.29	

All Payor Breakdown Excluding Medicaid

Facility

All

Group

All

MDC Desc

All

Choose Period

01-01-2023

31-05-2023

All Payor Combo DRG							
Short Name	Number of Records	Charges	LOS	GMLOS-LOS Diff	GMLOS	CMI	CMI_Adj_LOS
OTHER MALE REPRO DX	1	\$44,085	0.00	4.50	4.50	1.08	0.00
KNEE PROC W/O INFECTION	1	\$91,252	1.00	3.80	4.80	2.27	0.44
SIGNS & SX OF MUSCULOSKEL	2	\$22,811	1.00	3.05	4.05	1.07	0.93
NECK & BACK PROC	3	\$58,337	1.33	1.17	2.50	1.48	0.90
RESP S&S	3	\$29,638	1.33	1.37	2.70	0.81	1.65
OTHER ANTEPART DX	2	\$17,467	1.50	1.60	3.10	0.60	2.49
URINARY STONES	7	\$33,438	1.57	1.03	2.60	0.80	1.97
ANGINA	9	\$25,112	1.67	0.73	2.40	0.67	2.49
PERIPH NERVE PROC	3	\$46,801	1.67	1.33	3.00	1.85	0.90
FEMALE REPRO D/O	5	\$33,417	1.80	1.36	3.16	0.89	2.03
SYNCOPE	44	\$40,815	1.84	1.16	3.00	0.85	2.16
TIA	19	\$50,156	1.84	0.66	2.50	0.80	2.31
DYSEQUILIBRIUM	11	\$32,892	1.91	0.49	2.40	0.76	2.53
D&C/BTL	1	\$42,010	2.00	4.20	6.20	1.90	1.05
EPISTAXIS	3	\$24,001	2.00	2.80	4.80	1.38	1.45
FEVER	1	\$28,474	2.00	1.20	3.20	0.85	2.36
HA	1	\$39,427	2.00	1.00	3.00	0.83	2.40
HTN ENCEPH	1	\$51,228	2.00	3.40	5.40	1.56	1.28
Total	2726	\$85,668	4.83	0.61	5.44	1.68	2.87

Medicare Breakdown

Facility

All

Group

All

MDC Desc

All

Choose Period

01-01-2023

31-05-2023

Medicare Combo DRGs							
Short Name	Number of Records	Charges	LOS	GMLOS-LOS Diff	GMLOS	CMI	CMI_Adj_LOS
HIP/ PELVIS FX	6	\$59,938	4.83	-1.27	3.57	0.86	5.60
LOWER LIMB AMPUTAT FOR ENDOCRINE	2	\$97,438	7.50	-0.80	6.70	1.94	3.86
AFTERCARE, MUSCULOSKELETAL	1	\$24,966	2.00	2.90	4.90	1.10	1.83
ALLERGIC RXN	2	\$42,422	3.00	-0.80	2.20	0.66	4.52
AMP FOR CIRC D/O	2	\$80,193	5.50	5.15	10.65	3.68	1.49
AMPUTATION	1	\$2,25,627	14.00	-2.30	11.70	4.10	3.42
ANGINA	8	\$25,406	1.75	0.65	2.40	0.67	2.62
ARRHYTHMIA	45	\$52,681	3.64	0.20	3.84	1.00	3.63
BILIARY TRACT D/O	14	\$37,047	2.64	0.91	3.56	1.06	2.50
BONE DISEASES	4	\$47,653	4.25	0.15	4.40	1.07	3.96
BONE MARROW TRANSPLANT	1	\$2,42,191	12.00	5.60	17.60	6.08	1.97
BPH	2	\$52,362	5.00	-1.90	3.10	0.77	6.48
BRONCHITIS/ASTHMA	12	\$47,083	2.50	0.92	3.42	0.90	2.76
CAD	12	\$32,062	2.17	0.74	2.91	0.90	2.42
CARDIAC DEFIB	2	\$1,95,070	6.50	1.40	7.90	6.40	1.02
CELLULITIS	38	\$43,421	3.34	1.08	4.43	1.03	3.25
CHEST PAIN	33	\$40,926	2.94	-0.84	2.10	0.72	4.06
CIRRHOSIS	18	\$52,126	3.39	2.53	5.92	1.68	2.02
CNS NEOPLASMS	1	\$84,754	6.00	-0.70	5.30	1.30	4.33
Total	2339	\$89,982	5.07	0.51	5.58	1.73	2.94

All Payor Breakdown Excluding Medicaid

Facility

All

Choose Period

01-01-2023

31-05-2023

Group

All

All Payor DRGs								
DRG_Code	MS-DRG Title	Number of Records	Charge	LOS	GMLOS-LOS Diff	GMLOS	CMI	CMI_Adj_LOS
3	ECMO OR TRACHEOSTOMY WITH MV >96 HOURS OR PRINCIPAL DIAGNOSI...	1	\$4,57,702	17.00	16.20	33.20	20.24	0.84
4	TRACHEOSTOMY WITH MV >96 HOURS OR PRINCIPAL DIAGNOSIS EXCEPT F...	9	\$5,84,521	23.22	5.98	29.20	13.73	1.69
16	AUTOLOGOUS BONE MARROW TRANSPLANT WITH CC/MCC	1	\$2,42,191	12.00	5.60	17.60	6.08	1.97
28	SPINAL PROCEDURES WITH MCC	1	\$2,27,120	15.00	-2.70	12.30	5.88	2.55
42	PERIPHERAL, CRANIAL NERVE AND OTHER NERVOUS SYSTEM PROCEDURES ...	3	\$46,801	1.67	1.33	3.00	1.85	0.90
54	NERVOUS SYSTEM NEOPLASMS WITH MCC	1	\$94,754	6.00	-0.70	5.30	1.39	4.33
56	DEGENERATIVE NERVOUS SYSTEM DISORDERS WITH MCC	1	\$65,930	5.00	3.50	8.50	2.23	2.24
57	DEGENERATIVE NERVOUS SYSTEM DISORDERS WITHOUT MCC	5	\$41,266	3.80	2.00	5.80	1.30	2.92
61	ISCHEMIC STROKE, PRECEREBRAL OCCLUSION OR TRANSIENT ISCHEMIA WI...	1	\$1,17,184	4.00	2.60	6.60	2.93	1.36
62	ISCHEMIC STROKE, PRECEREBRAL OCCLUSION OR TRANSIENT ISCHEMIA WI...	6	\$96,186	2.67	1.03	3.70	1.92	1.39
64	INTRACRANIAL HEMORRHAGE OR CEREBRAL INFARCTION WITH MCC	22	\$1,13,015	6.59	-0.29	6.30	1.97	3.34
65	INTRACRANIAL HEMORRHAGE OR CEREBRAL INFARCTION WITH CC OR TPA ...	23	\$57,817	3.04	0.56	3.60	1.02	2.99
66	INTRACRANIAL HEMORRHAGE OR CEREBRAL INFARCTION WITHOUT CC/MCC	3	\$61,159	2.33	-0.03	2.30	0.70	3.34
69	TRANSIENT ISCHEMIA WITHOUT THROMBOLYTIC	19	\$50,156	1.84	0.66	2.50	0.80	2.31
70	NONSPECIFIC CEREBROVASCULAR DISORDERS WITH MCC	7	\$55,941	2.86	3.64	6.50	1.72	1.66
71	NONSPECIFIC CEREBROVASCULAR DISORDERS WITH CC	4	\$70,973	3.75	0.85	4.60	1.07	3.51
72	NONSPECIFIC CEREBROVASCULAR DISORDERS WITHOUT CC/MCC	3	\$48,485	2.00	0.90	2.90	0.77	2.59
73	CRANIAL AND PERIPHERAL NERVE DISORDERS WITH MCC	5	\$40,816	2.40	3.00	5.40	1.50	1.60
74	CRANIAL AND PERIPHERAL NERVE DISORDERS WITHOUT MCC	9	\$54,593	4.00	-0.30	3.70	1.02	3.91
77	HYPERTENSIVE ENCEPHALOPATHY WITH MCC	1	\$51,228	2.00	3.40	5.40	1.56	1.28
Total		2726	\$85,668	4.83	0.61	5.44	1.68	2.87

MediCare Breakdown

Facility

All

Choose Period

01-01-2023

31-05-2023

Group

All

MediCare DRGs

DRG (MCR)	MS-DRG Title	Number of Records	Charge	LOS	GMLOS-LOS Diff	GMLOS	CMI	CMI_Adj_LOS
981	EXTENSIVE O.R. PROCEDURES UNRELATED TO PRINCIPAL DIAGNOSIS WITH ...	2	\$94,572	5.50	6.40	11.90	4.58	1.20
974	HIV WITH MAJOR RELATED CONDITION WITH MCC	4	\$2,19,726	10.75	-0.75	10.00	2.87	3.74
948	SIGNS AND SYMPTOMS WITHOUT MCC	1	\$35,116	3.00	0.20	3.20	0.78	3.86
923	OTHER INJURY, POISONING AND TOXIC EFFECT DIAGNOSES WITHOUT MCC	1	\$38,063	2.00	2.60	4.60	0.94	2.12
919	COMPLICATIONS OF TREATMENT WITH MCC	2	\$86,467	4.00	1.90	5.90	1.79	2.23
918	POISONING AND TOXIC EFFECTS OF DRUGS WITHOUT MCC	1	\$56,202	4.00	-0.70	3.30	0.82	4.89
917	POISONING AND TOXIC EFFECTS OF DRUGS WITH MCC	6	\$70,158	4.50	0.70	5.20	1.52	2.96
916	ALLERGIC REACTIONS WITHOUT MCC	1	\$30,464	2.00	0.20	2.20	0.66	3.01
913	TRAUMATIC INJURY WITH MCC	1	\$94,212	8.00	-2.40	5.60	1.51	5.28
897	ALCOHOL, DRUG ABUSE OR DEPENDENCE WITHOUT REHABILITATION THER...	1	\$36,017	2.00	2.30	4.30	0.85	2.35
896	ALCOHOL, DRUG ABUSE OR DEPENDENCE WITHOUT REHABILITATION THER...	2	\$1,13,216	6.50	0.60	7.10	1.76	3.70
894	ALCOHOL, DRUG ABUSE OR DEPENDENCE, LEFT AMA	1	\$24,332	2.00	0.80	2.80	0.57	3.50
885	PSYCHOSES	2	\$51,653	5.50	3.70	9.20	1.30	4.25
884	ORGANIC DISTURBANCES AND INTELLECTUAL DISABILITY	2	\$28,453	2.50	5.50	8.00	1.57	1.59
880	ACUTE ADJUSTMENT REACTION AND PSYCHOSOCIAL DYSFUNCTION	1	\$24,685	1.00	2.90	3.90	0.91	1.10
872	SEPTICEMIA OR SEVERE SEPSIS WITHOUT MV >96 HOURS WITHOUT MCC	18	\$48,619	3.56	0.64	4.20	1.03	3.46
871	SEPTICEMIA OR SEVERE SEPSIS WITHOUT MV >96 HOURS WITH MCC	201	\$1,13,980	6.20	0.40	6.60	1.96	3.17
870	SEPTICEMIA OR SEVERE SEPSIS WITH MV >96 HOURS	35	\$3,86,668	15.91	-0.41	15.50	6.79	2.34
868	OTHER INFECTIOUS AND PARASITIC DISEASES DIAGNOSES WITH CC	1	\$38,186	2.00	2.40	4.40	1.06	1.89
864	FEVER AND INFLAMMATORY CONDITIONS	1	\$28,474	2.00	1.20	3.20	0.85	2.36
Total		1023	\$98,048	5.50	0.54	6.04	1.90	2.90

Medicare Summary

Facility

All

Choose Period

01-01-2023

31-05-2023

Group

All

Medicare Summary

Full_Name	Number of Records	Charges	LOS	GMLOS-LOS Diff	GMLOS
ALLEN,GWEN	1	\$59,787	4.00	-2.20	1.80
ALONSO,ALBERTO	6	\$1,47,736	10.00	-3.17	6.83
BEI,ROBERT	1	\$2,61,568	7.00	8.50	15.50
BILKHU,GURTEJBIR	1	\$29,093	0.00	3.50	3.50
CASTILLO,ROMEO	6	\$59,028	3.83	0.00	3.83
CHADHA,ARINDER	58	\$1,11,848	6.71	-1.15	5.56
CHANG,DUKE	31	\$91,936	5.71	0.24	5.95
CHANG,IVY	1	\$56,960	1.00	6.20	7.20
CHEGOUNCHI,MARJAN	86	\$67,418	4.50	0.71	5.21
CHIT KHAING,MAUNG	114	\$79,168	4.25	0.89	5.14
CLARK,STEVAN	2	\$79,370	4.50	4.35	8.85
CONTRACTOR,HEENA	2	\$1,62,311	9.50	1.55	11.05
DELGADO,JOSE	1	\$73,953	5.00	0.10	5.10
ESPENAN,PIERRE	15	\$79,609	4.47	1.18	5.65
GHODS,MICHAEL	17	\$82,569	5.71	-0.18	5.52
GOLBARI,ABRAHAM	73	\$1,00,107	5.82	0.19	6.02
HENDERSON,JOHN	1	\$24,184	2.00	3.90	5.90
HSU,LINDA	37	\$1,18,434	6.65	-0.14	6.51
ISLAM,NAZRUL	106	\$90,892	4.99	0.90	5.89
JOHNSON,THOMAS	1	\$56,175	2.00	-0.20	1.80
Total	2340	\$89,982	5.07	0.51	5.58

Top Medicare Patients - By DRG

DRG_Code	MS-DRG Title
988	NON-EXTENSIVE O.R. PROCEDURES UNRELATED TO PRINCIPAL DIAGNOSIS WIT..
987	NON-EXTENSIVE O.R. PROCEDURES UNRELATED TO PRINCIPAL DIAGNOSIS WIT..
982	EXTENSIVE O.R. PROCEDURES UNRELATED TO PRINCIPAL DIAGNOSIS WITH CC
981	EXTENSIVE O.R. PROCEDURES UNRELATED TO PRINCIPAL DIAGNOSIS WITH MCC
974	HIV WITH MAJOR RELATED CONDITION WITH MCC
948	SIGNS AND SYMPTOMS WITHOUT MCC
947	SIGNS AND SYMPTOMS WITH MCC
923	OTHER INJURY, POISONING AND TOXIC EFFECT DIAGNOSES WITHOUT MCC
919	COMPLICATIONS OF TREATMENT WITH MCC
918	POISONING AND TOXIC EFFECTS OF DRUGS WITHOUT MCC
917	POISONING AND TOXIC EFFECTS OF DRUGS WITH MCC
916	ALLERGIC REACTIONS WITHOUT MCC
913	TRAUMATIC INJURY WITH MCC
908	OTHER O.R. PROCEDURES FOR INJURIES WITH CC
897	ALCOHOL, DRUG ABUSE OR DEPENDENCE WITHOUT REHABILITATION THERAPY..
896	ALCOHOL, DRUG ABUSE OR DEPENDENCE WITHOUT REHABILITATION THERAPY..
894	ALCOHOL, DRUG ABUSE OR DEPENDENCE, LEFT AMA
885	PSYCHOSES
884	ORGANIC DISTURBANCES AND INTELLECTUAL DISABILITY
881	DEPRESSIVE NEUROSES
Total	

Medicare Outlier Analysis

Facility

All

Choose Period

01-01-2023

31-05-2023

Group

All

Outliers = LOS > GMLOS by 75% or more

All Medicare Patients						
Number of Records	Charges	LOS	GMLOS-LOS Diff	GMLOS	CMI	CMI_Adj_LOS
2340	\$89,982	5.07	0.51	5.58	1.73	2.94

All Medicare Outliers						
Number of Records	Charges	LOS	GMLOS-LOS Diff	GMLOS	CMI	CMI_Adj_LOS
578	\$1,68,639	10.22	-4.48	5.75	1.83	5.59

All Medicare Patients W/O Outliers						
Number of Records	Charges	LOS	GMLOS-LOS Diff	GMLOS	CMI_Adj_LOS	CMI
1762	\$64,137	3.38	2.15	5.53	2.00	1.69

Hospitalist Medicare Outlier Details							
Full_Name	Patient_ID	LOS	Charges	GMLOS-LOS Diff	GMLOS	CMI	CMI_Adj_LOS
ALLEN,GWEN	1000502904	4.00	\$59,787	-2.20	1.80	1.17	3.42
ALONSO,ALBERTO	2000433634	18.00	\$3,05,814	-10.80	7.20	2.60	6.92
ALONSO,ALBERTO	2000434103	21.00	\$3,34,016	-10.10	10.90	3.49	6.01
ALONSO,ALBERTO	2000434329	11.00	\$1,10,808	-5.40	5.60	1.70	6.48
CASTILLO,ROMEO	2000440170	6.00	\$84,476	-2.10	3.90	1.03	5.82
CASTILLO,ROMEO	2000442928	5.00	\$51,785	-2.90	2.10	0.72	6.91
Total		10.26	\$1,69,624	-4.51	5.75	1.83	5.61

Medicare Outlier Analysis

Facility

All

Choose Period

01-01-2023

31-05-2023

Group

All

Outliers = LOS > GMLOS by 75% or more

All Medicare Patients						
Number of Records	Charges	LOS	GMLOS-LOS Diff	GMLOS	CMI	CMI_Adj_LOS
2340	\$89,982	5.07	0.51	5.58	1.73	2.94

All Medicare Outliers						
Number of Records	Charges	LOS	GMLOS-LOS Diff	GMLOS	CMI	CMI_Adj_LOS
578	\$1,68,639	10.22	-4.48	5.75	1.83	5.59

All Medicare Patients W/O Outlier						
Number of Records	Charges	LOS	GMLOS-LOS Diff	GMLOS	CMI	CMI_Adj_LOS
1762	\$64,137	3.38	2.15	5.53	1.69	2.00

Hospitalist Medicare Outlier Details							
Full_Name	Number of Records	Charges	LOS	GMLOS-LOS Diff	GMLOS	CMI	CMI_Adj_LOS
VICTORIA,RAFAELITO	1	\$4,75,522	21.00	-14.40	6.60	1.96	10.73
KRAMER,DAVID	1	\$2,34,933	19.00	-12.20	6.80	3.13	6.07
ALONSO,ALBERTO	3	\$2,50,213	16.67	-8.77	7.90	2.60	6.42
SUH,JOON	7	\$2,07,681	12.00	-8.03	3.97	1.61	7.45
NGUYEN,HUNG	20	\$1,91,087	13.85	-7.09	6.77	2.28	6.06
KUMAR,POOJA	9	\$2,51,447	13.44	-7.08	6.37	2.00	6.71
PASCUAL PRODE	1	\$1,80,046	13.00	-6.40	6.60	1.96	6.64
Total	578	\$1,68,639	10.22	-4.48	5.75	1.83	5.59

Provider Breakdown

Facility

All

Choose Period

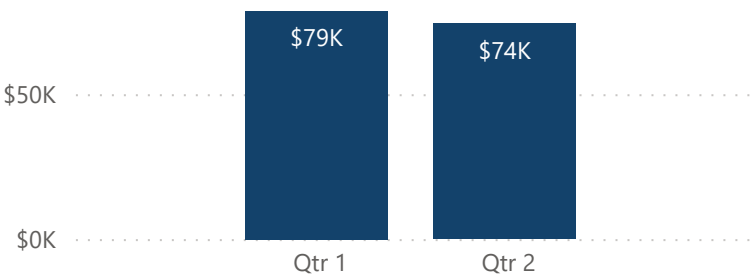
01-01-2023

31-05-2023

Group

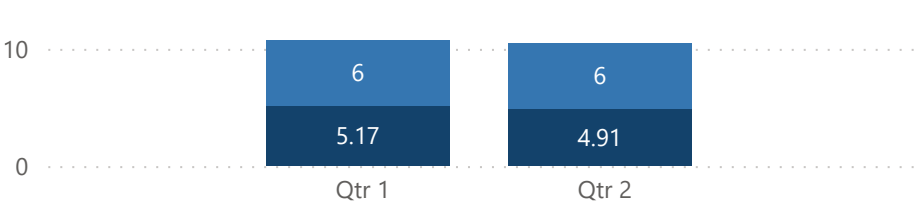
All

Average of TotalCharges by Quarter



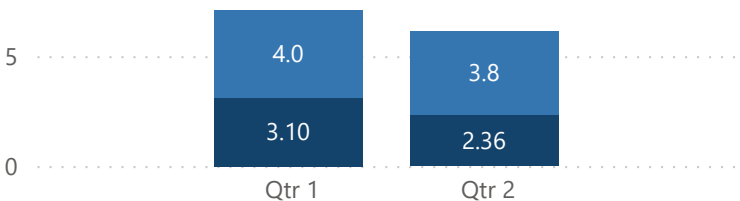
Medicare LOS vs GMLOS

● Average of LOS ● Average of GLOS_ALOS



Cash LOS vs MLOS

● Average of LOS ● Average of GLOS_ALOS



All Discharge Patients - By Payer

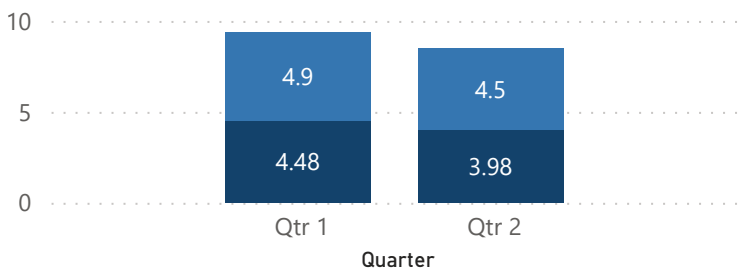
Pyr_Class (groups)	Number of Records	Charges	LOS
Commercial	295	\$59,953	3.28
Medicaid	3289	\$69,918	4.34
Medicare	2340	\$89,982	5.07
Other	47	\$77,687	4.47
Total	6016	\$77,052	4.56

Medicare Patients

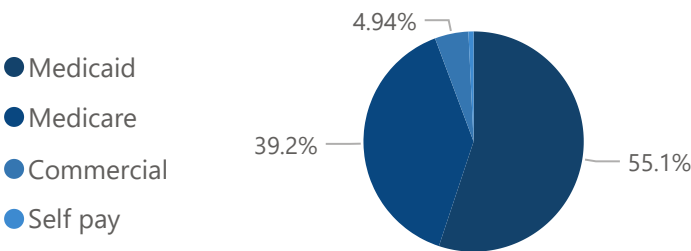
Patient_ID	LOS	Charges	GMLOS-LOS Diff	GMLOS	CMI	CM
1000482596	25.00	\$5,01,371	-14.10	10.90	3.49	
1000483724	22.00	\$5,78,390	-6.50	15.50	6.79	
1000484220	14.00	\$2,36,231	-7.70	6.30	1.92	
1000484311	13.00	\$2,54,164	-6.20	6.80	1.78	
1000484421	12.00	\$1,07,820	-5.40	6.60	1.96	
1000484889	22.00	\$5,90,437	-6.50	15.50	6.79	
1000484921	8.00	\$2,00,147	-1.40	6.60	1.96	
1000484935	6.00	\$81,427	-0.60	5.40	1.75	
1000484949	23.00	\$4,85,917	-18.70	4.30	1.09	
1000485007	8.00	\$2,50,788	7.50	15.50	6.79	
1000485136	6.00	\$94,566	-1.00	5.00	1.28	
1000485215	11.00	\$1,92,658	-4.40	6.60	1.96	
1000485225	6.00	\$79,512	0.60	6.60	1.96	
Total	5.50	\$98,048	0.54	6.04	1.90	

Medicare LOS vs GMLOS

● Average of LOS ● Average of GLOS_ALOS

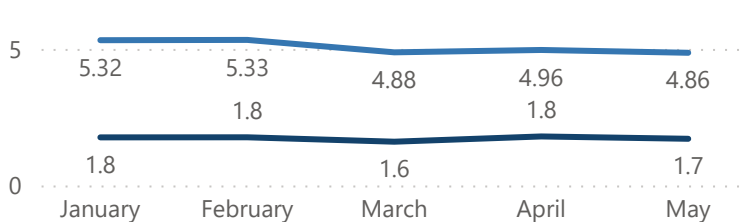


All Discharge Patients - By Payor



Medicare CMI vs LOS

● Average of CMI ● Average of LOS



Discharge Times

Facility

All

Group

All

Departure Time

11

Choose Period

01-01-2023

31-05-2023

Total Discharge and % of Discharge

January		February		March		April		May	
Number of Records	Total Percentage	Number of Records	Total Percentage	Number of Records	Total Percentage	Number of Records	Total Percentage	Number of Records	Total Percentage
1235	9%	1135	11%	1260	10%	1184	10%	1202	9%

By Provider

Month Full_Name	January		February		March		April		May
	Number of Records	Total Percentage	Number of Records	Total Percentage	Number of Records	Total Percentage	Number of Records	Total Percentage	
ABDOUSH,PHILIP					1				
ADETOLA,ADEGBENGA					1				
ALAMY,MOUSTAFA					2				
ALHAYYA,TAMEEM					1				
ALLEN,GWEN	5		4		6		3	33%	
ALONSO,ALBERTO	7	14%							
BAGGOT,PATRICK	8		6	17%	2		2	50%	
BEI,ROBERT			1	100%					
BEVERLY,SHEREEN					1				
BILKHU,GURTEJBIR									
CASTILLO,ROMEO	3	33%	1		2		2		
CHADHA,ABINDER	3	100%	3	100%	5	100%	3	100%	

Discharge Order Time

Facility

All

Group

All

Departure Time

11

Choose Period

01-01-2023

31-05-2023

Total Discharge and % of Discharge

2023									
January		February		March		April		May	
Total Number	Total Percentage	Total Number	Total Percentage	Total Number	Total Percentage	Total Number	Total Percentage	Total Number	Total Percentage
1023	24%	941	24%	1055	22%	990	23%	1013	27%

By Provider

Year Month Full_Name	January		February		2023 March		April		May	
	Total number	Total Percentage	Total number	Total Percentage	Total number	Total Percentage	Total number	Total Percentage	Total number	Total Percentage
ABDOUSH,PHILIP					1					
ALAMY,MOUSTAFA					1					
ALHAYYA,TAMEEM					1					
ALLEN,GWEN	5		4		6	17%	2		10	
ALONSO,ALBERTO	6	33%								
BAGGOT,PATRICK	8	38%	5	60%	2	100%	2	50%	4	75%
BEVERLY,SHEREEN					1					
CASTILLO,ROMEO	1	100%	1		2		1			
CHADHA,ARINDER	18	28%	27	26%	48	15%	28	39%	26	27%
CHAMBI,ISRAEL	1									
CHANG DIKE	10	52%	17	41%	16	44%	12	54%	0	22%

Days Over Excepted - All Payors

Facility

All

Group

All

Cost Per day

30

Choose Period

01-01-2023

31-05-2023

Days Over Expected By Month For All Payor

Year	Month	Number of Records	LOS	GMLOS-LOS Diff	GMLOS	Gross_Days	Gross_\$
2023	January	397	8.64	-3.63	5.01	1432	\$42,961
2023	February	364	8.52	-3.43	5.10	1223	\$36,678
2023	March	389	8.77	-3.50	5.27	1351	\$40,528
2023	April	374	8.05	-3.21	4.84	1198	\$35,927
2023	May	371	7.37	-2.63	4.74	958	\$28,754
Total		1895	8.28	-3.29	5.00	6162	\$1,84,847

Days Over Expected By Month For All Provider

Month Full_Name	January					February					Number of Records	L
	Number of Records	LOS	GMLOS-LOS Diff	GMLOS	Gross_Days	Number of Records	LOS	GMLOS-LOS Diff	GMLOS	Gross_Days		
ALAMY,MOUSTAFA											1	2
ALHAYYA,TAMEEM											1	6
ALLEN,GWEN	2	4.00	-2.20	1.80	5	3	3.67	-1.20	2.47	3	3	4
ALONSO,ALBERTO	4	15.75	-8.29	7.46	33							
BAGGOT,PATRICK	3	3.00	-0.35	2.65	1	4	2.75	-0.48	2.27	2	1	3
CASTILLO,ROMEO	1	4.00	-0.70	3.30	1						2	4
CHADHA,ARINDER	15	13.13	-6.37	6.76	97	14	8.36	-3.15	5.21	44	21	8
CHANG,DUKE	8	8.38	-3.05	5.32	24	5	8.80	-4.25	4.55	21	9	1

Days Over Expected - Medicare/Mgd Medicare

Facility

All

Group

All

Cost Per day

750

Choose Period

01-01-2023

31-05-2023

Days Over Expected By Month For Medicare/Mgd Medicare						
DischargeDate	Number of Records	LOS	GMLOS-LOS Diff	GMLOS	Gross_Days	Gross_\$
01-01-2023 03:06:00	1	0.00	3.20	3.20	-3	(\$2,175)
01-01-2023 10:55:00	1	4.00	-0.70	3.30	1	\$450
01-01-2023 14:28:00	1	2.00	1.00	3.00	-1	(\$825)
01-01-2023 14:44:00	1	2.00	3.10	5.10	-3	(\$2,550)
01-01-2023 16:43:00	1	15.00	0.50	15.50	0	(\$300)
Total	2340	5.07	0.51	5.58	-1281	(\$9,60,900)

Days Over Expected By Month For All Provider													
Month Full_Name	Number of Records	LOS	January			February			Number of Records	LOS	GMLOS-LOS Diff	GMLOS	Gross_Days
			GMLOS-LOS Diff	GMLOS	Gross_Days	GMLOS-LOS Diff	GMLOS	Gross_Days					
ALLEN,GWEN													
ALONSO,ALBERTO	4	7.00	-0.88	6.13	3								
CASTILLO,ROMEO	1	3.00	3.60	6.60	-3								
CHADHA,ARINDER	4	14.50	-3.30	11.20	14	11	5.82	0.09	5.91	-3	10	5.10	
CHANG,DUKE	6	7.00	-1.48	5.52	9	3	4.00	-0.97	3.03	3	3	4.67	
CHEGOUNCHI,MARJAN	8	5.25	0.54	5.79	-5	10	4.80	0.16	4.96	-3	11	5.82	
CHIT KHAING,MAUNG	5	6.00	-0.48	5.52	2	13	8.69	-1.36	7.33	15	7	5.43	
CONTRACTOR,HEENA						1	4.00	2.60	6.60	-2			
ESPENAN,PIERRE	2	4.00	2.55	6.55	-5	1	10.00	1.90	11.90	-2			

1-Day LOS Breakdown Medicare

Facility

All

Choose Period

01-01-2023

31-05-2023

Group

All

MS-DRG Title Short Name	Number of Records	Charges	LOS	GMLOS-LOS Diff	GMLOS	CMI	CMI_Adj_LOS
ANGINA	4	\$19,872	1.00	1.40	2.40	0.67	1.50
ARRHYTHMIA	12	\$20,296	1.00	2.08	3.08	0.80	1.24
BILIARY TRACT D/O	3	\$25,987	1.00	1.60	2.60	0.81	1.23
BRONCHITIS/ASTHMA	3	\$26,151	1.00	2.50	3.50	0.93	1.08
CAD	4	\$19,065	1.00	2.05	3.05	0.94	1.06
CELLULITIS	6	\$23,192	1.00	3.23	4.23	0.98	1.03
CHEST PAIN	10	\$27,174	1.00	1.10	2.10	0.72	1.38
CIRRHOSIS	2	\$23,683	1.00	5.60	6.60	1.89	0.53
COMM ACQ PNA	6	\$18,804	1.00	2.58	3.58	0.85	1.18
COPD	7	\$24,617	1.00	2.63	3.63	0.93	1.08
CVA & BLEED	2	\$38,618	1.00	2.60	3.60	1.02	0.98
DIABETES	12	\$25,618	1.00	3.57	4.57	1.20	0.83
DYSEQUILIBRIUM	2	\$35,547	1.00	1.40	2.40	0.76	1.32
ENDOCRINE D/O	1	\$31,047	1.00	2.10	3.10	0.74	1.35
EPISTAXIS	1	\$19,291	1.00	3.80	4.80	1.38	0.73
ESOPHAGITIS/AGE	12	\$21,619	1.00	2.52	3.52	0.87	1.15
ETOH	1	\$28,349	1.00	6.10	7.10	1.76	0.57
FX, SPRN, STRN & DISL EXCEPT HIP	2	\$23,250	1.00	2.30	3.30	0.86	1.16
G.I. BLEED	3	\$39,196	1.00	3.67	4.67	1.40	0.72
G.I. OBSTRUCTION	5	\$22,667	1.00	2.10	3.10	0.66	1.51
HEART FAILURE	24	\$24,093	1.00	3.43	4.43	1.11	0.90
HERNIA PROC	1	\$72,153	1.00	3.50	4.50	1.75	0.57
Total	257	\$29,512	1.00	3.23	4.23	1.19	0.84

1-Day LOS Breakdown

All Payors

Facility

All

Choose Period

01-01-2023

31-05-2023

Group

All

Cases here LOS=1 by DRG

Short Name	Number of Records	Charges	LOS	GMLOS - LOS Diff	GMLOS	CMI	CMI_Adj_LOS
SEPSIS	38	\$43,120	1.00	5.17	6.16	1.79	0.56
HEART FAILURE	24	\$24,093	1.00	3.38	4.43	1.11	0.90
SYNCOPE	21	\$31,094	1.00	2.04	3.00	0.85	1.17
ESOPHAGITIS/AGE	17	\$20,512	1.00	2.51	3.54	0.88	1.14
ARRHYTHMIA	16	\$20,678	1.00	1.84	2.83	0.74	1.35
DIABETES	15	\$23,921	1.00	3.06	4.13	1.08	0.93
CHEST PAIN	12	\$25,646	1.00	1.16	2.10	0.72	1.38
MISC D/O OF METABOLISM	10	\$21,637	1.00	2.75	3.75	0.92	1.09
MI	9	\$28,009	1.00	2.51	3.61	1.13	0.88
SZ	8	\$26,794	1.00	3.10	4.13	1.16	0.86
UTI	8	\$24,141	1.00	2.98	4.03	0.93	1.08
CELLULITIS	7	\$24,294	1.00	3.10	4.19	0.96	1.04
COPD	7	\$24,617	1.00	2.60	3.63	0.93	1.08
G.I. OBSTRUCTION	7	\$21,492	1.00	2.07	2.99	0.63	1.58
COMM ACQ PNA	6	\$18,804	1.00	2.72	3.58	0.85	1.18
OTHER CIRC DX	6	\$21,743	1.00	3.95	5.15	1.53	0.66
ANGINA	5	\$20,451	1.00	1.72	2.40	0.67	1.50
ETOH	5	\$19,034	1.00	4.10	5.12	1.16	0.86
PANCREAS D/O	5	\$19,941	1.00	2.90	3.88	0.92	1.08
PSYCH	5	\$22,872	1.00	6.88	7.88	1.11	0.88
Total	347	\$29,900	1.00	3.03	4.03	1.15	0.87