

HR ANALYTICS DASHBOARD

Education Field

Employee Count

446

Attrition Count

92

Attrition Rate

20.63%

Active Employees

354

Avg. Age

37

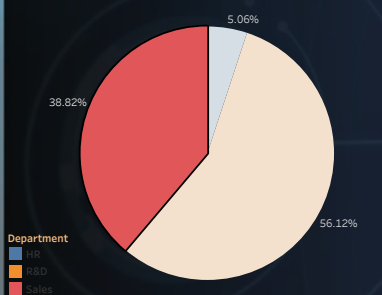
Attrition By Gender

Gender

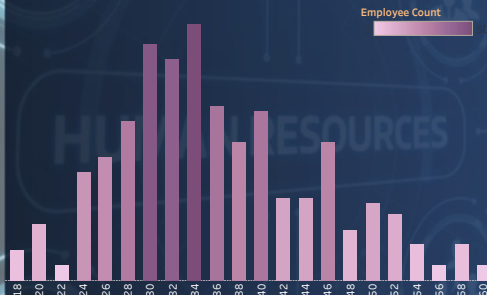
Female 38

Male 54

Department wise Attrition




No of Employee by Age group



Job Satisfaction Rating

Job Role	Job Satisfaction				Grand Total
	1	2	3	4	
Manager	5	11	9	12	37
Sales Executive	69	54	91	112	326
Sales Representative	12	21	27	23	83
Grand Total	86	86	127	147	446

Education Field Wise Attrition



Attrition Rate By Gender For Different Age Group

