

THIS IS THE LOGIN PAGE FOR THE USERS

Registration Page x Log in x Log in x +

File | C:/Users/rakes/Desktop/Simple-web-login-main/Simple-web-login-main/HTML/login.html

Google WhatsApp Computer Network... KSR INSTITUTE FOR...

Welcome

Email Address

Password

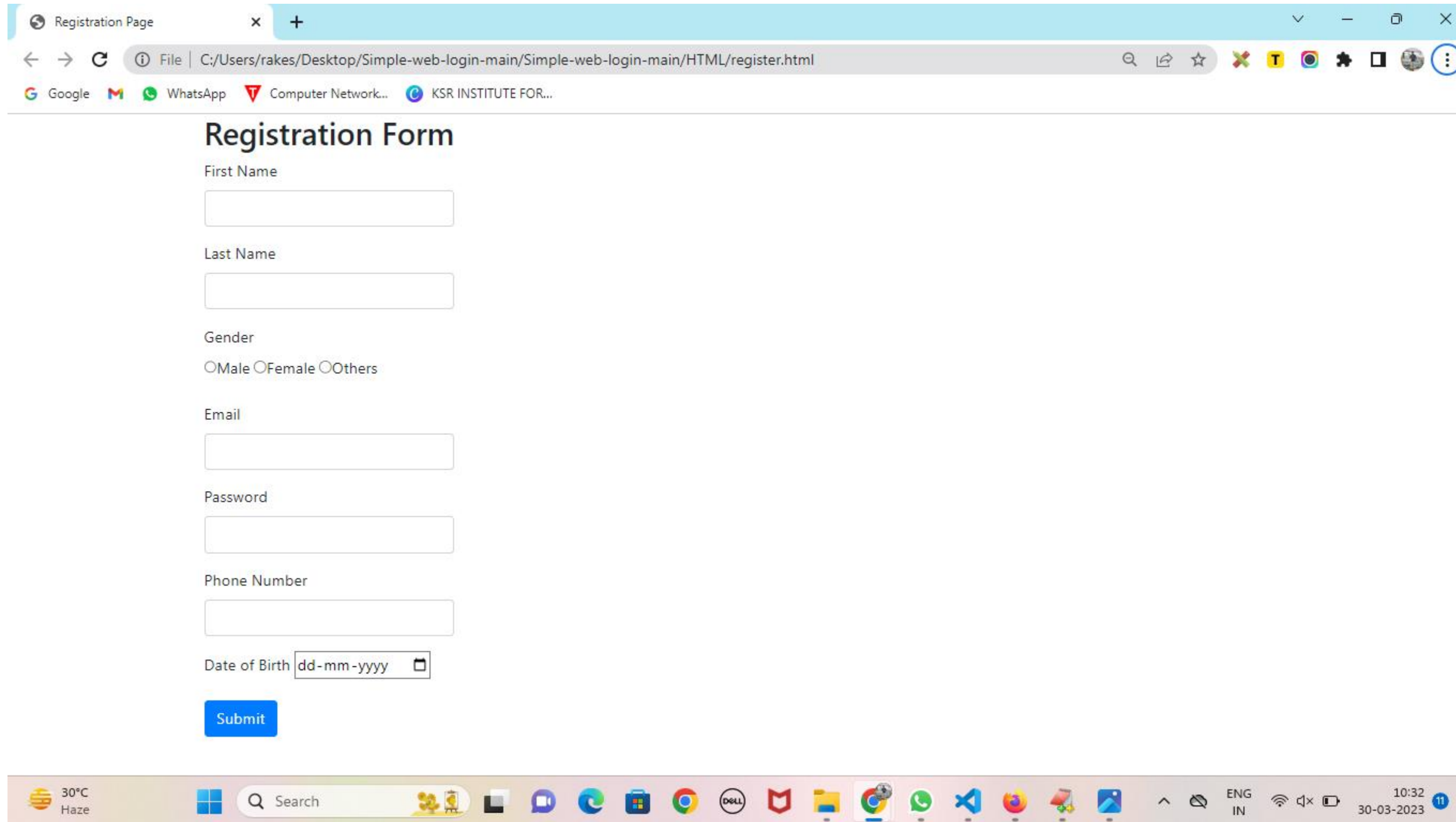
login

Don't have an account? [Register](#)

30° Search 10:41 30-03-2023

IF YOU ARE A NEW USER MEANS CLICK REGISTER

AFTER CLICKING THE REGISTER LINK THAT WILL REDIRECT TO THE REGISTRATION FORM



The screenshot shows a web browser window with a single tab titled "Registration Page". The address bar displays the file path: `C:/Users/rakes/Desktop/Simple-web-login-main/Simple-web-login-main/HTML/register.html`. The browser's taskbar at the bottom shows several open applications, including Google, WhatsApp, Computer Network..., and KSR INSTITUTE FOR....

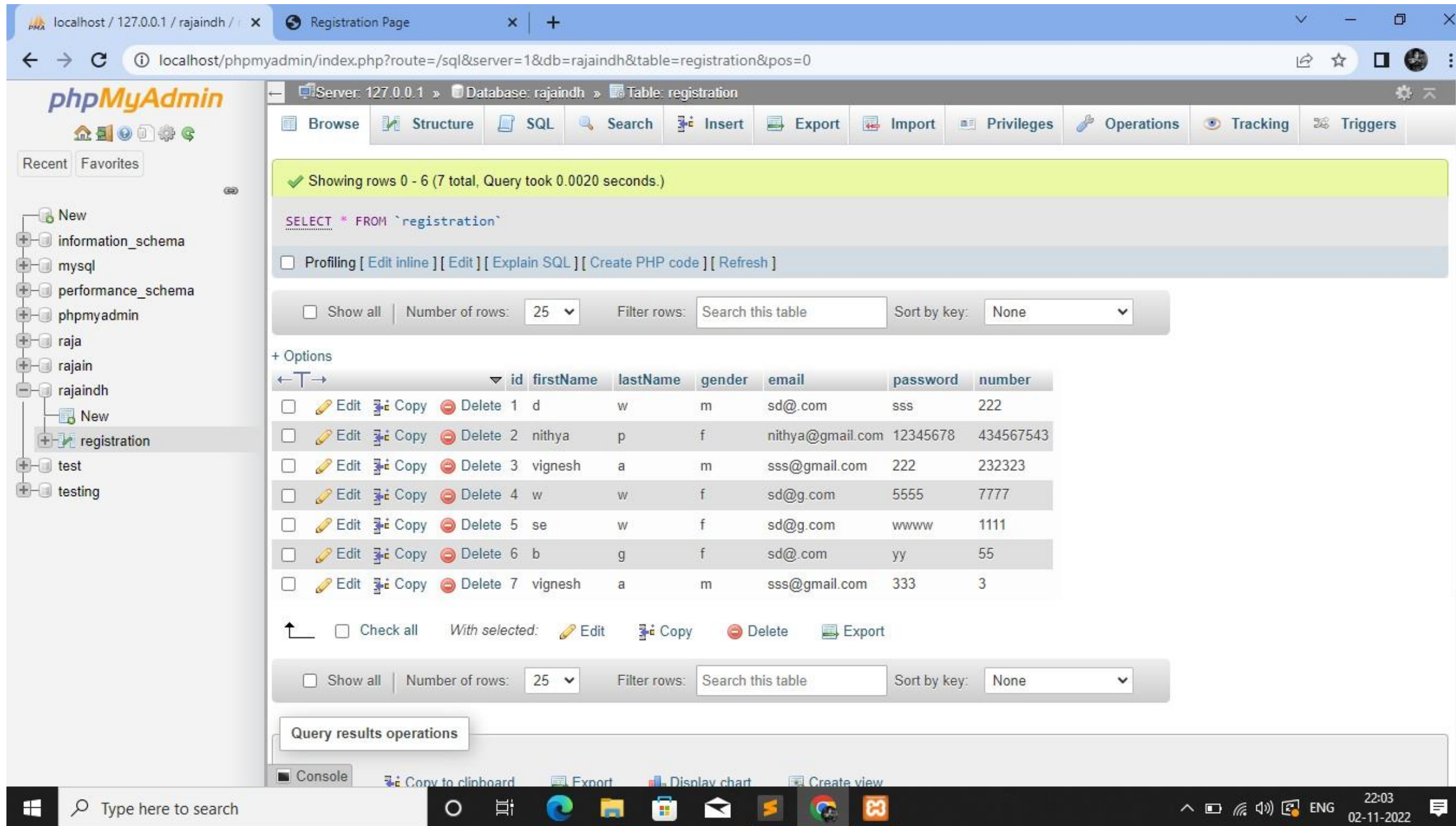
The registration form itself is titled "Registration Form" and contains the following fields and controls:

- First Name:** A text input field.
- Last Name:** A text input field.
- Gender:** Three radio button options: ☐ Male, ☐ Female, and ☐ Others.
- Email:** A text input field.
- Password:** A text input field.
- Phone Number:** A text input field.
- Date of Birth:** A date picker control showing the format "dd-mm-yyyy".
- Submit:** A blue button with the text "Submit".

The Windows taskbar at the bottom of the screen shows the system clock as 10:32 on 30-03-2023, along with weather information (30°C Haze) and various system icons.

AFTER FILL THE DETAILS CLICK THE SUBMIT BUTTON.THE DETAILS WILL STORE IN MYSQL

BEFORE ADDING THE DETAILS TO THE DATABASE IN MYSQL



The screenshot shows the phpMyAdmin interface for a MySQL database named 'rajaindh'. The 'registration' table is selected, and its contents are displayed. The table has 7 rows of data. The interface includes a left sidebar with a database tree, a top navigation bar with various tools (Browse, Structure, SQL, Search, Insert, Export, Import, Privileges, Operations, Tracking, Triggers), and a main area for viewing and editing the table data. The status bar at the bottom shows the system time as 22:03 on 02-11-2022.

Showing rows 0 - 6 (7 total, Query took 0.0020 seconds.)

```
SELECT * FROM `registration`
```

☐ Profiling [[Edit inline](#)] [[Edit](#)] [[Explain SQL](#)] [[Create PHP code](#)] [[Refresh](#)]

☐ Show all | Number of rows: 25 | Filter rows: Search this table | Sort by key: None

				id	firstName	lastName	gender	email	password	number
<input type="checkbox"/>	Edit	Copy	Delete	1	d	w	m	sd@.com	sss	222
<input type="checkbox"/>	Edit	Copy	Delete	2	nithya	p	f	nithya@gmail.com	12345678	434567543
<input type="checkbox"/>	Edit	Copy	Delete	3	vignesh	a	m	sss@gmail.com	222	232323
<input type="checkbox"/>	Edit	Copy	Delete	4	w	w	f	sd@g.com	5555	7777
<input type="checkbox"/>	Edit	Copy	Delete	5	se	w	f	sd@g.com	www	1111
<input type="checkbox"/>	Edit	Copy	Delete	6	b	g	f	sd@.com	yy	55
<input type="checkbox"/>	Edit	Copy	Delete	7	vignesh	a	m	sss@gmail.com	333	3

☐ Check all | With selected: [Edit](#) [Copy](#) [Delete](#) [Export](#)

☐ Show all | Number of rows: 25 | Filter rows: Search this table | Sort by key: None

Query results operations

Console [Copy to clipboard](#) [Export](#) [Display chart](#) [Create view](#)

AFTER ADDING THE DETAILS TO THE DATABASE IN MYSQL

The screenshot shows the phpMyAdmin web interface in a browser. The address bar indicates the URL: `localhost/phpmyadmin/index.php?route=/sql&server=1&db=rajaindh&table=registration&pos=0`. The interface displays the 'registration' table structure and its contents.

Table Structure:

- Columns: `id`, `firstName`, `lastName`, `gender`, `email`, `password`, `number`

Table Data (9 rows):

	id	firstName	lastName	gender	email	password	number
<input type="checkbox"/>	1	d	w	m	sd@.com	sss	222
<input type="checkbox"/>	2	nithya	p	f	nithya@gmail.com	12345678	434567543
<input type="checkbox"/>	3	vignesh	a	m	sss@gmail.com	222	232323
<input type="checkbox"/>	4	w	w	f	sd@g.com	5555	7777
<input type="checkbox"/>	5	se	w	f	sd@g.com	www	1111
<input type="checkbox"/>	6	b	g	f	sd@.com	yy	55
<input type="checkbox"/>	7	vignesh	a	m	sss@gmail.com	333	3
<input type="checkbox"/>	9	Keerthirajan	M	m	keerthibe1704@gmail.com	22222222	6374231475

The interface also shows a 'Query results operations' section at the bottom with options like 'Check all', 'With selected', 'Edit', 'Copy', 'Delete', and 'Export'.

LOGIN WITH VALID DETAILS WILL DIRECTED TO THE WELCOME PAGE

Registration Page x Log in x +

File | C:/Users/rakes/Desktop/Simple-web-login-main/Simple-web-login-main/HTML/login.html

Google M WhatsApp Computer Network... KSR INSTITUTE FOR...

Welcome

Email Address

rakesh.selva2019@gamil.com

Password

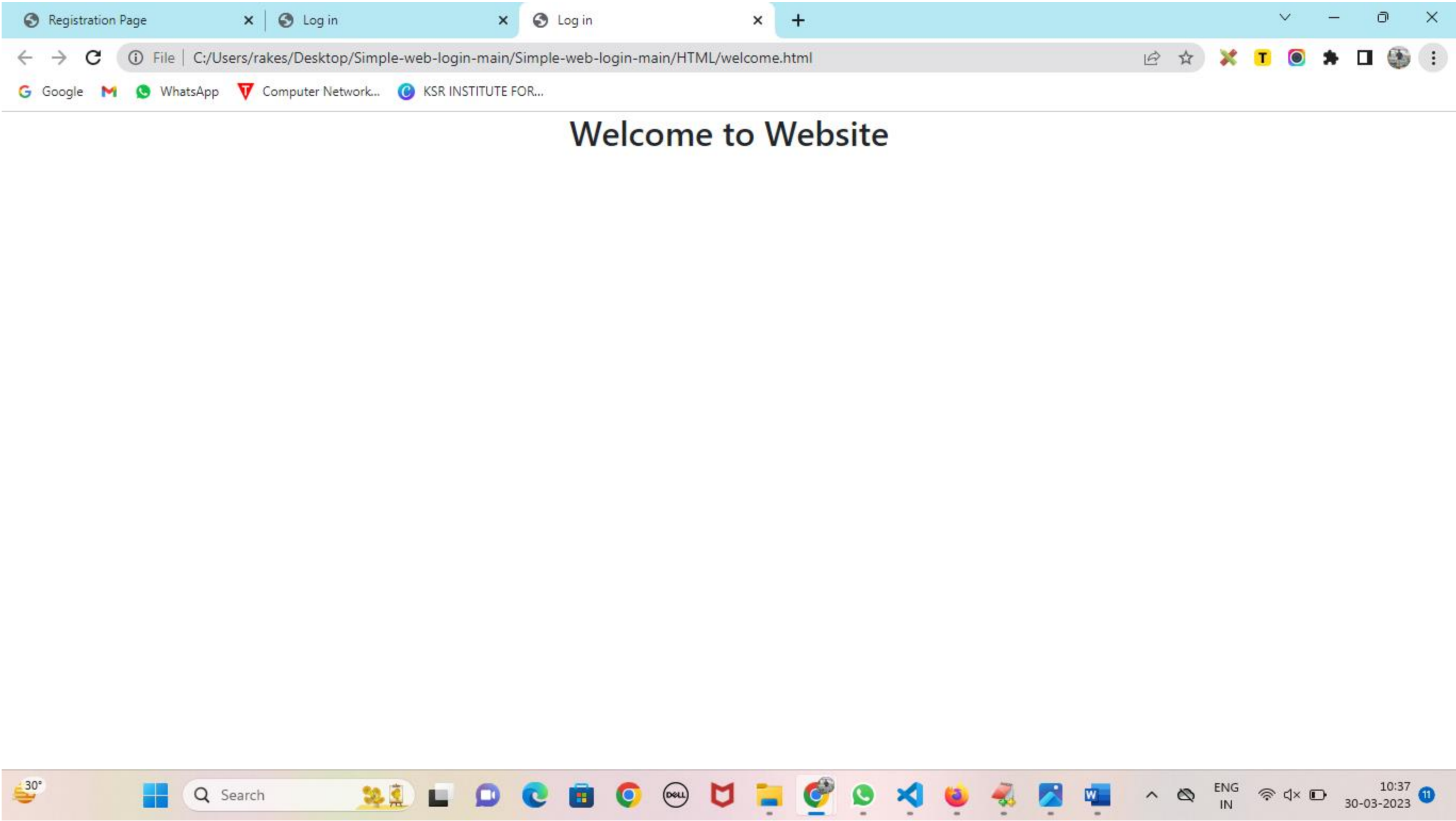
.....

login

Don't have an account? [Register](#)

30° Search 10:36 30-03-2023

WELCOME PAGE...



THANK YOU