

Dashboard Esperanza de Vida



Filtros

Año

Select Years

Cluster

Select Cluster

Continente

Select Continent

Región

Select Region

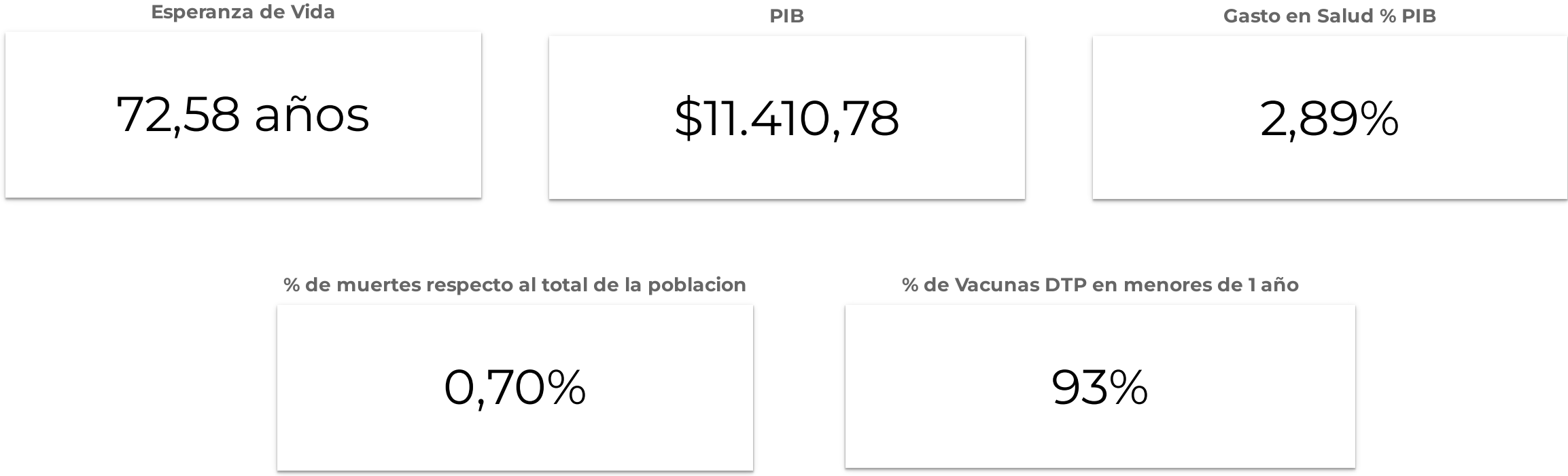
País

Select Country

Población

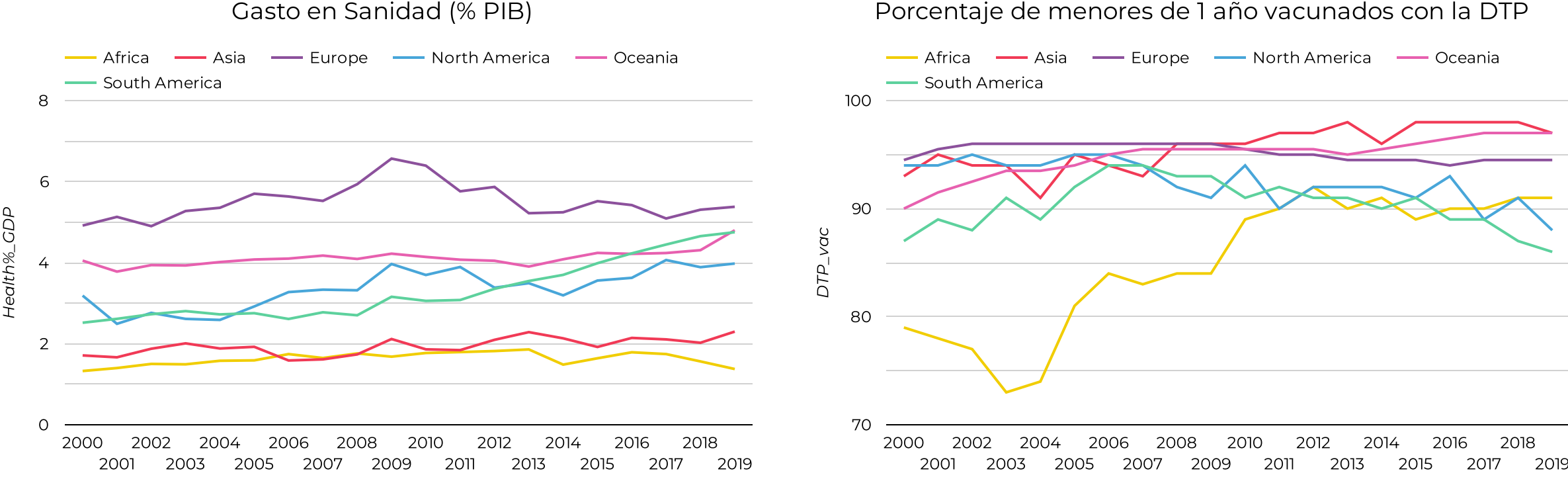
Select Population

KPIs

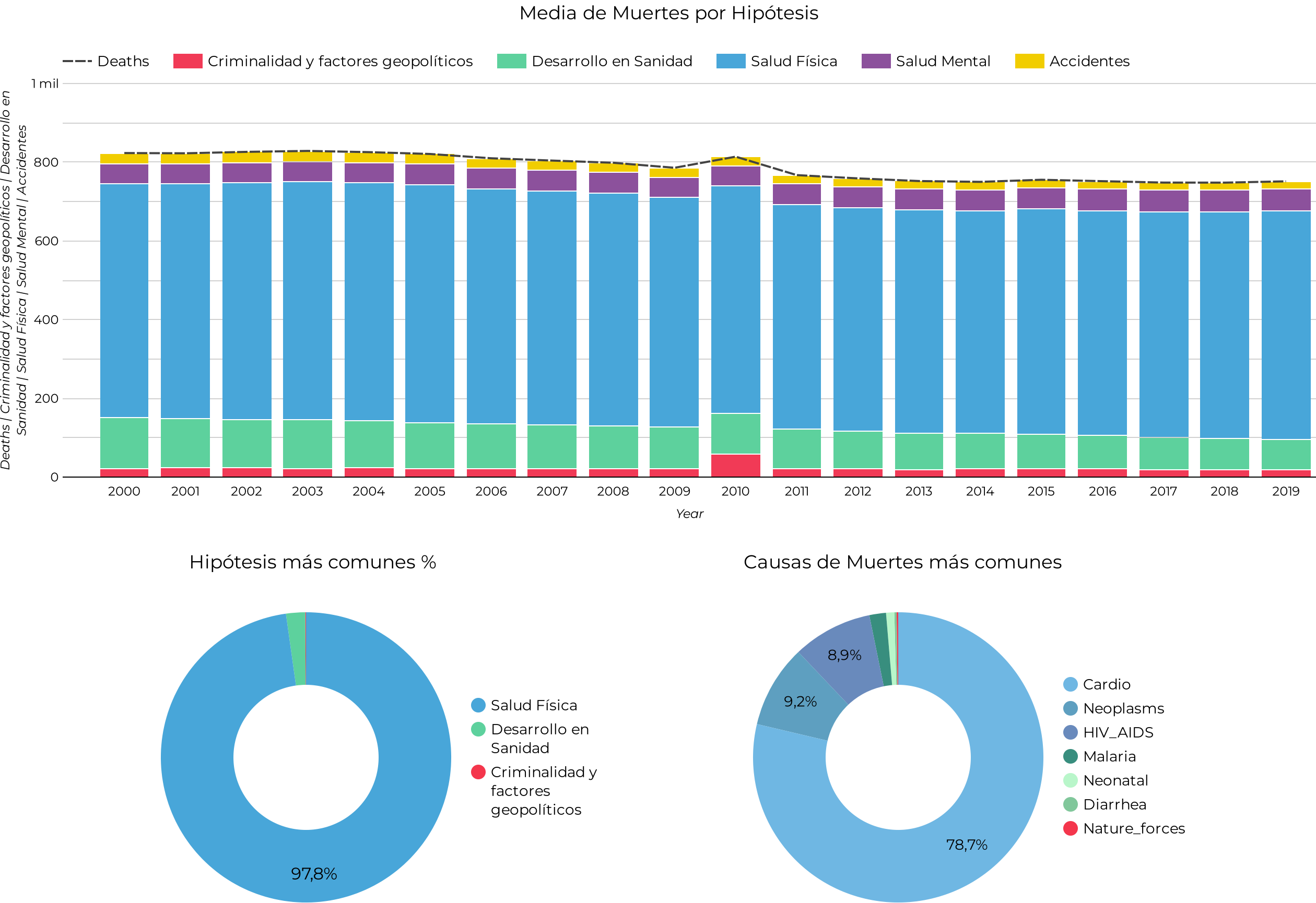


* Los datos son la mediana

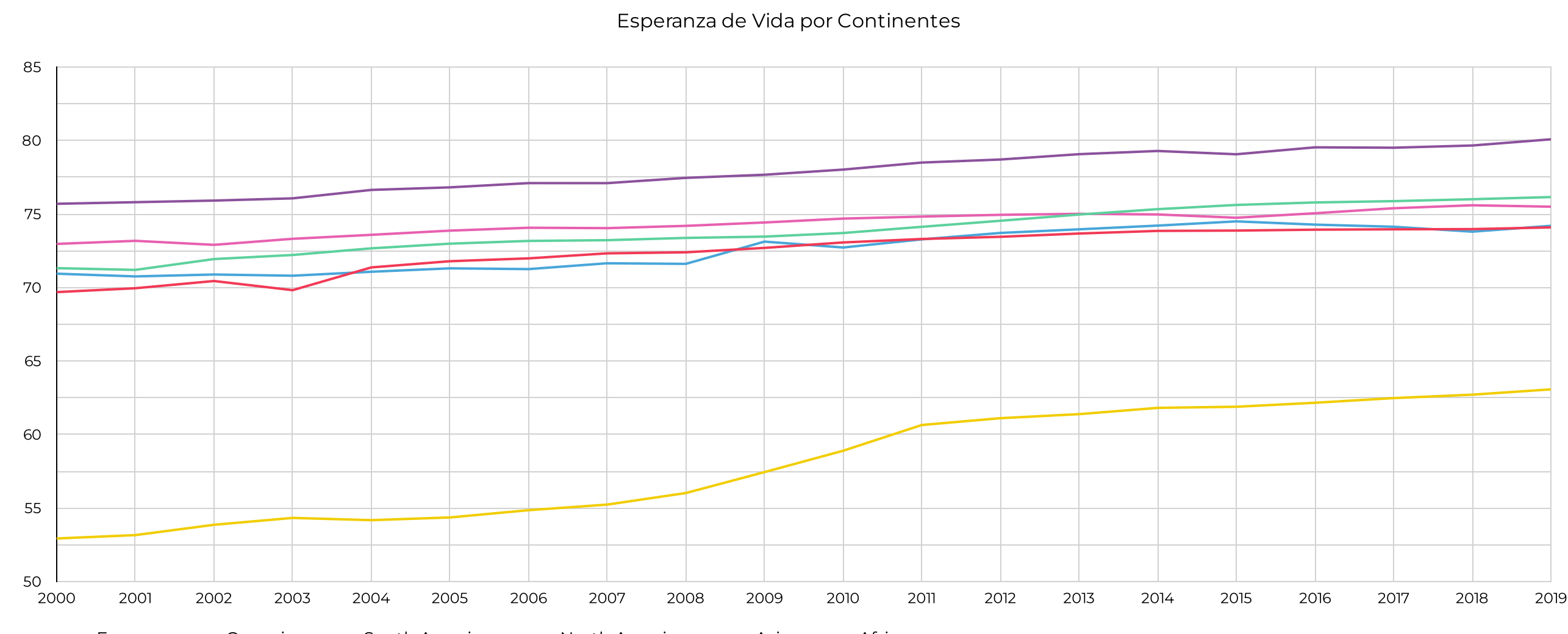
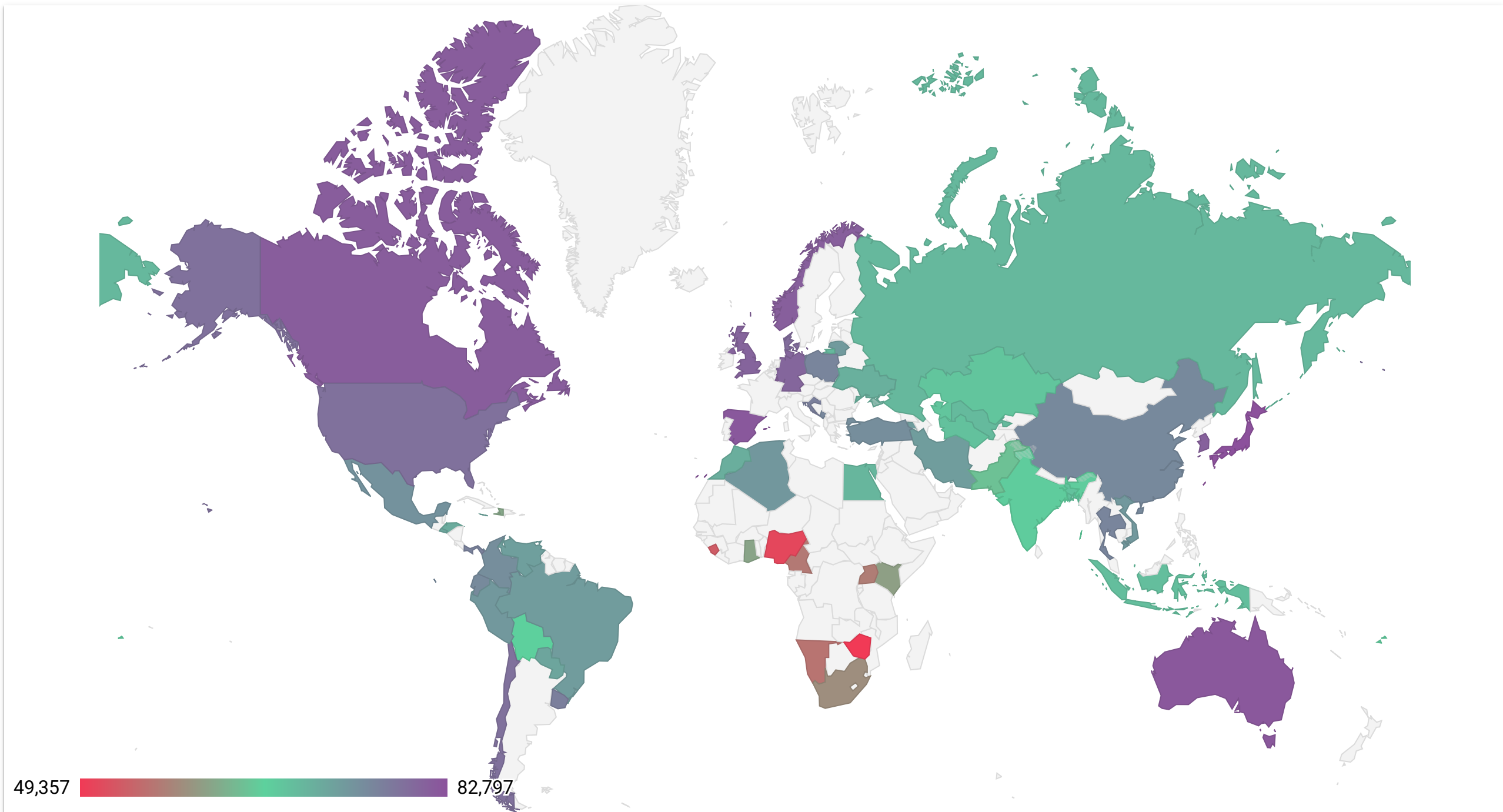
Detalles de Sanidad



Detalles de las Hipótesis



Esperanza de Vida



Resumen general

Cluster	Continent	Region	Country	Life_expectancy	GDP_pc	Health%_GDP
Alta	Asia	East Asia	Japan	82,8	39.409,61	7,35
			Korea, Republic of	82,47	37.245,48	3,76
	Oceania	Australasia	Australia	81,91	48.166,91	6,04
			Luxembourg	80,59	66.694,7	5,24
	Europe	Western Europe	United Kingdom	80,28	39.574,59	7,84
			Germany	80,01	45.850,93	8,16
			Northern Europe	80,95	75.764,23	7,5
		Northern Europe	Denmark	79,1	47.677,08	8,36
			Spain	81,83	34.432,67	6,32
		Southern Europe	Montenegro	76,68	17.391,38	4,88
			Croatia	76,6	21.593,8	5,78
		Eastern Europe	Poland	76,05	22.383,44	4,43
			Canada	81,21	47.053,13	7,27
	North America	North America	United States	78,67	54.983,23	7,89
			Uruguay	76,8	16.593,28	4,82
Media	South America	Atlantic Region	Montenegro	74,15	9.502,36	2,89
			Chile	78,62	19.080,52	3,19
	South America	Southern Cone	Colombia	74,89	11.465,26	4,82
			Brazil	73,07	13.638,24	3,55
		Andean Region	Ecuador	75,31	9.786,4	2,61
			Peru	73,59	9.565,51	2,5
	South America	Andean Region	Bolivia, Plurinational State of	66,35	5.534,17	3,04
			Venezuela, Bolivarian Republic of	72,62	11.647,56	2,83
		Atlantic Region	Paraguay	71,76	9.854,1	2,23
			Korea, Republic of	78,26	30.990,31	2,56
	Asia	East Asia	China	75,47	9.527,31	2,17
			Türkiye	74,85	19.022,9	3,47
	West Asia		Armenia	72,99	8.761,91	1,48
			Iran, Islamic Republic of	72,92	14.480,87	2,2
	Southeast Asia		Thailand	75,99	13.229,06	2,62