

**[TRE-84] [Personal Details] I am able to choose a "Date of Birth" from the future**

Created: 15/Mar/23 4:56 PM - Updated: 29/Mar/23 12:34 PM

Status: In Progress
Project: Project_Raluca
Parent: [TRE-1](#) My Info will have multiple sections. (Epic)
Component/s: None
Affects Version/s: None
Fix Version/s: None

Type: Bug **Priority:** Medium
Reporter: testaremanual25 **Assignee:** Unassigned
Resolution: Unresolved **Votes:** 0
Labels: None
Original Estimate: Not Specified
Remaining Estimate: Not Specified
Time Spent: Not Specified

*Agile***Epic Link:** As a user I want to have a section called "My Info".**Description**

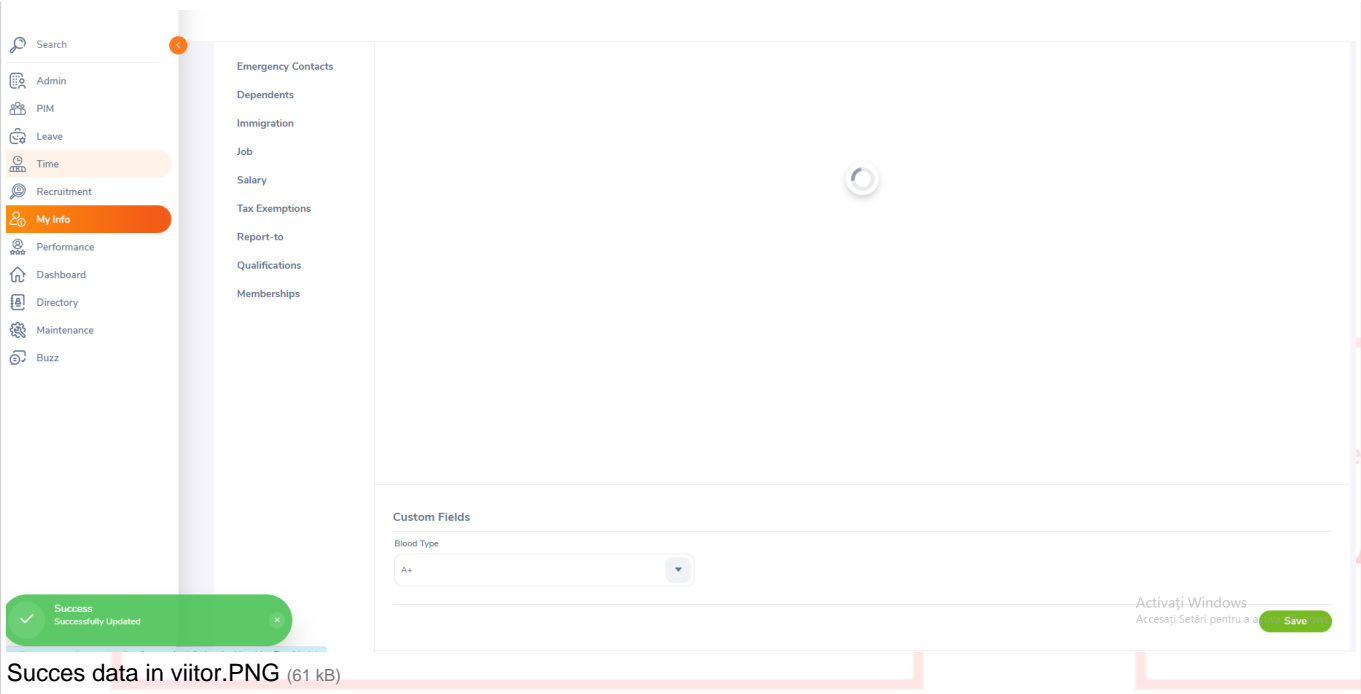
Steps to reproduce:

1. Select "My Info" from the menu
2. Select "Personal Details" from the submenu
3. Go to the "Date of Birth" section and select a date from the future and press "Save" button

Expected results: An error message is displayed

Actual results : A success message is displayed and the birth date is updated

Attachments



Links			
Relates			
relates to	TRE-78	As a user I wan to be able to edit my Personal Details	Backlog
relates to	TRE-83	Verify if you can choose a "Date of birth" from the future	Done





[TRE-82] [Personal Details] When choosing "Other" from the drop-down list from Marital Status, nothing else happens

Created: 15/Mar/23 4:38 PM - Updated: 29/Mar/23 12:35 PM

Status:	Selected for Development
Project:	Project_Raluca
Parent:	TRE-1 My Info will have multiple sections. (Epic)
Component/s:	None
Affects Version/s:	None
Fix Version/s:	None

Type:	Bug	Priority:	Medium
Reporter:	testaremanual25	Assignee:	Unassigned
Resolution:	Unresolved	Votes:	0
Labels:	None		
Original Estimate:	Not Specified		
Remaining Estimate:	Not Specified		
Time Spent:	Not Specified		

Agile

Epic Link: As a user I want to have a section called "My Info".

Description

As an enhancement, when choosing "Other" from the drop-down list from Marital Status, it should let me either choose from another list, either to write myself the marital status

Links

Relates

relates to [TRE-78](#) As a user I wan to be able to edit my Personal Details Backlog

made with Better PDF Exporter for Jira

TRIAL VERSION

made

TRI



[TRE-81] [Personal Details] Under the "Smoker" field there is only "Yes" checkbok

Created: 15/Mar/23 4:33 PM - Updated: 29/Mar/23 12:35 PM

Status: Selected for Development
Project: Proiect_Raluca
Parent: [TRE-1](#) My Info will have multiple sections. (Epic)
Component/s: None
Affects Version/s: None
Fix Version/s: None

Type: Bug
Reporter: testaremanual25
Resolution: Unresolved
Labels: None
Original Estimate: Not Specified
Remaining Estimate: Not Specified
Time Spent: Not Specified
Priority: Medium
Assignee: Unassigned
Votes: 0

Agile

Epic Link: As a user I want to have a section called "My Info".

Description

As an enhancement, please add one more checkbox with "No" under the Smoker section in the Personal Details submenu.

Links

Relates

relates to [TRE-78](#) As a user I wan to be able to edit my Personal Details Backlog



[TRE-42] [JOB] In the "Add Work Shift" submenu, the "Duration per day" is not calculating correctly the working hours

Created: 13/Mar/23 7:25 PM - Updated: 13/Mar/23 7:25 PM

Status:	Backlog		
Project:	Project_Raluca		
Parent:	TRE-8 Admin will have multiple sections (Epic)		
Component/s:	None		
Affects Version/s:	Ver1-Admin_Module		
Fix Version/s:	Ver1-Admin_Module		

Type:	Bug	Priority:	Medium
Reporter:	testaremanual25	Assignee:	Unassigned
Resolution:	Unresolved	Votes:	0
Labels:	None		
Original Estimate:	Not Specified		
Remaining Estimate:	Not Specified		
Time Spent:	Not Specified		

Agile

Epic Link: As a user I want to have a section called "Admin".

Description

Steps to reproduce:

1. Navigate to "Admin" from the menu bar
2. Navigate to "Job -Work Shifts" submenu
3. Press the "+Add" button
4. Below the "Working hours" section, choose 10 AM as the "From" time and 5.30 PM as "To" time

Expected results:

"Duration Per Day" is showing 7.30

Actual results:

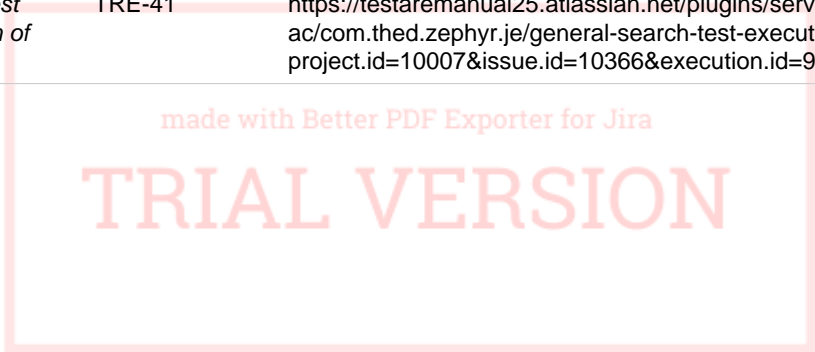
"Duration Per Day" is showing 7.50

Attachments

The screenshot shows the OrangeHRM Admin interface. The top navigation bar is orange and contains the 'Admin' title and a user profile for 'Virendra Kazzuryan'. Below the navigation bar, there are tabs for 'User Management', 'Job', 'Organization', 'Qualifications', 'Nationalities', 'Corporate Branding', and 'Configuration'. The 'Job' tab is selected. On the left, there is a sidebar with icons for various HR functions: Search, Admin, PIM, Leave, Time, Recruitment, My Info, Performance, Dashboard, Directory, Maintenance, and Buzz. The main content area displays the 'Add Work Shift' form. The form has a 'Shift Name' field with the value 'Work'. Below it, the 'Working Hours' section shows 'From' as '10:00 AM' and 'To' as '05:30 PM'. The 'Duration Per Day' is calculated as '7.50'. There is an 'Assigned Employees' field with a placeholder 'Type for hints...'. At the bottom right, there are 'Cancel' and 'Save' buttons.

bug calcul ore lucru.PNG (86 kB)

Links			
Relates			
relates to	TRE-41	Verify if "Duration per day" calculates correctly the working hours	Done
relates to	TRE-23	As a user I want to be able to define Work Shifts.	Backlog
relates to	TRE-41	Verify if "Duration per day" calculates correctly the working hours	Done
Web Link			
Affects test execution of	TRE-41	https://testaremanual25.atlassian.net/plugins/servlet/ac/com.thed.zephyr.je/general-search-test-executions?project.id=10007&issue.id=10366&execution.id=93756df3-9ea7-4208-a8fa-89c1b5f15ac4	





[TRE-40] [JOB] In the "Add Work Shift" submenu, the "Shift Name" field is not marked as required

Created: 13/Mar/23 5:05 PM - Updated: 13/Mar/23 6:57 PM

Status:	Backlog
Project:	Proiect_Raluca
Parent:	TRE-8 Admin will have multiple sections (Epic)
Component/s:	None
Affects Version/s:	Ver1-Admin_Module
Fix Version/s:	Ver1-Admin_Module

Type:	Bug	Priority:	Medium
Reporter:	testaremanual25	Assignee:	Unassigned
Resolution:	Unresolved	Votes:	0
Labels:	None		
Original Estimate:	Not Specified		
Remaining Estimate:	Not Specified		
Time Spent:	Not Specified		

Agile

Epic Link: As a user I want to have a section called "Admin".

Description

Steps to reproduce:

1. Navigate to "Admin" from the menu bar
2. Navigate to "Job -Work Shifts" submenu
3. Visually check the correctness of labels on the page
4. Press the "+Add" button
5. Visually check the correctness of labels on the page

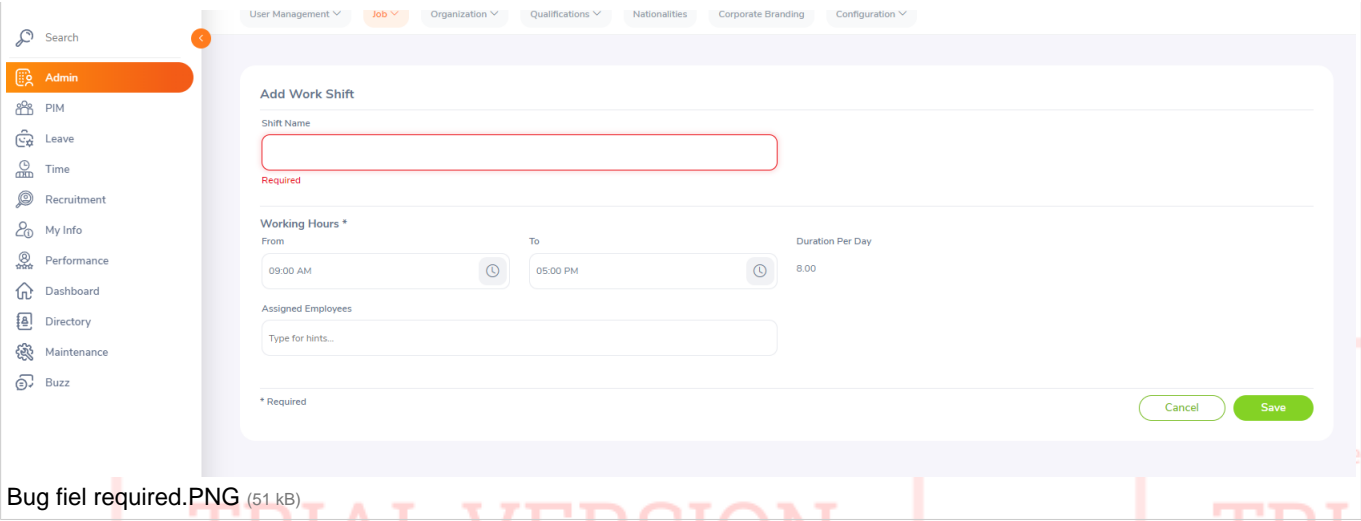
Expected results:

The labels are correctly placed, marked and spelled

Actual results:

The "Shift Name" field is not marked as required

Attachments



Bug fiel required.PNG (51 kB)

Links

Relates

relates to	TRE-39	Check if the labels are correct in the Work Shifts page	Done
relates to	TRE-23	As a user I want to be able to define Work Shifts.	Backlog

Web Link

Affects test execution of	TRE-39	https://testaremanual25.atlassian.net/plugins/servlet/ac/com.thed.zephyr.je/general-search-test-executions?project.id=10007&issue.id=10364&execution.id=ec236c77-5858-4bcf-9848-62343ad395e5
---------------------------	--------	---

**[TRE-38] [User Management] I am not able to search users with status "Disabled"**

Created: 12/Mar/23 2:33 PM - Updated: 29/Mar/23 12:34 PM - Resolved: 29/Mar/23 12:34 PM

Status:	Done
Project:	Proiect_Raluca
Parent:	TRE-8 Admin will have multiple sections (Epic)
Component/s:	None
Affects Version/s:	Ver1-Admin_Module
Fix Version/s:	Ver1-Admin_Module

Type:	Bug	Priority:	Medium
Reporter:	testaremanual25	Assignee:	Unassigned
Resolution:	Done	Votes:	0
Labels:	None		
Original Estimate:	Not Specified		
Remaining Estimate:	Not Specified		
Time Spent:	Not Specified		

*Agile***Epic Link:** As a user I want to have a section called "Admin".**Description**

Steps to reproduce:

1. Navigate to "Admin" from the menu bar
2. Navigate to "User Management- Users" submenu
3. Click on the Status dropdown and choose from the list "Disabled"
4. Click "Search" button

Expected results:

Users with Status "Disabled" appears under the "Records Found" area

Actual results:

An error message is shown and the users with Status "Disabled" does not appear under the "Records Found" area

Links**Relates**

<i>relates to</i>	TRE-37	Verify if you can search a user by his Status - Disabled	Done
<i>relates to</i>	TRE-12	As a user I want to be able to search a system user, by multiple fields	In Progress

Web Link

<i>Affects test execution of</i>	TRE-37	https://testaremanual25.atlassian.net/plugins/servlet/ac/com.thed.zephyr.je/general-search-test-executions?project.id=10007&issue.id=10284&execution.id=fe6baa51-2a2b-4965-84af-6d78ac6e9417
----------------------------------	--------	---



[TRE-36] [User Management] - When adding a new user I am not able to choose ESS Supervisor user role

Created: 08/Mar/23 12:58 PM - Updated: 29/Mar/23 12:34 PM - Resolved: 29/Mar/23 12:34 PM

Status:	Done		
Project:	Project_Raluca		
Parent:	TRE-8 Admin will have multiple sections (Epic)		
Component/s:	None		
Affects Version/s:	Ver1-Admin_Module		
Fix Version/s:	Ver1-Admin_Module		

Type:	Bug	Priority:	Medium
Reporter:	testaremanual25	Assignee:	Unassigned
Resolution:	Done	Votes:	0
Labels:	None		
Original Estimate:	Not Specified		
Remaining Estimate:	Not Specified		
Time Spent:	Not Specified		

Agile

Epic Link: As a user I want to have a section called "Admin".

Description

Steps to reproduce:

1. Navigate to "Admin" from the menu bar
2. Navigate to "User Management" submenu
3. Click on the "+Add" button
4. Click on the User Role dropdown and choose from the list ESS Supervisor


Expected results:

Am am able to select the ESS Supervisor from the dropdown list and it appears on the "User Role" Field after selected

Actual results:

The ESS Supervisor does not exist in the dropdown list

Attachments



Search

Admin

PIM

Leave

Time

Recruitment

My Info

Performance

Dashboard

Directory

Maintenance

Buzz

Admin

User Management

Job

Organization

Qualifications

Nationalities

Corporate Branding

Configuration

Add User

User Role*

-- Select --

-- Select --

Admin

ESS

Employee Name*

Type for hints...

Username*

Admin

Already exists

Confirm Password*

Password*

Weak

Your password must contain a lower-case letter, an upper-case letter, a digit and a special character. Try a different password

For a strong password, please use a hard to guess combination of text with upper and lower case characters, symbols and numbers

* Required

Cancel

Save

Bug ESS add.PNG (143 kB)

Links			
Relates			
relates to	TRE-28	Verify if you can add an user that has ESS-Supervisor role	Done
relates to	TRE-9	As a HR Admin user I want to be able to Add Users	In Progress
Blocks			
blocks	TRE-28	Verify if you can add an user that has ESS-Supervisor role	Done
Web Link			
Affects test execution of	TRE-28	https://testaremanual25.atlassian.net/plugins/servlet/ac/com.thed.zephyr.je/general-search-test-executions?project.id=10007&issue.id=10178&execution.id=88fdbcb4c-7dfa-4956-8f1b-67943d955024	





[TRE-32] [User Management] - When pressing the sorting button, the "Descending" text is written incorrect

Created: 07/Mar/23 11:56 AM - Updated: 29/Mar/23 12:34 PM - Resolved: 29/Mar/23 12:34 PM

Status: Done
Project: Proiect_Raluca
Parent: [TRE-8](#) Admin will have multiple sections (Epic)
Component/s: None
Affects Version/s: Ver1-Admin_Module
Fix Version/s: Ver1-Admin_Module

Type:	Bug	Priority:	Medium
Reporter:	testaremanual25	Assignee:	Unassigned
Resolution:	Done	Votes:	0
Labels:	None		
Original Estimate:	Not Specified		
Remaining Estimate:	Not Specified		
Time Spent:	Not Specified		

Agile

Epic Link: As a user I want to have a section called "Admin".

Description

Steps to reproduce

1. Navigate to "Admin" submenu
2. Navigate to "User Management" submenu
3. Press the sort icon next the Username column, under the Records Found section, and choose Descending
4. Verify if the list of users is sorted alphabetically Descending

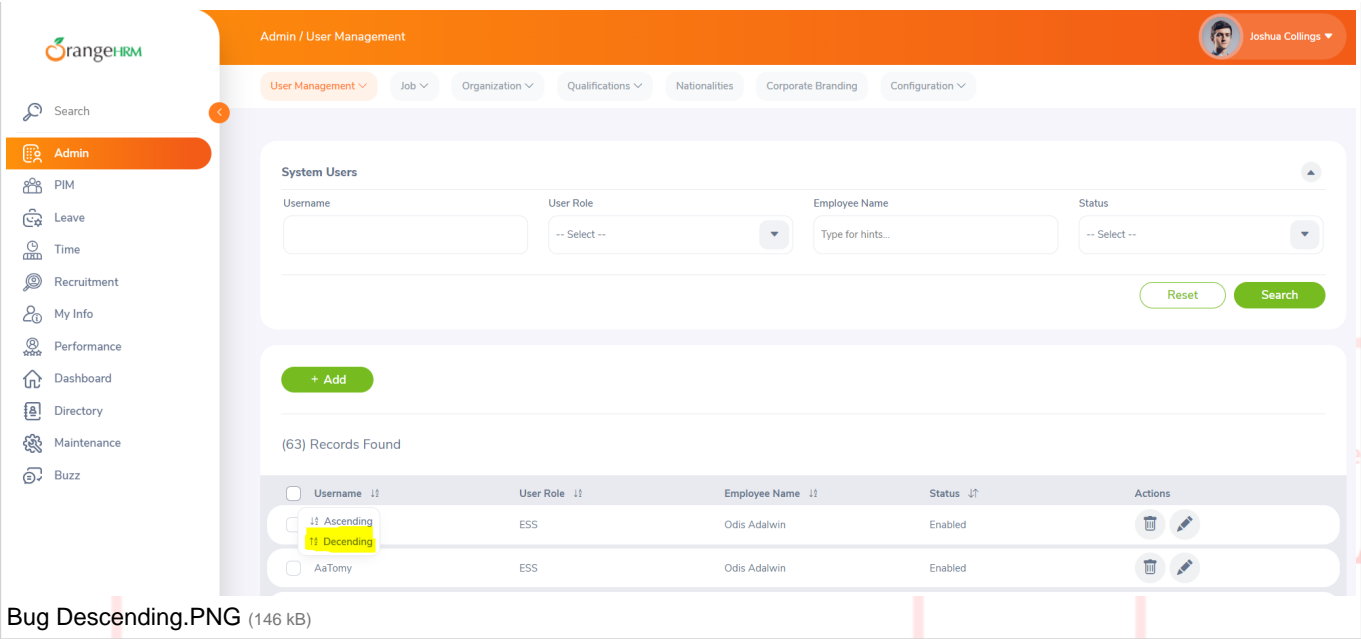
Expected results:

When pressing the sort icon you can choose from the options Ascending and Descending. After pressing Descending, the list is Descending sorted alphabetically

Actual results:

When pressing the sort icon you can choose from the options Ascending and **Decending**

Attachments



Links

Relates

relates to	TRE-31	Verify if you can sort the Username column Descending	Done
relates to	TRE-34	As a user I want to be able to manage the search results of a system user	In Progress

Web Link

Affects test execution of	TRE-31	https://testaremanual25.atlassian.net/plugins/servlet/ac/com.thed.zephyr.je/general-search-test-executions?project.id=10007&issue.id=10238&execution.id=de981764-8078-45cf-989b-3ac669951814	
---------------------------	--------	---	--





[TRE-7] [Assigned Dependents] - "Date of Birth" value, for a newly created dependents, can be in the future

Created: 28/Feb/23 8:18 PM - Updated: 06/Mar/23 11:11 AM - Resolved: 06/Mar/23 11:11 AM

Status: Done
Project: Project_Raluca
Parent: [TRE-1](#) My Info will have multiple sections. (Epic)
Component/s: None
Affects Version/s: Version1-AddDependents
Fix Version/s: Version1-AddDependents

Type: Bug
Reporter: testaremanual25
Resolution: Done
Labels: None
Original Estimate: Not Specified
Remaining Estimate: Not Specified
Time Spent: Not Specified
Priority: Medium
Assignee: Unassigned
Votes: 0

Agile

Epic Link: As a user I want to have a section called "My Info".

Description

Steps to reproduce:

- 1.Navigate to "My Info" submenu
- 2.Navigate to "Dependents" submenu
- 3.Click on "+Add" button from Assigned Dependents section
- 4.Fill in with a valid value for "Name" field
- 5.Select "Child" from "Relationship" dropdown
- 6.For "Date of Birth" select an invalid date in the future
- 7.Click on "Save" Button

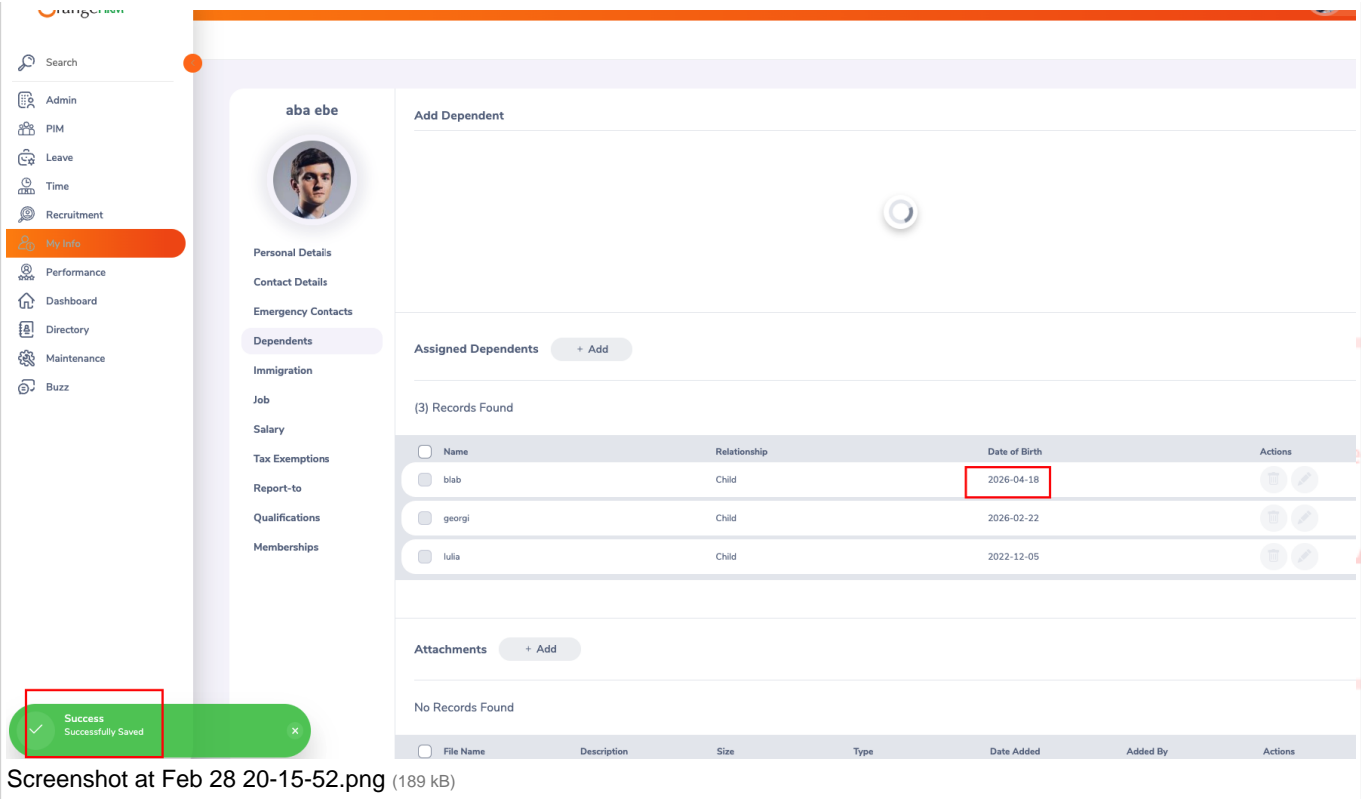
Expected Results:

An warning message is displayed that the date can not be in the future, and the new dependent is not created

Actual results:

The dependent is successfully created and displayed in the table

Attachments



Links

Relates

relates to	TRE-6	Verify that a dependent can be added by filling a date in the future	Done
relates to	TRE-2	As a user I want to be able to assign dependents.	Done

Web Link

Affects test execution of	TRE-6	https://testaremanual25.atlassian.net/plugins/servlet/ac/com.thed.zephyr.je/general-search-test-executions?project.id=10007&issue.id=10019&execution.id=5eba1bbf-8c53-40aa-aeb0-e3c0113fc5f4
---------------------------	-------	---

