

HR ANALYTICS DASHBOARD

Department

Human Resources

Research & Development

Sales

Count Of Employee

767

Attrition

140

Attrition Rate

18.3%

Average Age

36

Average Salary

5.5K

Average Years

5

Attrition By Age

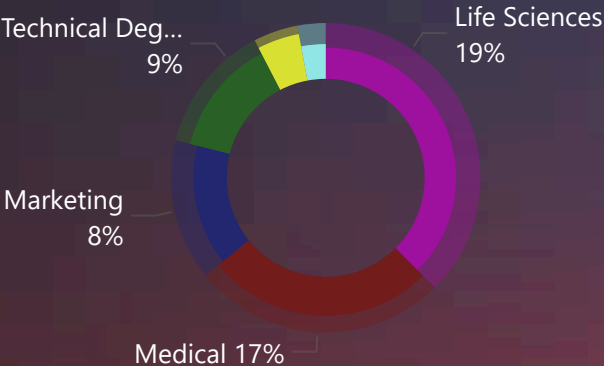
Male

140

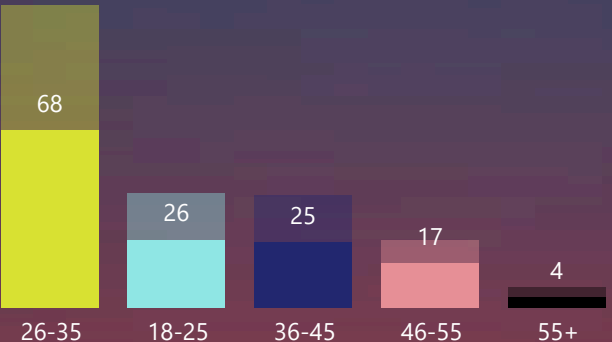
Fe...

79

Attrition By Education



Attrition By Age

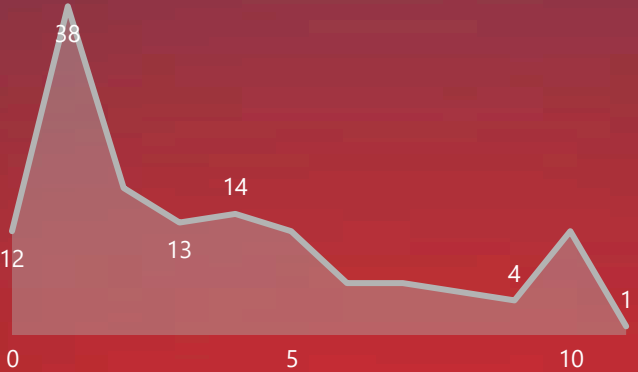


| JobRole | 1 | 2 | 3 | 4 | Total |
|---------------------------|----|----|----|----|-------|
| Healthcare Representative | 2 | 0 | 1 | 0 | 3 |
| Human Resources | 3 | 0 | 1 | 1 | 5 |
| Laboratory Technician | 12 | 6 | 18 | 10 | 46 |
| Manager | 1 | 1 | 1 | 0 | 3 |
| Manufacturing Director | 1 | 1 | 3 | 1 | 6 |
| Research Director | 0 | 0 | 0 | 0 | 0 |
| Research Scientist | 9 | 4 | 9 | 8 | 30 |
| Sales Executive | 8 | 5 | 8 | 9 | 30 |
| Sales Representative | 6 | 4 | 3 | 4 | 17 |
| Total | 42 | 21 | 44 | 33 | 140 |

Attrition By Salary Slab



Attrition By Years At Company



Attrition By Job Role

