

Firm's Workforce Dashboard

Count of Employee
920

Count of Employee
127

Attrition_Rate
13.8%

Average Emp_Age
37

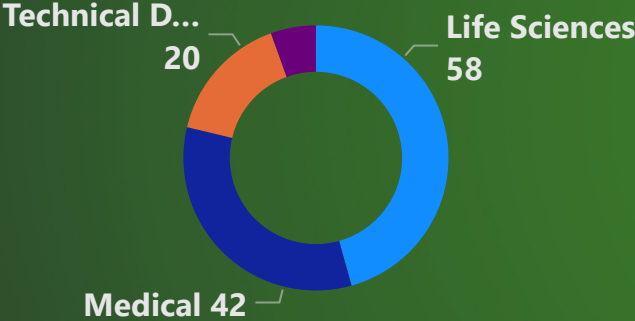
Average Salary
6.31K

Avg_Years
7

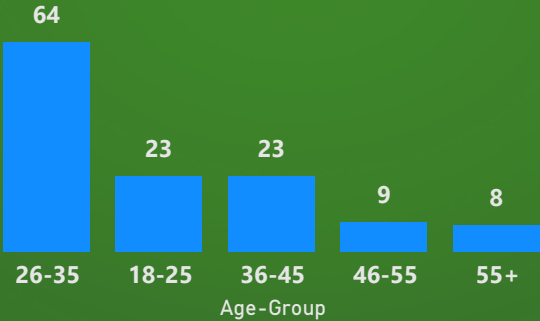
Male Vs Female	
Male	Fe...
84	36

Human Resources	Research & Development	Sales
-----------------	------------------------	-------

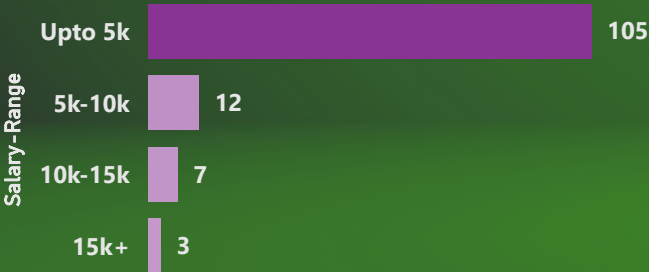
Attrition Vs Education



Attrition Vs Age



Attrition Vs Salary



Attrition Vs YearsAtComp



JobRole	1	2	3	4	Total
Healthcare Representative	2	2	1	4	9
Laboratory Technician	18	8	21	13	60
Manager	1	1	1	0	3
Manufacturing Director	2	2	3	2	9
Research Director	0	1	1	0	2
Research Scientist	11	10	14	9	44
Total	34	24	41	28	127

Attrition Vs Salary

