

## Credit Card Transaction Report

Revenue

1M

Total Interst

882K

Amount

154K

Count

13K

Q1

711.43M

week\_start\_date

26 February 2023

Blue

Gold

Platinum

Silver

M

100

F

95

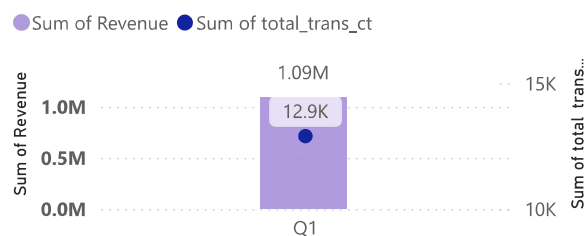
High

Low

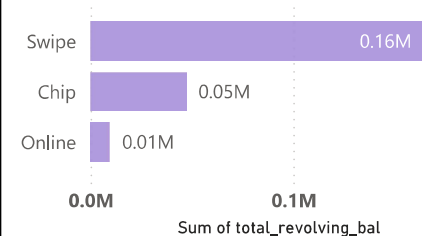
Mid

card_category	Sum of Revenue	Sum of total_trans_amt	Sum of interest_earned
Blue	881599	704844	123935
Gold	55757	44595	10002
Platinum	47358	40405	6328
Silver	108788	92017	13621
<b>Total</b>	<b>1093502</b>	<b>881861</b>	<b>153886</b>

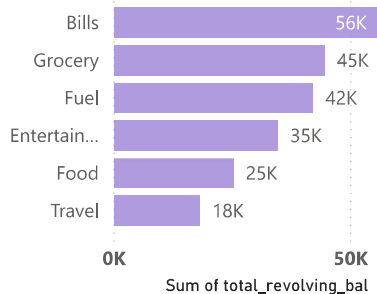
Sum of Revenue and Sum of total\_trans\_ct by qtr



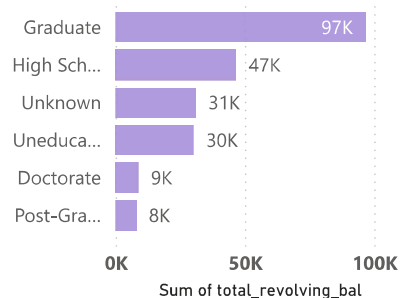
Sum of total\_revolving\_bal by use\_chip



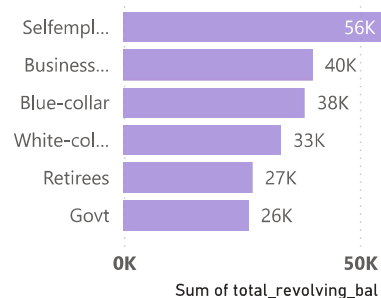
Sum of total\_revolving\_bal by exp\_type



Sum of total\_revolving\_bal by education\_level



Sum of total\_revolving\_bal by customer\_job



Sum of total\_revolving\_bal by card\_category

