

Credit Card Transaction Report

Revenue

56.5M

Total Transaction

45.5M

Total Interest

8.0M

Count

667.2K

card_category Sum of Revenue Sum of total_trans_amt Sum of interest_earned

Blue 47188612 37840749 6614173

Gold 25333682 2091362 384755

Platinum 1135608 953314 161629

Silver 5659109 4647596 821923

Total 56517011 45533021 7982480

Q4

Q3

Q2

Q1

week_start_date

All

F

M

Gold

Silver

Blue

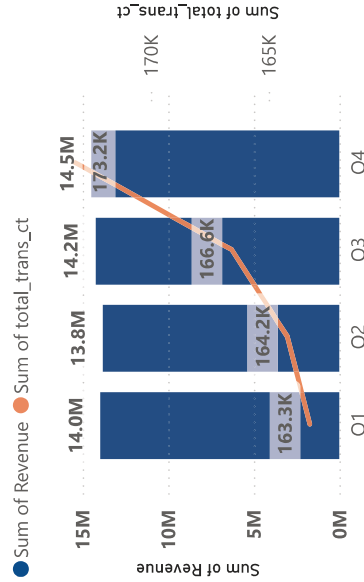
Platin...

Low

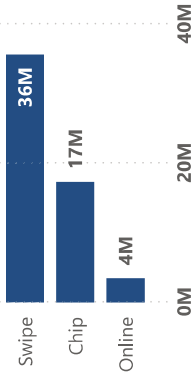
Med

High

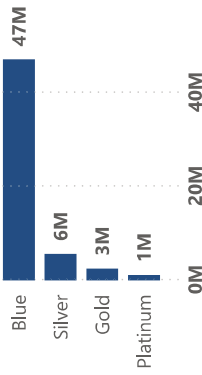
Revenue and Total Trans Count



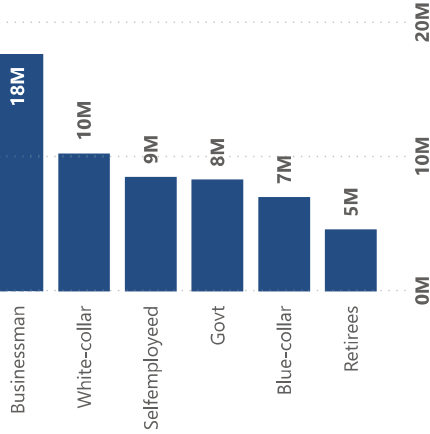
Revenue by Card Chip Type



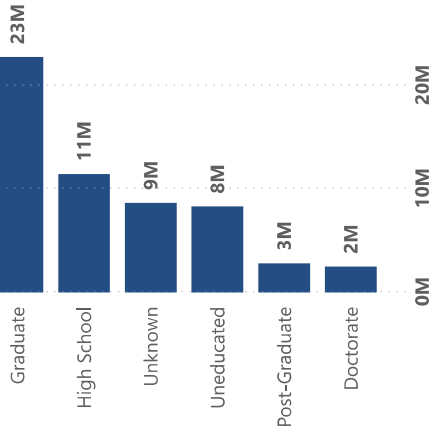
Revenue by Card Category Type



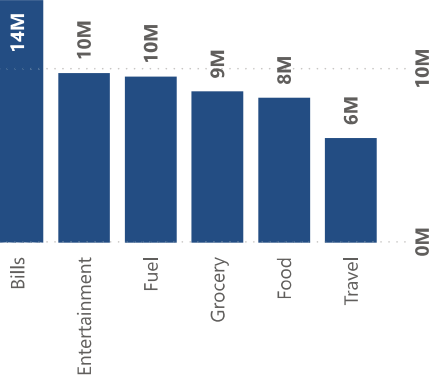
Revenue by Customer Job Type



Revenue by Education Type



Revenue by Expenditure Type



Credit Card Customer Report

Revenue

56.5M

Total Transaction

45.5M

Total Income

587.6M

CSS

3.19

week_start_date

All

Q4

Q3

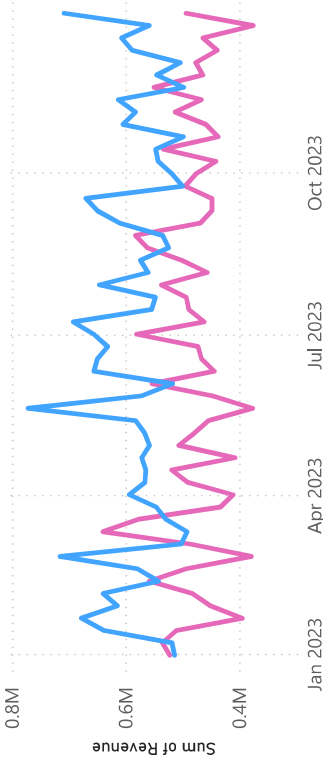
Q2

Q1

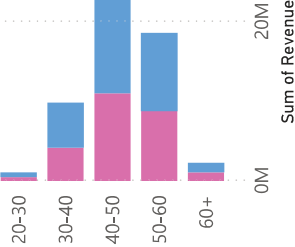


customer_job	Sum of Revenue	Sum of income	Sum of interest_earned
Blue-collar	7040606	73516911	967751
Businessman	17697472	190350431	2584602
Govt	8335534	90834727	1182231
Retirees	4617448	49619308	641692
Selfemployed	8542826	77659931	1141510
Total	56517011	587599783	7982480

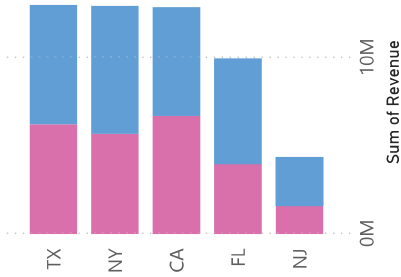
Revenue by Week



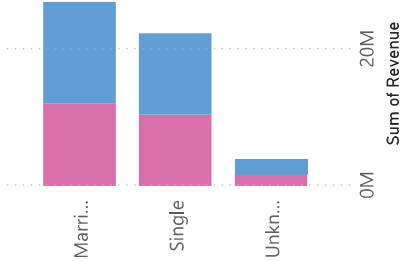
Age Group



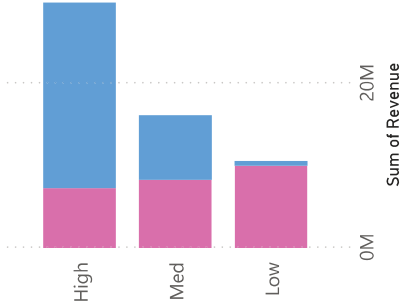
Top 5 States



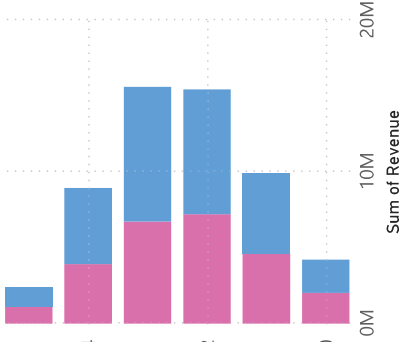
Marital Status



Income Group



Dependent Group



Education Group

