



# HR ANALYSIS DASHBOARD

Human Resources

Research & Developm...

Sales

Count of Employee

1416

Attrition

1416

AttritionRate

1

Avg Age

37

Avg Salary

6.5K

Avg years

7.0

## Attrition By Age

Male

Female

765

497

## Attrition By Education

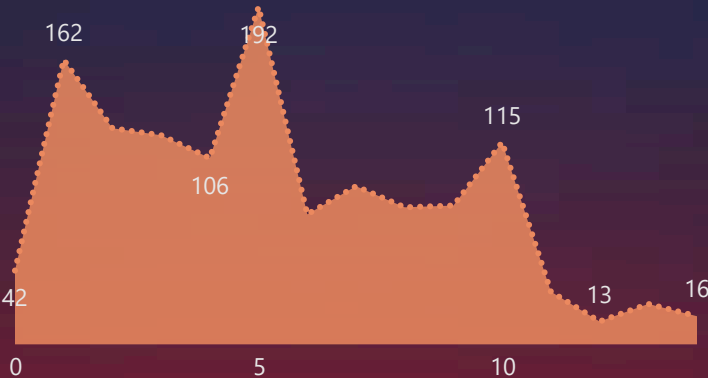
Technical Degree  
9%

Marketing  
11%

Medical 31%

Life Sciences  
41%

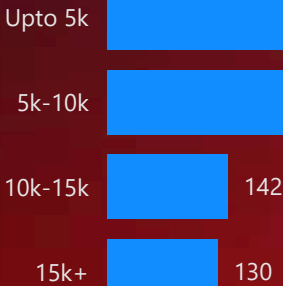
## Attrition By Age



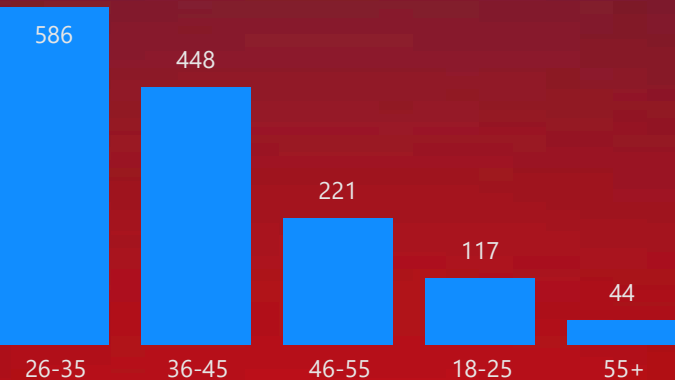
## Job Satisfaction

| JobRole                   | 1   | 2   | 3   | 4   | Total |
|---------------------------|-----|-----|-----|-----|-------|
| Sales Representative      | 12  | 21  | 28  | 22  | 83    |
| Sales Executive           | 67  | 53  | 89  | 106 | 315   |
| Research Scientist        | 49  | 49  | 87  | 90  | 275   |
| Research Director         | 14  | 15  | 26  | 22  | 77    |
| Manufacturing Director    | 26  | 32  | 44  | 37  | 139   |
| Manager                   | 20  | 21  | 26  | 33  | 100   |
| Laboratory Technician     | 51  | 48  | 73  | 77  | 249   |
| Human Resources           | 10  | 16  | 13  | 12  | 51    |
| Healthcare Representative | 26  | 19  | 41  | 41  | 127   |
| Total                     | 275 | 274 | 427 | 440 | 1416  |

## Attrition By Age



## Attrition By Age



## Attrition By Age

