



Username

Password

[Log In](#)

☐ Remember me

[Forgot Your Password?](#) [Use Custom Domain](#)

Not a customer? [Try for Free](#)

© 2023 Salesforce, Inc. All rights reserved. | [Privacy](#)

Sell, market, and service with the world's #1 CRM.

Welcome to the Salesforce Customer Success Platform. Our new Lightning Platform gives you the fastest, most complete way to put your customers at the centre of everything you do.

[WATCH DEMOS](#)

[FREE TRIAL](#)



Is this warm enough to ski in?



Yes, it's good down to -10 F



Service

Marketing

A special gift from NTO!

20% OFF
site-wide for loyal customers

Sales


Jay Sharma

Loyalty Member

Ramesh-2003/CRMObject Manager | SalesforceHome | Salesforce

thanthaipaiyargovernmentart-dev-ed.develop.lightning.force.com/lightning/setup/SetupOneHome/home

Paused



Search Setup

Setup

Home

Object Manager

Quick Find

Setup Home

Service Setup Assistant

Multi-Factor Authentication Assistant

Release Updates

Lightning Experience Transition Assistant

Salesforce Mobile App

Lightning Usage

Optimizer

ADMINISTRATION

Users

Data


Email

PLATFORM TOOLS

SETUP

Home


Create



Get Started with Einstein Bots

Launch an AI-powered bot to automate your digital connections.


Get Started



Mobile Publisher

Use the Mobile Publisher to create your own branded mobile app.

Learn More



Real-time Collaborative Docs

Transform productivity with collaborative docs, spreadsheets, and slides inside Salesforce.


Get Started

Most Recently Used

10 items

NAME	TYPE	OBJECT
------	------	--------

Type here to search



ENG

NAME	TYPE	OBJECT
Book	Custom Object Definition	
RAMESHKUMAR PERIYASAMY	User	
phone number	Custom Field Definition	Passport
Location	Custom Field Definition	Passport
permanent address	Custom Field Definition	Passport
Passport Number	Custom Field Definition	Passport
date & time	Custom Field Definition	Passport
Travel place	Custom Field Definition	Passport
E mail	Custom Field Definition	Passport
passport vaildate &time	Custom Field Definition	Passport

Ramesh-2003/CRMObject Manager | SalesforcePassport | Salesforce

thanthaipaiyargovernmentart-dev-ed.develop.lightning.force.com/lightning/setup/ObjectManager/0112w000003jtjs/edit?address=%2F0112w000003jt...

Search Setup

SetupHomeObject Manager

SETUP > OBJECT MANAGER

Passport

DetailsFields & RelationshipsPage LayoutsLightning Record PagesButtons, Links, and ActionsCompact LayoutsField SetsObject LimitsRecord TypesRelated Lookup Filters

Context-Sensitive Help Setting

☒ Open the standard Salesforce.com Help & Training window
☐ Open a window using a Visualforce page

Content Name--None--

Enter Record Name Label and Format

The Record Name appears in page layouts, key lists, related lists, lookups, and search results. For example, the Record Name for Account is "Account Name" and for Case it is "Case Number". Note that the Record Name field is always called "Name" when referenced via the API.

Record Namefull NameExample: Account Name

Data TypeText

Optional Features

☒ Allow Reports
☐ Allow Activities
☐ Track Field History
☐ Allow in Chatter Groups
☐ Enable Licensing

Object Classification

Type here to search

Ramesh-2003/CRMObject Manager | SalesforcePassport | Salesforce

thanthaipaiyargovernmentart-dev-ed.develop.lightning.force.com/lightning/setup/ObjectManager/0112w000003jtjs/edit?address=%2F0112w000003jt...

Search Setup

SetupHomeObject Manager

SETUP > OBJECT MANAGER

Passport

Details

Fields & Relationships

Page Layouts

Lightning Record Pages

Buttons, Links, and Actions

Compact Layouts

Field Sets

Object Limits

Record Types

Related Lookup Filters

☐ Show in Chatter Groups

☐ Enable Licensing

Object Classification

When these settings are enabled, this object is classified as an Enterprise Application object. When these settings are disabled, this object is classified as a Light Application object. [Learn more.](#)

☐ Allow Sharing

☐ Allow Bulk API Access

☐ Allow Streaming API Access

Deployment Status

[What is this?](#)

☐ In Development

☒ Deployed

Search Status

When this setting is enabled, your users can find records of this object type when they search. [Learn more.](#)

☒ Allow Search

SaveSave & NewCancel

Type here to search

ENG

Ramesh-2003/CRM

Object Manager | Salesforce

Home | Salesforce

+

thanthaipaiyargovernmentart-dev-ed.develop.lightning.force.com/lightning/setup/CustomTabs/home

Paused

Search Setup

Star Plus Help Settings Notifications Profile

Setup

Home

Object Manager

Quick Find

Setup Home

Service Setup Assistant

Multi-Factor Authentication Assistant

Release Updates

Lightning Experience Transition Assistant

Salesforce Mobile App

Lightning Usage

Optimizer

ADMINISTRATION

> Users

> Data

> Email

PLATFORM TOOLS

SETUP

Custom Tabs

Custom Object tabs look and behave like the standard tabs provided with Salesforce. Web tabs allow you to embed external web applications and content within the Salesforce window. Visualforce tabs allow you to embed Visualforce pages. Lightning Component tabs allow you to add Lightning components to the navigation menu in Lightning Experience and the mobile app. Lightning Page tabs allow you to add Lightning Pages to Lightning Experience and the mobile app.

Custom Object Tabs

New What Is This?

Action	Label	Tab Style	Description
Edit Del	Books	Books	A book is a short summary of a books story or content that ius designed to hook a reader and lead to s sales. books is read very intraest fully
Edit Del	customers	Train	Train a group vehicles that travel on a track and are connected to each other and usually to an engine. ac track, smooth moving and non stop.
Edit Del	customers	Cell phone	A mobile phone is a tele communication, and is a wireless handheld device that allow user to make and recive calls.
Edit Del	Passports	Airplane	
Edit Del	Properties	Building	A building is an enclosed structure with a roof and wells standing more or less permanently in one place . bed room small size 10x10 , kitchan 2.50x3.50, badroom 3.00x4.00
Edit Del	Rentals	Car	Acar or automobile is a motor with wheels . maruti zen model , sales rate 25 laksh

Web Tabs

New What Is This?

Type here to search

ENG

Ramesh-2003/CRMObject Manager | SalesforceObject Manager | Salesforce

thanthaipaiyargovernmentart-dev-ed.develop.lightning.force.com/lightning/setup/ObjectManager/home

Paused

Search Setup

StarShareHelpSettingsNotifications

SetupHomeObject Manager

SETUP

Object Manager

1 Items, Sorted by Label

pass

Schema Builder

Create

LABEL	API NAME	TYPE	DESCRIPTION	LAST MODIFIED	DEPLOYED
Passport	Passport__c	Custom Object		3/28/2023	✓

Type here to search

Ramesh-2003/CRMObject Manager | SalesforcePassport | Salesforce

thanthaipaiyargovernmentart-dev-ed.develop.lightning.force.com/lightning/setup/ObjectManager/0112w000003jtjs/FieldsAndRelationships/view

Search Setup

SetupHomeObject Manager

SETUP > OBJECT MANAGER

Passport

Details

Fields & Relationships

Page Layouts

Lightning Record Pages

Buttons, Links, and Actions

Compact Layouts

Field Sets

Object Limits

Record Types

Related Lookup Filters

Fields & Relationships

12 Items, Sorted by Field Label

Quick Find

NewDeleted FieldsField DependenciesSet History Tracking

FIELD LABEL	FIELD NAME	DATA TYPE	CONTROLLING FIELD	INDEXED
Created By	CreatedById	Lookup(User)		
date & time	date_time__c	Date/Time		
E mail	E_mail__c	Email		
full Name	Name	Text(80)		✓
Last Modified By	LastModifiedById	Lookup(User)		
Location	Location__c	Phone		
Owner	OwnerId	Lookup(User,Group)		✓

Type here to search

Type here to search

12 Items, Sorted by Field Label

Set History Tracking

Location	Location__c	Phone	
Owner	OwnerId	Lookup(User,Group)	✓
Passport Number	Passport_Number__c	Number(18, 0)	
passport vaildate &time	passport_vaildate_time__c	Date/Time	
permanent address	permanent_address__c	Text(18)	
phone number	X9600875142__c	Number(18, 0)	
Travel place	Travel_place__c	Long Text Area(32768)	

Object Manager

1 Items, Sorted by Label

LABEL	API NAME	TYPE	DESCRIPTION	LAST MODIFIED	DEPLOYED
visa	visa__c	Custom Object		3/28/2023	✓

Ramesh-2003/CRMObject Manager | Salesforcevisa | Salesforce

thanthaipaiyargovernmentart-dev-ed.develop.lightning.force.com/lightning/setup/ObjectManager/0112w000003jxBi/FieldsAndRelationships/view

Search Setup

SetupHomeObject Manager

SETUP > OBJECT MANAGER

visa

Details

Fields & Relationships

Page Layouts

Lightning Record Pages

Buttons, Links, and Actions

Compact Layouts

Field Sets

Object Limits

Record Types

Related Lookup Filters

Fields & Relationships

7 Items, Sorted by Field Label

Quick Find

NewDeleted FieldsField DependenciesSet History Tracking

FIELD LABEL	FIELD NAME	DATA TYPE	CONTROLLING FIELD	INDEXED
Created By	CreatedById	Lookup(User)		
Last Modified By	LastModifiedById	Lookup(User)		
Location	Name	Text(80)		✓
Owner	OwnerId	Lookup(User,Group)		✓
Passport number(master)	Passport_number_master__c	Number(12, 2)		
Time	time__c	Date/Time		
visa slot number	visa_slot_number__c	Number(18, 0)		

Type here to search

Ramesh-2003/CRMApp Manager | Salesforcebook my visa - Lightning App Bu

thanthaipeiargovernmentart-dev-ed.develop.lightning.force.com/lightning/setup/NavigationMenus/home

Paused

Search Setup

Setup HomeObject Manager

Quick Find

Setup Home

Service Setup Assistant

Multi-Factor Authentication Assistant

Release Updates

Lightning Experience Transition Assistant

Salesforce Mobile App

Lightning Usage

Optimizer

ADMINISTRATION

> Users

> Data

> Email

PLATFORM TOOLS

Enable App CloningDisabled

25 items • Sorted by App Name • Filtered by All appmenuitems - TabSet Type

	App Name ↑	Develop...	Description	Last Modified ...	Ap...	Vi...	
1	All Tabs	AllTabSet		2/8/2023, 4:41 PM	Classic		
2	Analytics Studio	Insights	Build CRM Analytics dashboards an...	2/8/2023, 4:41 PM	Classic	✓	
3	App Launcher	AppLauncher	App Launcher tabs	2/8/2023, 4:41 PM	Classic	✓	
4	Bolt Solutions	LightningBolt	Discover and manage business sol...	2/8/2023, 4:43 PM	Lightning	✓	
5	Book	Rajeshkannan	Books is a short summary of a boo...	3/2/2023, 4:54 AM	Lightning	✓	
6	book my visa	book_my_visa		3/23/2023, 1:14 AM	Lightning	✓	
7	Community	Community	Salesforce CRM Communities	2/8/2023, 4:41 PM	Classic	✓	
8	Content	Content	Salesforce CRM Content	2/8/2023, 4:41 PM	Classic	✓	
9	CRM Application that to book visa ...	RP	This will help you to track and man...	3/16/2023, 11:09 PM	Lightning	✓	
10	Data Manager	DataManager	Use Data Manager to view limits, ...	2/8/2023, 4:41 PM	Lightning	✓	

Type here to search

ENG

Ramesh-2003/CRM

App Manager | Salesforce

book my visa - Lightning App Bu

+

thanthaipaiyargovernmentart-dev-ed.develop.lightning.force.com/visualEditor/appBuilder.app?id=02u2w000003JRzkAAG&retUrl=https%3A%2F%2Ft...

Paused

Lightning App Builder

App Settings

Pages

book my visa

Help

App Settings

App Details & Branding

App Options

Utility Items (Desktop Only)

Navigation Items

User Profiles

App Details & Branding

Give your Lightning app a name and description. Upload an image and choose the highlight color for its navigation bar.

App Details

* App Name ⓘ

book my visa

* Developer Name ⓘ


book_my_visa

Description ⓘ

Enter a description...

App Branding

Image ⓘ



Clear

Primary Color Hex Value ⓘ


■

#0070D2

Org Theme Options


☐ Use the app's image and color instead of the org's custom theme

App Launcher Preview




book my visa

Type here to search



ENG



App Options

Navigation and Form Factor ⓘ

Navigation Style

- ☒ Standard navigation
- ☐ Console navigation

Supported Form Factors

- ☒ Desktop and phone
- ☐ Desktop
- ☐ Phone

Setup and Personalization ⓘ

Setup Experience

- ☒ Setup (full set of Setup options)
- ☐ Service Setup

App Personalization Settings

- ☐ Disable end user personalization of nav items in this app
- ☐ Disable temporary tabs for items outside of this app

Utility Items (Desktop Only)

Give your users quick access to productivity tools and add background utility items to your app.

Add Utility Item

Utility Bar Alignment ⓘ

Default ▼

The utility bar is a fixed footer that opens components in docked panels. Available only when the app is viewed in Lightning Experience on a desktop.



App Settings

App Details & Branding

App Options

Utility Items (Desktop Only)

Navigation Items

User Profiles

Navigation Items

Choose the items to include in the app, and arrange the order in which they appear. Users can personalize the navigation to add or move items, but users can't remove or rename the items that you add. Some navigation items are available only for phone or only for desktop. These items are dropped from the navigation bar when the app is viewed in a format that the item doesn't support.

Available Items

↻ Create ▼

🔍 Type to filter list...

📁

Accounts

📢

Alert Settings

📄

All Sites

💳

Alternative Payment Methods

🎮

App Launcher

📅

Appointment Invitations

👤

Approval Requests

Selected Items

🛂

Passports

💸

Payments



User Edit
RAMESHKUMAR P

Help for this Page ?

User Edit

Save Save & New Cancel

General Information


! = Required Information


First Name RAMESHKUMAR
Last Name P
Alias CHITHRA
Email rr3335169@gmail.com
Username rr3335169@gmail.com
Nickname User167955934559082207
Title
Company
Department
Division


Role <None Specified>
User License Salesforce
Profile System Administrator
Active ☒
Marketing User ☐
Offline User ☐
Knowledge User ☐
Flow User ☐
Service Cloud User ☐
Site.com Contributor ☐


- WDC User


☐
- Data.com User Type


--None-- 
- Data.com Monthly Addition Limit

300 
- Accessibility Mode (Classic Only)

☐ 
- High-Contrast Palette on Charts

☐ 
- Load Lightning Pages While Scrolling

☒ 
- Debug Mode

☐ 
- Send Apex Warning Emails

☐
- Make Setup My Default Landing Page

☐
- Quick Access Menu

☒
- Development Mode

☐
- Show View State in Development Mode

☐
- Cache Diagnostics

☐



SETUP
Users

Receive Salesforce CRM Content Email Alerts ☒

Receive Salesforce CRM Content Alerts as Daily Digest ☒

Allow Forecasting ☐

Call Center

Phone

Extension

Fax

Mobile

Email Encoding **Unicode (UTF-8)**

Employee Number

Individual

Mailing Address

Street



SETUP

Users

Mailing Address

Street	<input type="text"/>
City	<input type="text"/>
State/Province	<input type="text"/>
Zip/Postal Code	<input type="text"/>
Country	<input type="text"/>

Single Sign On Information

Federation ID	<input type="text"/>
---------------	----------------------

Locale Settings

Time Zone	<input type="text" value="(GMT-07:00) Pacific Daylight Time (America/Los_Angeles)"/>
Locale	<input type="text" value="English (United States)"/>
Language	<input type="text" value="English"/>

Approver Settings



SETUP

Users

Single Sign On Information

Federation ID

Locale Settings

Time Zone

Locale

Language

Approver Settings

Delegated Approver

Manager

Receive Approval Request Emails

☐ Generate new password and notify user immediately

All Users

On this page you can create, view, and manage users.

In addition, download SalesforceA to view and edit user details, reset passwords, and perform other administrative tasks from your mobile devices: [iOS](#) | [Android](#)

View: All Users [Edit](#) | [Create New View](#)

A B C D E F G H I J K L M N O P Q R S T U V W X Y Z Other **All**

[New User](#) [Reset Password\(s\)](#) [Add Multiple Users](#)

<input type="checkbox"/>	Action	Full Name ↑	Alias	Username	Role	Active	Profile
<input type="checkbox"/>	Edit	Chatter Expert	Chatter	chatty_00d2w00000gtpiaev.lruobkmidfgh@chatter.salesforce.com		<input checked="" type="checkbox"/>	Chatter Free User
<input type="checkbox"/>	Edit	P. RAMESHKUMAR	CHITHRA	rr3335169@gmail.com		<input checked="" type="checkbox"/>	System Administrator
<input type="checkbox"/>	Edit	PERIYASAMY. RAMESHKUMAR	RPERI	ramesh22@tpgasc.com		<input checked="" type="checkbox"/>	System Administrator
<input type="checkbox"/>	Edit	User Integration	integ	integration@00d2w00000gtpiaev.com		<input checked="" type="checkbox"/>	Analytics Cloud Integration User
<input type="checkbox"/>	Edit	User Security	sec	insightssecurity@00d2w00000gtpiaev.com		<input checked="" type="checkbox"/>	Analytics Cloud Security User

[New User](#) [Reset Password\(s\)](#) [Add Multiple Users](#)



SETUP

Sharing Settings

Sharing Settings

Help for this Page ?

This page displays your organization's sharing settings. These settings specify the level of access your users have to each others' data. Go to [Background Jobs](#) to monitor the progress of a change to an organization-wide default or a parallel sharing recalculation.

Manage sharing settings for: owd

[Disable External Sharing Model](#)

Default Sharing Settings

Organization-Wide Defaults

[Edit](#)

[Organization-Wide Defaults Help](#) ?

Object	Default Internal Access	Default External Access	Grant Access Using Hierarchies
owd	Public Read/Write	Private	<input type="checkbox"/>

Other Settings

[Other Settings Help](#) ?

Manager Groups ☐ [i](#)

Secure guest user record ☒ [i](#)



SETUP

Sharing Settings

Save Cancel

Object	Default Internal Access	Default External Access	Grant Access Using Hierarchies
Lead	Public Read/Write/Transfer	Private	<input checked="" type="checkbox"/>
Account and Contract	Public Read/Write	Private	<input checked="" type="checkbox"/>
Order	Controlled by Parent	Controlled by Parent	<input checked="" type="checkbox"/>
Contact	Controlled by Parent	Controlled by Parent	<input checked="" type="checkbox"/>
Asset	Controlled by Parent	Controlled by Parent	<input checked="" type="checkbox"/>
Opportunity	Public Read/Write	Private	<input checked="" type="checkbox"/>
Case	Public Read/Write/Transfer	Private	<input checked="" type="checkbox"/>
Campaign	Public Full Access	Private	<input checked="" type="checkbox"/>
Campaign Member	Controlled by Campaign	Controlled by Campaign	<input checked="" type="checkbox"/>
User	Public Read Only	Private	<input checked="" type="checkbox"/>
Individual	Public Read/Write	Private	<input checked="" type="checkbox"/>
Voice Call	Private	Private	<input checked="" type="checkbox"/>
Activity	Private	Private	<input checked="" type="checkbox"/>
Calendar			<input checked="" type="checkbox"/>



SETUP

Sharing Settings

customer	Public Read/Write ▼	Private ▼	<input type="checkbox"/>
customer 1	Public Read/Write ▼	Private ▼	<input type="checkbox"/>
owd	Public Read/Write ▼	Private ▼	<input type="checkbox"/>
Passport	Public Read/Write ▼	Public Read/Write ▼	<input checked="" type="checkbox"/>
payment	Public Read/Write ▼	Private ▼	<input type="checkbox"/>
Property	Public Read/Write ▼	Private ▼	<input type="checkbox"/>
Rental	Public Read/Write ▼	Private ▼	<input type="checkbox"/>
Reschedule/ cancel	Public Read/Write ▼	Private ▼	<input type="checkbox"/>
visa	Public Read/Write ▼	Public Read/Write ▼	<input type="checkbox"/>

Other Settings

Standard Report Visibility ☒ ⓘ

Manual User Record Sharing ☐ ⓘ Manager Groups ☐ ⓘ

Secure guest user permission to view record names in lookup fields ☒ ⓘ

Save Cancel

Reports | Salesforce

thanthaipeiargovernmentart-dev-ed.develop.lightning.force.com/lightning/o/Report/home?queryScope=mru

Paused

CRM Application th...

Communication Subscription C...

Books

Contact Point Consent

Passports

Reports

Reports

Recent

8 items

REPORTS

Recent

Created by Me

Private Reports

Public Reports

All Reports

FOLDERS

All Folders

Created by Me

Shared with Me

FAVORITES

Report Name

Description

Folder

Created By

Created On

Subscribed

New Passports Report

Private Reports

RAMESHKUMAR PERIYASAMY

3/28/2023, 11:00 PM

New Passports Report

Private Reports

RAMESHKUMAR PERIYASAMY

3/28/2023, 10:52 PM

New Passports Report

Private Reports

RAMESHKUMAR PERIYASAMY

3/28/2023, 10:43 PM

New Passports Report

Private Reports

RAMESHKUMAR PERIYASAMY

3/28/2023, 10:40 PM

New Passports Report

Private Reports

RAMESHKUMAR PERIYASAMY

3/28/2023, 10:38 PM

New Passports Report

Private Reports

RAMESHKUMAR PERIYASAMY

3/28/2023, 10:27 PM

New Passports with visas Report

Private Reports

RAMESHKUMAR PERIYASAMY

3/23/2023, 10:18 PM

Type here to search

ENG

Create Report

Select a Report Type

🔍 Search Report Types...

Recently Used Report Types

Report Type Name	Category
Passports	Standard

Dashboards | Salesforce

thanthaipaiyargovernmentart-dev-ed.develop.lightning.force.com/lightning/o/Dashboard/home?queryScope=mru

Paused

Search...

CRM Application th...Communication Subscription C...BooksContact Point ConsentPassportsDashboardsMore

Dashboards

Recent

8 items

DASHBOARDS

Recent

Created by Me

Private Dashboards

All Dashboards

FOLDERS

All Folders

Created by Me

Shared with Me

FAVORITES

All Favorites

Dashboard Name	Description	Folder	Created By	Created On	Subscribed
Passport with visa locations		Private Dashboards	RAMESHKUMAR PERIYASAMY	3/28/2023, 11:01 PM	
Passport with visa locations		Private Dashboards	RAMESHKUMAR PERIYASAMY	3/28/2023, 10:54 PM	
Passport with visa locations		Private Dashboards	RAMESHKUMAR PERIYASAMY	3/28/2023, 10:48 PM	
Passport with visa locations		Private Dashboards	RAMESHKUMAR PERIYASAMY	3/28/2023, 10:46 PM	
Passport with visa locations		Private Dashboards	RAMESHKUMAR PERIYASAMY	3/28/2023, 10:29 PM	
Passport with visa locations		Private Dashboards	RAMESHKUMAR PERIYASAMY	3/28/2023, 9:16 PM	
Passport with visa locations		Private Dashboards	RAMESHKUMAR PERIYASAMY	3/23/2023, 11:51 PM	
Passport with visa locations		Private Dashboards	RAMESHKUMAR PERIYASAMY	3/23/2023, 11:37 PM	

Type here to search

New Dashboard

* Name

Passport with visa locations

Description

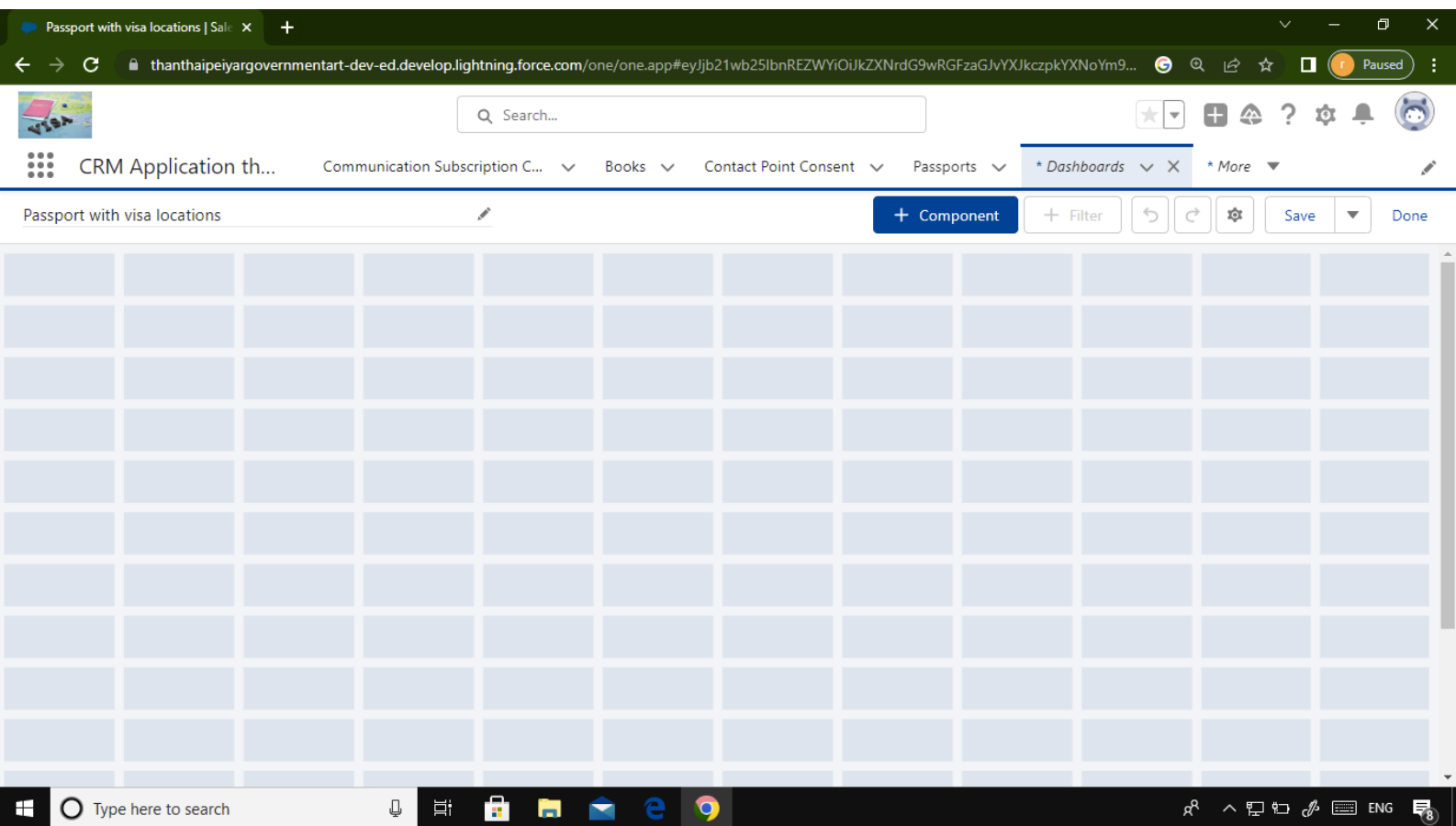
Folder

Private Dashboards

Select Folder

Cancel

Create



Report Builder | Salesforce

thanthaipaiyargovernmentart-dev-ed.develop.lightning.force.com/one/one.app#eyJjb21wb25lbnREZWYiOiJyZXhvcnRzOnJlcG9ydEJ1aWxkZXliLCJhdH...

Paused

CRM Application th...

Communication Subscription C...

Books

Contact Point Consent

Passports

New Passports Report

More

REPORT

New Passports Report

Passports

↶ ↷

Add Chart

Save & Run

Save

Close

Run

Outline

Filters 1

Previewing a limited number of records. Run the report to see everything. Update Preview Automatically

Location	Passport Number	-	Total
-	Record Count	3	3
Total	Record Count	3	3

Details (3 Rows) Click an intersection in the table above to filter details.

	Passport: ID
1	a072w00000Pp9Ff
2	a072w00000PoyBA
3	a072w00000Pp9FE
4	

Row Counts Detail Rows Grand Total Stacked Summaries Conditional Formatting

Fields

Groups

GROUP ROWS

Add group...

Location

GROUP COLUMNS

Add group...

Passport Number

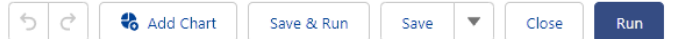
Columns

Add column...

Passport: ID

New Passports Report

Passports



Filters 1

✔ Previewing a limited number of records. Run the report to see everything.

Update Preview Automatically ☒

Location	Passport Number	-	Total
📞 -	Record Count	3	3
Total	Record Count	3	3

Groups

GROUP ROWS

Add group...

Location

GROUP COLUMNS

Add group...

Passport Number

Columns

Add column...

Passport: ID

Details (3 Rows)

i Click an intersection in the table above to filter details.

×

Passport: ID

1 a072w00000Pp9Ff

2	a072w00000PoyBA
---	-----------------

3	a072w00000Pp9FE
---	-----------------

4

Row Counts ☒

Detail Rows ☒

Grand Total ☒

Stacked Summaries ☒

Conditional Formatting

The screenshot shows the Salesforce Lightning interface with the 'Add Component' dialog box open. The dialog is titled 'Add Component' and has two main sections: 'Report' and 'Preview'.

In the 'Report' section, 'New Passports Report' is selected. Below it, there is a checkbox for 'Use chart settings from report' which is unchecked. Under 'Display As', various chart types are shown, with a donut chart selected and the value '123' displayed next to it.

In the 'Preview' section, the report is visualized as a donut chart with the value '1' in the center. Above the chart, it says 'Record Count'. To the right of the chart, it says 'Passport: full Name' and 'RAMESHKUMAR P'. Below the chart, there is a link that says 'View Report (New Passports Report)'.

At the bottom of the dialog, there are 'Cancel' and 'Add' buttons.

CRM Application th... Communication Subscription C... Books Contact Point Consent Passports Dashboards More

Passport with visa locations

+ Component + Filter Save Done

New Passports Report

Record Count

Location

3

View Report (New Passports Report)

The figure is a donut chart titled 'New Passports Report'. It shows a single data point with a value of 3, represented by a blue donut. The chart is set against a white background with a light gray border. The text 'Record Count' is positioned above the chart, and 'Location' is to the right. A legend on the right shows a blue circle next to the word 'Location'. The number '3' is displayed in the center of the donut. Below the chart, there is a link that says 'View Report (New Passports Report)'. The chart is part of a larger dashboard interface with various tabs and buttons at the top.