

# Credit card Transaction Report

Revenue

55M

Total Interest

8M

Amount

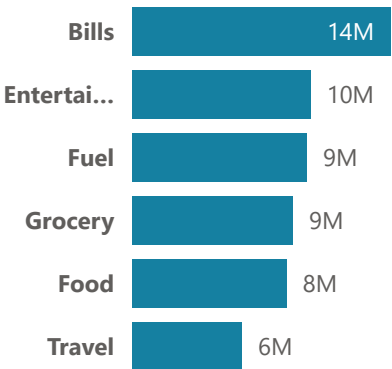
45M

Count

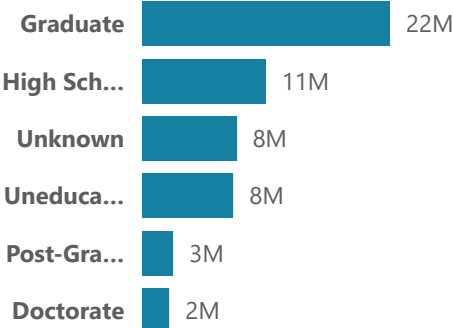
656K

Card_Category	Sum of Revenue	Sum of Total_Trans_Amt	Sum of Interest_Earned
Blue	46139398	36957875	6495888
Silver	5586332	4586746	812081
Gold	2454072	2024078	373784
Platinum	1135608	953314	161629
Total	55315410	44522013	7843382

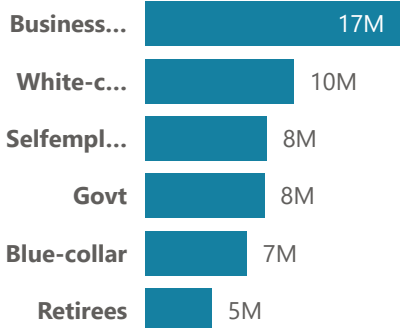
Sum of Revenue by Exp Type



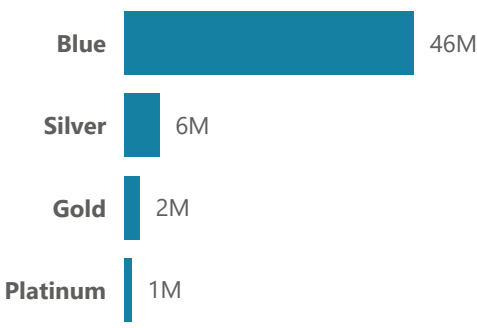
Sum of Revenue by Education\_Level



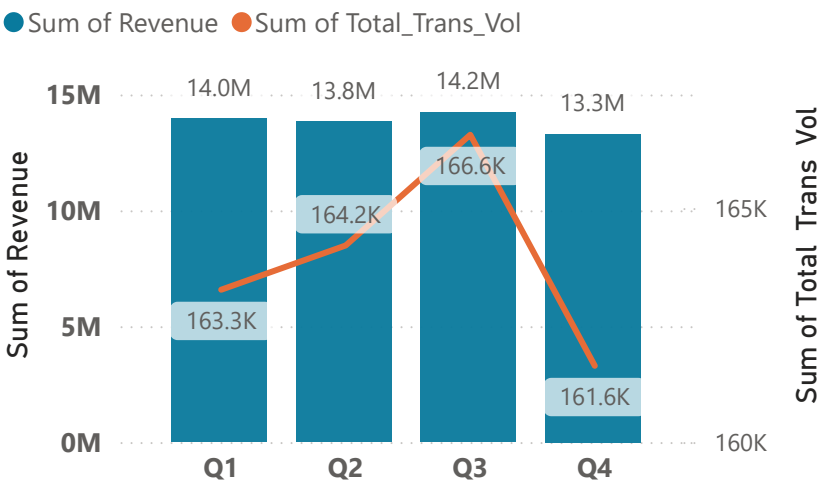
Sum of Revenue by Customer\_Job



Sum of Revenue by Card\_Category



Sum of Revenue and Sum of Total\_Trans\_Vol by Qtr



Week\_Start\_Date

All

F

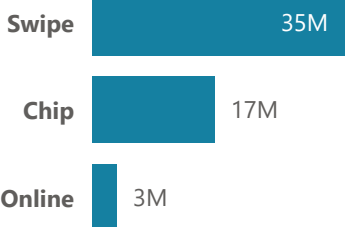
M

med

Low

high

Sum of Revenue by Use Chip



# Credit card Customer Report

Revenue

55M

Total Interest

8M

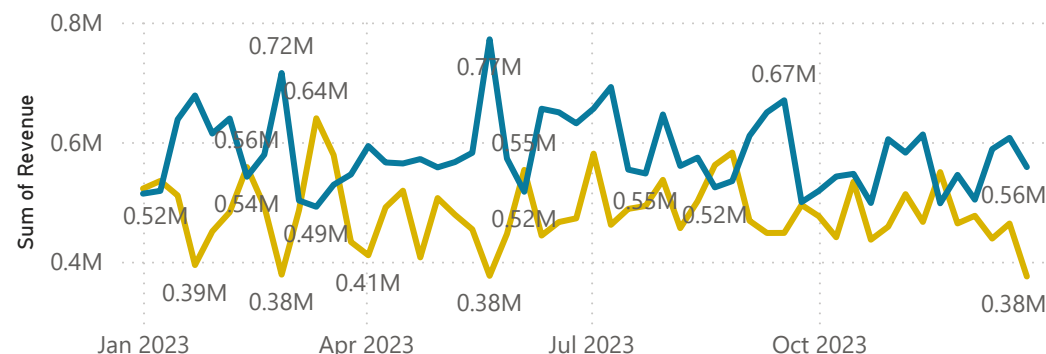
Income

576M

CSS

3.19

Revenue by Week



Q4

Q3

Q2

Q1

Week\_Start\_Date

All

Silver

Blue

Gold

Platinum

Swipe

Online

Chip

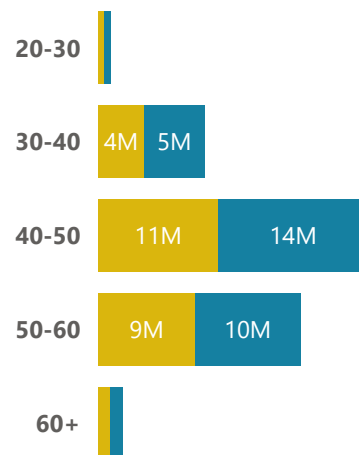
M

30M

F

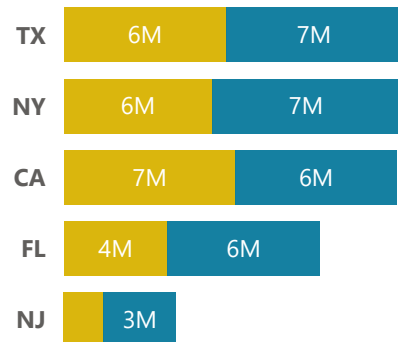
25M

Sum of Revenue by age\_group and Gender

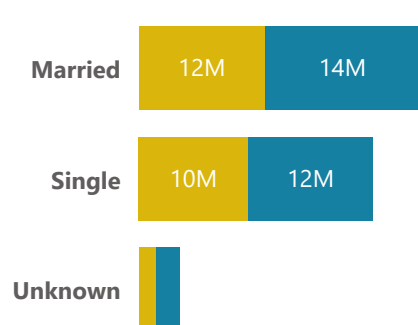


Customer_Job	Sum of Revenue	Sum of Interest_Earned	Sum of Income
Businessman	17387832	2539390	186959919
White-collar	10114656	1441074	103930055
Govt	8111701	1160016	88773989
Selfemployed	8261758	1119742	75313288
Blue-collar	6904279	952801	72262158
Retirees	4535184	630359	48675030
Total	55315410	7843382	575914439

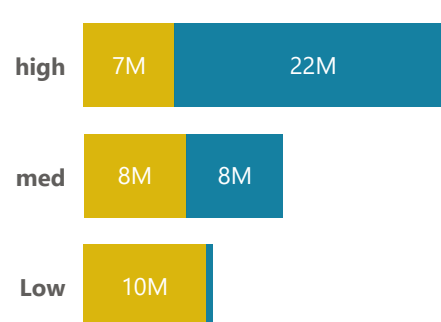
Sum of Revenue by state\_cd and Gender



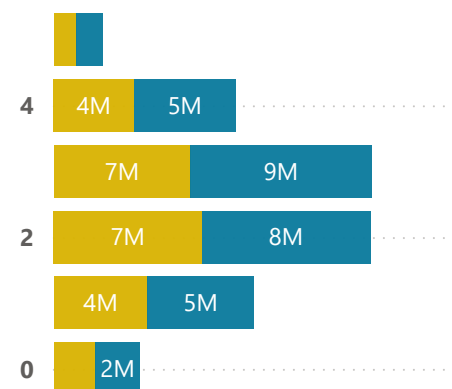
Sum of Revenue by Marital\_Status and Gender



Sum of Revenue by Income\_group and Gender



Sum of Revenue by Dependent\_Count and Gender



Sum of Revenue by Education\_Level and Gender

