



21.90K

Total Patients

15.48

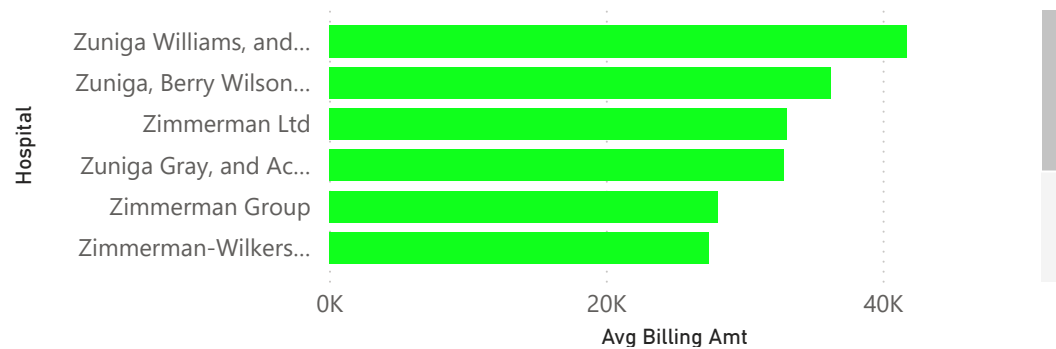
Average of Total Days Staued

Gender, Age, Blood Type

Female

Male

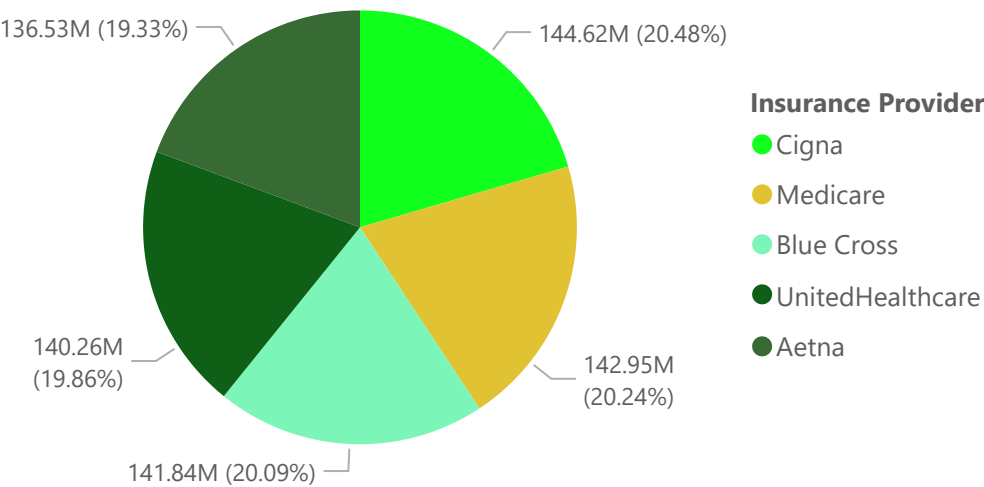
Avg Billing Amt by Hospital



Count of Name by Age



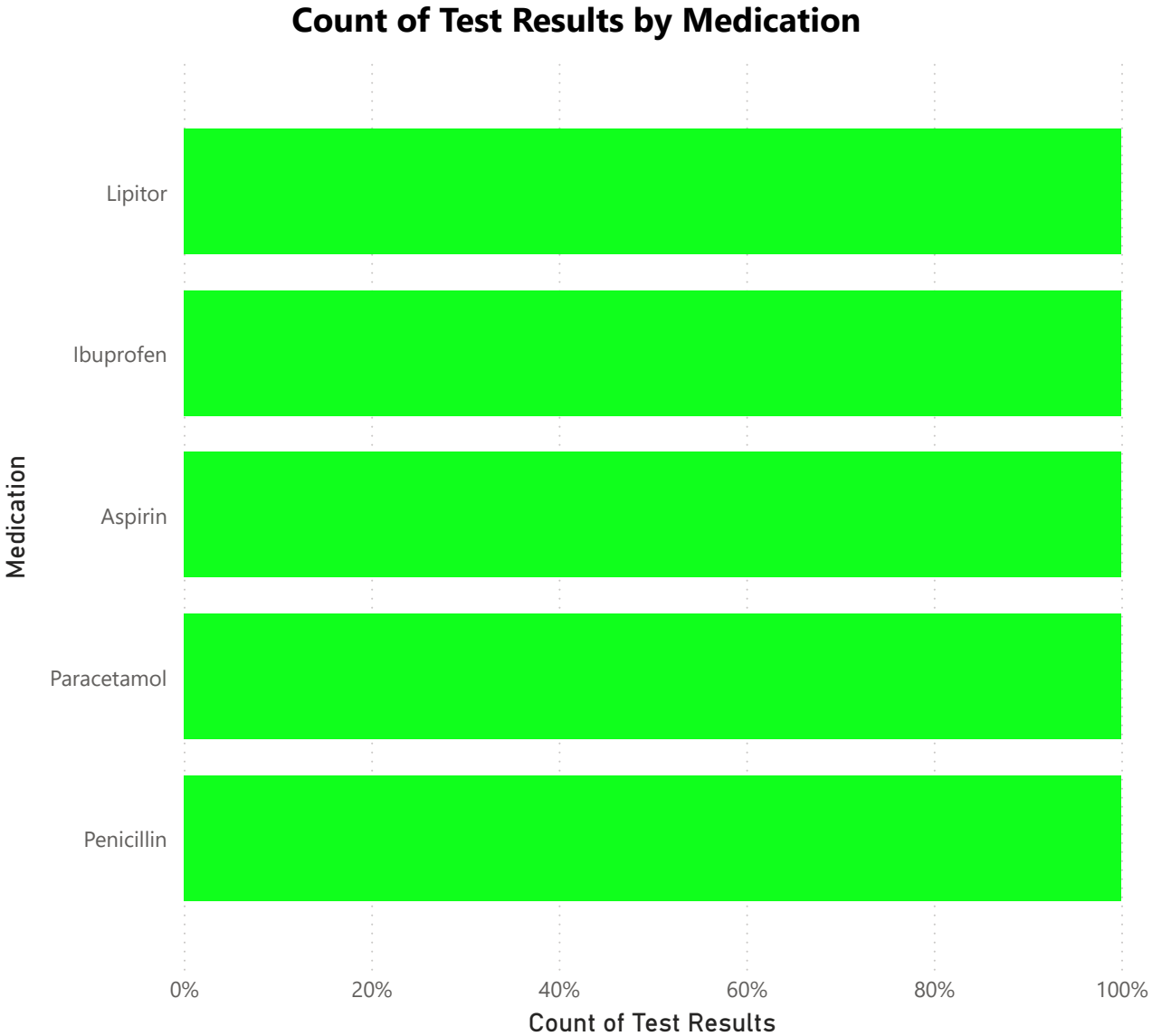
Sum of Billing Amount by Insurance Provider



Forecasted by next 2 Years



Doctor	Test Results	Gender	Blood Type	Sum of Billing Amount
Aaron Acevedo	Inconclusive	Male	AB-	29,047.28
Aaron Adams	Normal	Male	A+	20,162.26
Aaron Aguilar	Normal	Female	AB-	8,091.81
Aaron Alexander	Normal	Male	B-	22,120.87
Aaron Anderson	Normal	Male	B-	40,326.06
Aaron Arnold	Inconclusive	Male	B+	8,013.34
Aaron Baker	Inconclusive	Male	AB-	38,819.66
Aaron Baker	Normal	Female	AB+	5,541.80
Aaron Barker	Inconclusive	Male	B-	45,316.11
Aaron Barrett	Inconclusive	Female	AB+	33,877.38
Aaron Barry	Inconclusive	Female	AB-	42,794.69
Aaron Bates	Normal	Male	B+	16,675.85
Aaron Becker	Normal	Male	A+	5,777.88
Aaron Brown	Abnormal	Female	A+	11,246.16
Aaron Brown	Abnormal	Male	AB+	2,142.91
Aaron Brown	Inconclusive	Male	O-	32,697.64
Aaron Brown	Normal	Female	AB-	19,116.30
Aaron Brown	Normal	Male	A-	25,475.77
Aaron Brown	Normal	Male	B-	44,196.91
Aaron Burch	Normal	Male	O-	15,087.33
Aaron Caldwell	Normal	Female	B-	34,837.32
Aaron Cardenas	Inconclusive	Male	O-	32,952.86
Aaron Carter	Inconclusive	Male	O+	13,417.36
Aaron Christensen	Abnormal	Female	O-	44,376.28
Aaron Collins	Abnormal	Female	A-	10,673.74
<b>Total</b>				<b>1,41,74,32,043.39</b>



Top 5 Business Recommendations

- ◆ **1 Optimize Resource Allocation Based on Admission Trends**
  - If admissions show **seasonal peaks**, ensure **adequate staff, beds, and resources** during high-demand periods.
  - Implement **predictive scheduling** for doctors & nurses to reduce wait times.
- ◆ **2 Control High Medical Costs & Billing Variations**
  - Identify hospitals with **higher-than-average billing amounts** and analyze cost drivers.
  - Negotiate better rates with **insurance providers** or optimize **hospital efficiency** to reduce expenses.
- ◆ **3 Improve Patient Outcomes by Analyzing Doctor & Medication Effectiveness**
  - Identify **doctors with the best patient recovery rates** and share best practices across hospitals.
  - Recommend **effective medications** based on recovery trends & reduce ineffective treatments.
- ◆ **4 Focus on High-Risk Patient Groups**
  - If certain **age groups or demographics** are at higher risk for conditions (e.g., diabetes, obesity), launch **preventive healthcare programs**.
  - Partner with insurance companies to **offer targeted wellness programs**.
- ◆ **5 Enhance Insurance Coverage & Reduce Denials**
  - If some **insurance providers reject or underpay claims**, initiate discussions to improve coverage.
  - Identify **billing patterns leading to claim denials** and improve documentation processes.