


DASHBOARD

Select Category



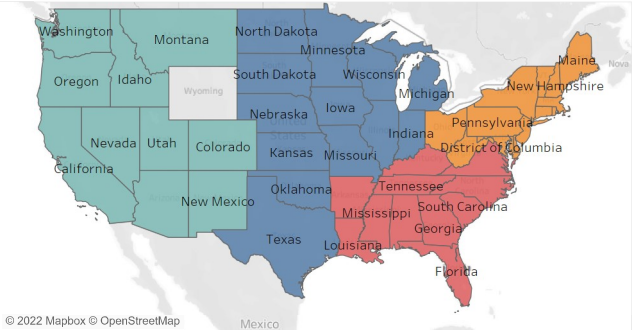
- Region
- ☒ Central
- ☒ East
- ☒ South
- ☒ West

SUMMARY for Category

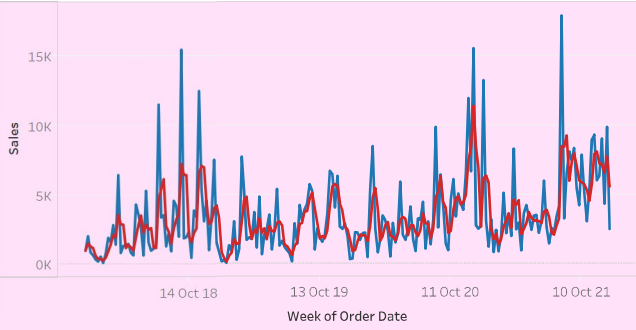
122,491	719,047	788	3,742
Profit	Sales	Customer	Order

Profitability at a Glance for West All Region

Profitability Map



Profit Timeline



Data Source: *Orders (Sample Superstore) as of 29-05-2022 09:43:53*