

ShopIt

Grocery for all !

Filters

Outlet Location Type

Tier
1

Tier
2

Tier
3

Outlet Size

☐ High

☐ Medium

☐ Small

Outlet Location Type

All

Actions Pane



Total Sales

\$1.2M



Avg Sales

\$141



Num of Items

8523



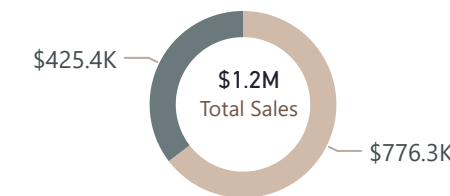
Avg Rating

3.9



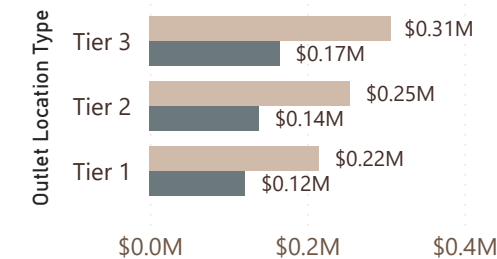
Total Sales by Item Fat Content

Low Fat Regular

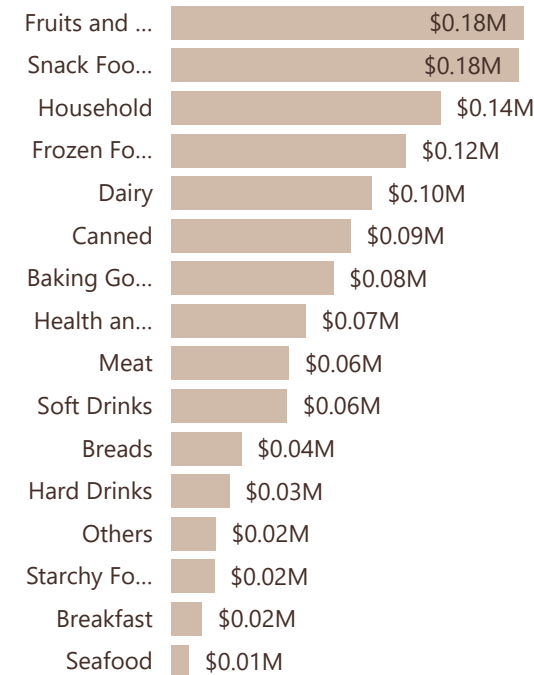


Total Sales

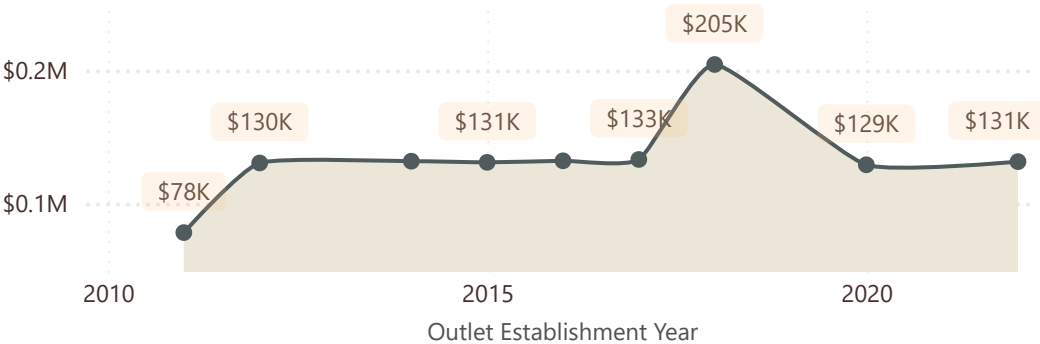
Low Fat Regular



Total Sales by Item Type

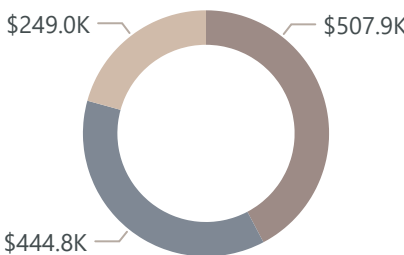


Total Sales by Outlet Establishment Year

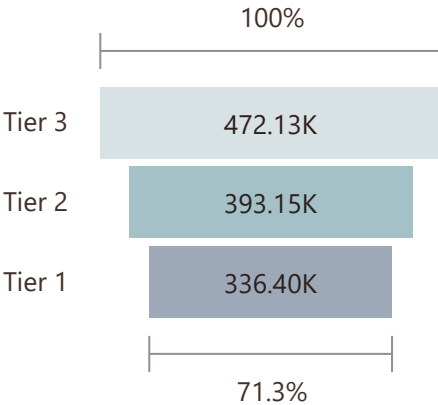


Total Sales by Outlet Size

Medium Small High



Sum of Sales by Outlet Location Type



Outlet Type	Total Sales	Avg Sales	Num of Items	Avg Rating	Item Visibility
Supermarket Type1	\$787,549.9	\$141	5577	3.92	338.65
Grocery Store	\$151,939.1	\$140	1083	3.93	113.57
Supermarket Type3	\$130,714.7	\$140	935	3.91	54.80
Supermarket Type2	\$131,477.8	\$142	928	3.93	56.62

ShopIt

Grocery for all !

Filters

Outlet Location Type

Tier
1

Tier
2

Tier
3

Outlet Size

☐ High

☐ Medium

☐ Small

Outlet Location Type

All

Actions Pane



Total Sales

\$1.2M



Avg Sales

\$141



Num of Items

8523



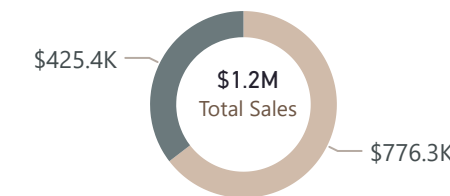
Avg Rating

3.9



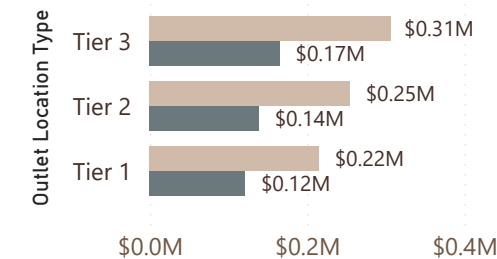
Total Sales by Item Fat Content

Low Fat Regular

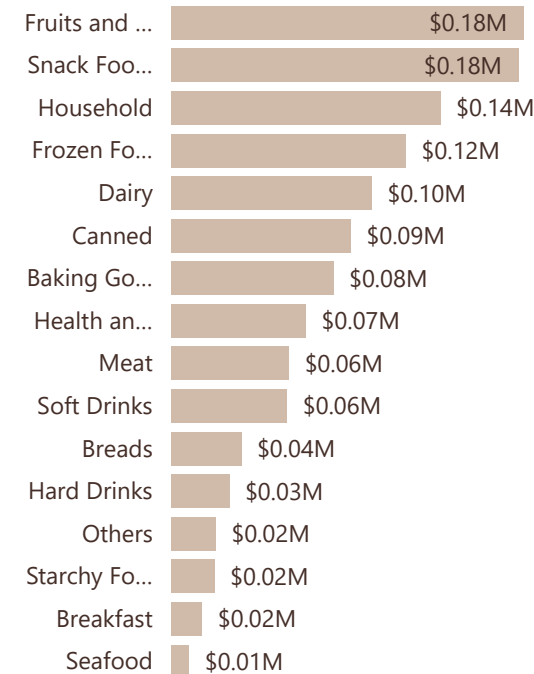


Total Sales

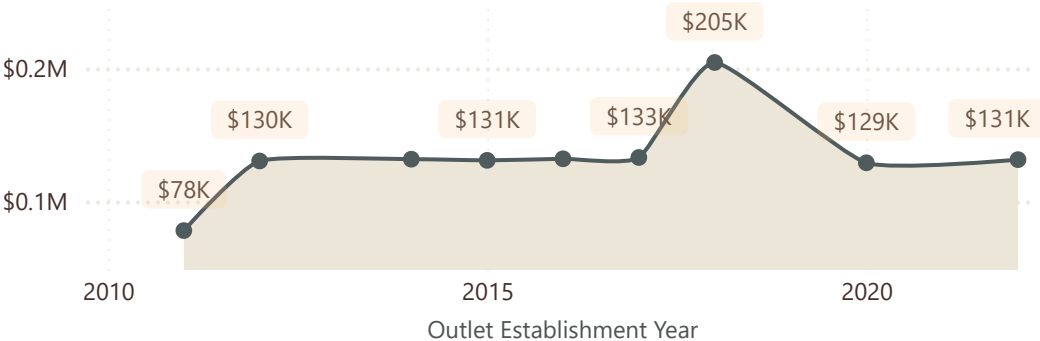
Low Fat Regular



Total Sales by Item Type

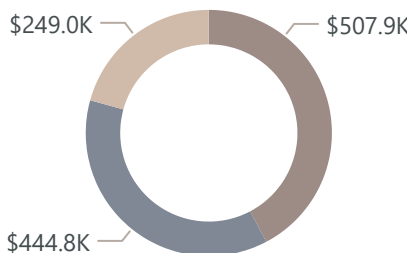


Total Sales by Outlet Establishment Year

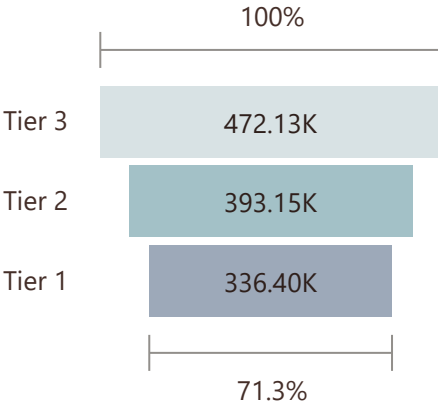


Total Sales by Outlet Size

Medium Small High



Sum of Sales by Outlet Location Type



Outlet Type	Total Sales	Avg Sales	Num of Items	Avg Rating	Item Visibility
Supermarket Type1	\$787,549.9	\$141	5577	3.92	338.65
Grocery Store	\$151,939.1	\$140	1083	3.93	113.57
Supermarket Type3	\$130,714.7	\$140	935	3.91	54.80
Supermarket Type2	\$131,477.8	\$142	928	3.93	56.62