

BANK LOAN REPORT | SUMMARY



Menu

Summary

Overview

Details

Purpose

All

Grade

All

State

All

Total Loan Applications

MTD	MOM%
4K	6.91%

Total Funded Amount \$435.8M

MTD	MOM%
\$53.98M	13.0%

Total Amount Received \$473.1M

MTD	MOM%
\$58.1M	15.8%

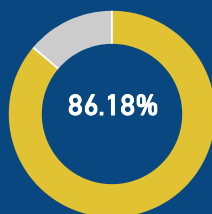
Avg Interest Rate 12.0%

MTD	MOM%
12.4%	3.5%

Avg DTI 13.3%

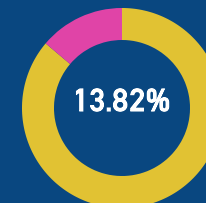
MTD	MOM%
13.7%	2.70%

Good Loan Issued



33,243
Good Loan Applications
\$370.2 M
Good Loan Funded Amount
\$435.8 M
Good Loan Funded Total Received

Bad Loan Issued



5,333
Bad Loan Applications
\$65.5 M
Bad Loan Funded Amount
\$37.3 M
Bad Loan Funded Total Received

LOAN STATUS

Loan Status	Total Loan Applications	Total Funded Amount	Total Amount Received	MTD Funded Amount	MTD Amount Received	Avg Interest Rate	Avg DTI
▼							
Fully Paid	32145	\$351,358,350.0	\$411,586,256.0	\$41,302,025	\$47,815,851.0	11.6%	13.2%
Current	1098	\$18,866,500.0	\$24,199,914.0	\$3,946,625	\$4,934,318.0	15.1%	14.7%
Charged Off	5333	\$65,532,225.0	\$37,284,763.0	\$8,732,775	\$5,324,211.0	13.9%	14.0%
Total	38576	\$435,757,075.0	\$473,070,933.0	\$53,981,425	\$58,074,380.0	12.0%	13.3%

BANK LOAN REPORT | OVERVIEW



Menu

Summary

Overview

Details

Good vs Bad Loan

All

Grade

All

State

All

Total Loan Applications

MTD	MOM%
4K	6.91%

Total Funded Amount \$435.8M

MTD	MOM%
\$53.98M	13.0%

Total Amount Received \$473.1M

MTD	MOM%
\$58.1M	15.8%

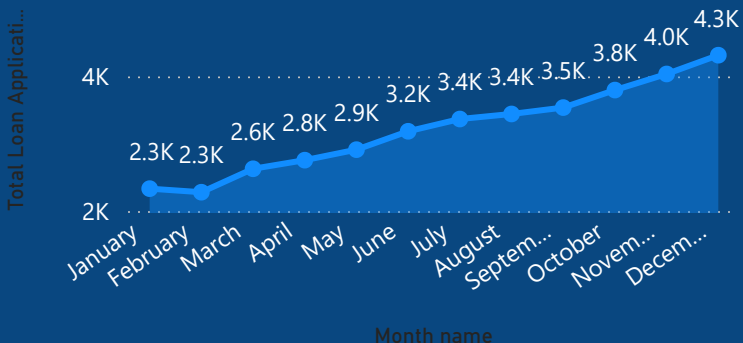
Avg Interest Rate 12.0%

MTD	MOM%
12.4%	3.5%

Avg DTI 13.3%

MTD	MOM%
13.7%	2.70%

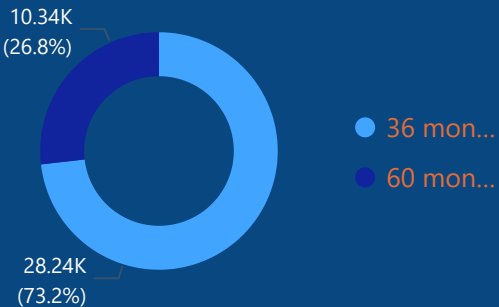
Total Loan Applications by Month name



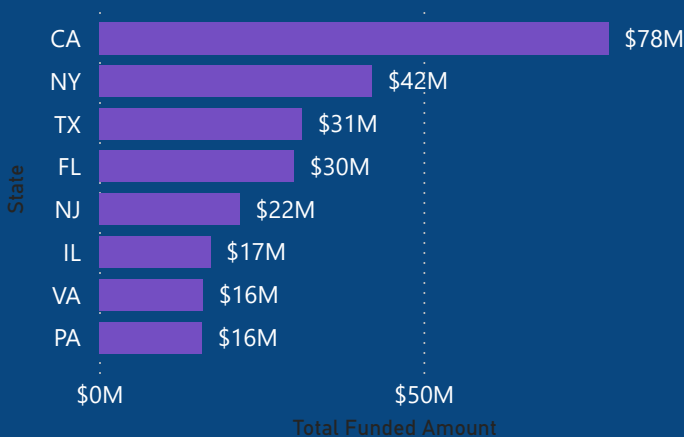
Total Loan Applications by State



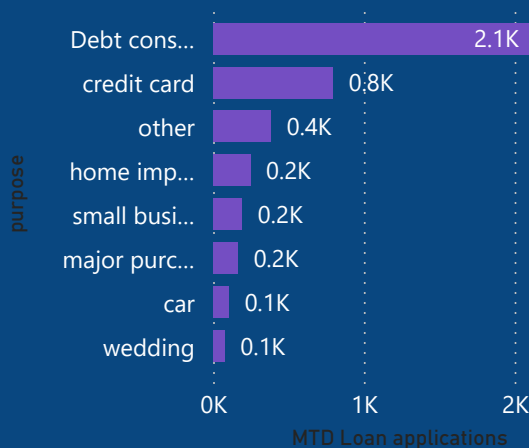
Total Loan Applications by term



Total Funded Amount by State



MTD Loan applications by purpose



Total Loan Applications by home_ownership



BANK LOAN REPORT | DETAILS



Menu

Summary

Overview

Details

Good vs Bad Loan

All

Grade

All

State

All

Total Loan
Applications

MTD

4K

MOM%

6.91%

Total Funded Amount
\$435.8M

MTD

\$53.98M

MOM%

13.0%

Total Amount Received
\$473.1M

MTD

\$58.1M

MOM%

15.8%

Avg Interest Rate
12.0%

MTD

12.4%

MOM%

3.5%

Avg DTI
13.3%

MTD

13.7%

MOM%

2.70%

id	purpose	home_ownership	grade	sub_grade	issue_date	Total Funded Amount	Sum of int_rate	Sum of installment	total_payment
1059497	car	MORTGAGE	B	B2	Sunday, December 12, 2021	\$5,000.0	0.11	162.87	5863
623231	Debt consolidation	MORTGAGE	B	B5	Saturday, December 11, 2021	\$5,000.0	0.13	167.73	5025
765927	Debt consolidation	RENT	A	A2	Saturday, December 11, 2021	\$8,400.0	0.07	257.92	9285
822464	Debt consolidation	MORTGAGE	A	A3	Saturday, December 11, 2021	\$8,875.0	0.08	276.11	9714
863895	Debt consolidation	MORTGAGE	A	A4	Saturday, December 11, 2021	\$18,000.0	0.08	563.23	20268
872910	wedding	RENT	B	B4	Saturday, December 11, 2021	\$12,000.0	0.12	269.49	16041
890389	other	RENT	A	A1	Saturday, December 11, 2021	\$3,000.0	0.06	91.31	3208
896003	Debt consolidation	RENT	G	G3	Saturday, December 11, 2021	\$30,000.0	0.24	854.71	7626
Total						\$435,757,075.0	4,644.16	12,609,065.74	