


Sales Report

Sales

\$2.30M




Profit

\$286.40K



Quantity

38K



Top 10 Sales

Phones	330.01K
Chairs	328.45K
Storage	223.84K
Tables	206.97K
Binders	203.41K
Machines	189.24K
Accessories	167.38K
Copiers	149.53K
Bookcases	114.88K
Appliances	107.53K

Top 10 Profit

Copiers	56K
Phones	45K
Accessories	42K
Binders	30K
Chairs	27K
Storage	21K
Appliances	18K
Machines	
Bookcases	
Tables	-18K

FILTERS

Period

2020

Qtr 1

2021

Qtr 2

2022

Qtr 3

2023

Qtr 4

Category


Furniture

Office Supplies

Technology

Sales Report

Total Customers
693



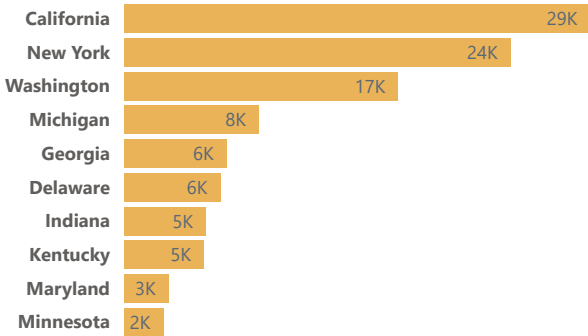
Total Sales per Customers
1.06K



Orders
1687



Top 10 States by Profit



Top 10 Customers by Profit

Customer Name	Sales	Profit
Raymond Buch	14,203.28	6,780.90
Hunter Lopez	10,522.55	5,045.86
Tom Ashbrook	13,723.50	4,599.21
Andy Reiter	5,820.58	2,607.68
Jane Waco	5,384.55	1,953.27
Helen Wasserman	8,166.35	1,946.69
Brian Moss	5,683.37	1,938.19
Alan Dominguez	5,433.89	1,866.93
Jim Epp	4,074.03	1,703.56
Steven Roelle	3,505.84	1,676.31
Total	76,517.94	30,118.59

FILTERS

Period

2020

Qtr 1

2021

Qtr 2

2022

Qtr 3

2023

Qtr 4

Category

Furniture

Office Supplies

Technology