

Revenue

1.69bn

↑ 0.20%

Occupancy %

57.79%

↑ 0.01%

RevPar

7.34K

↑ 0.20%

ADR

12.70K

↑ 0.19%

DSRN

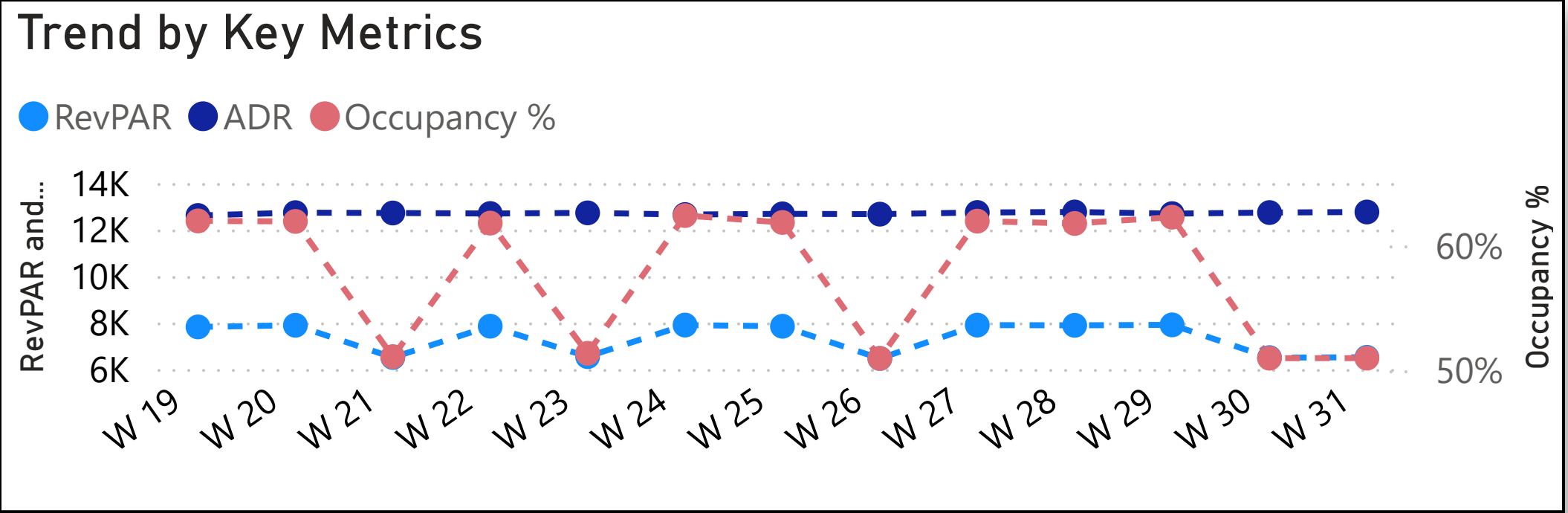
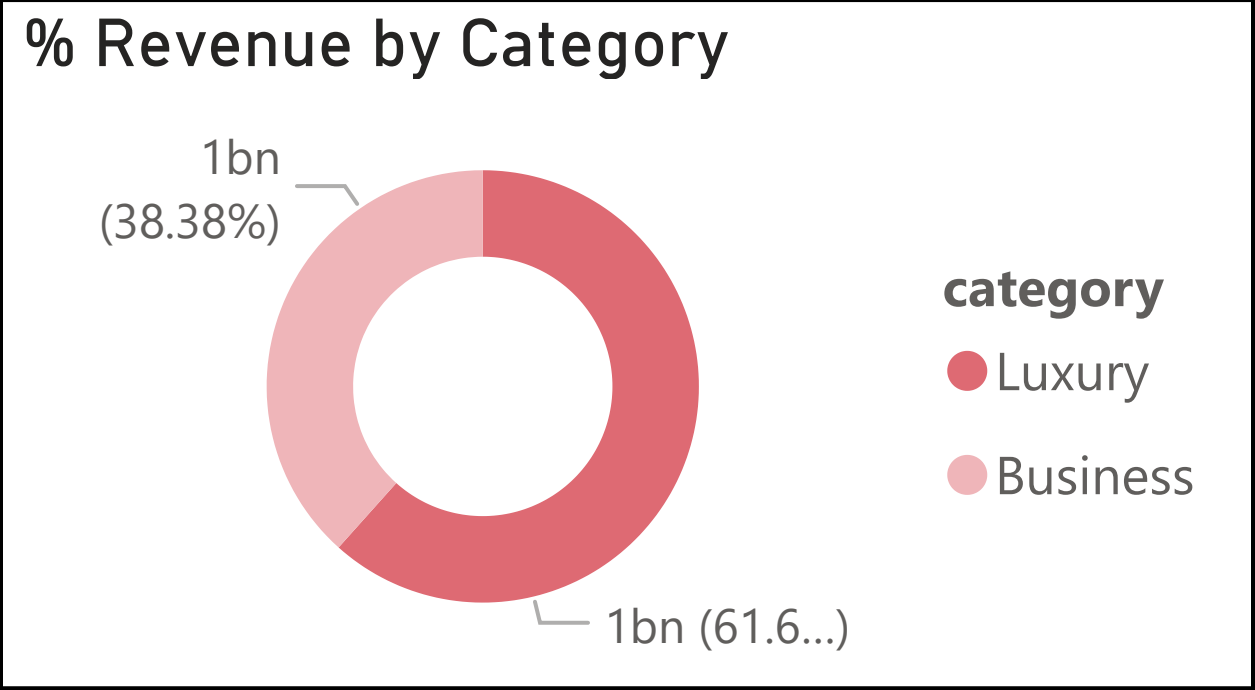
2.53K

→ 0.00%

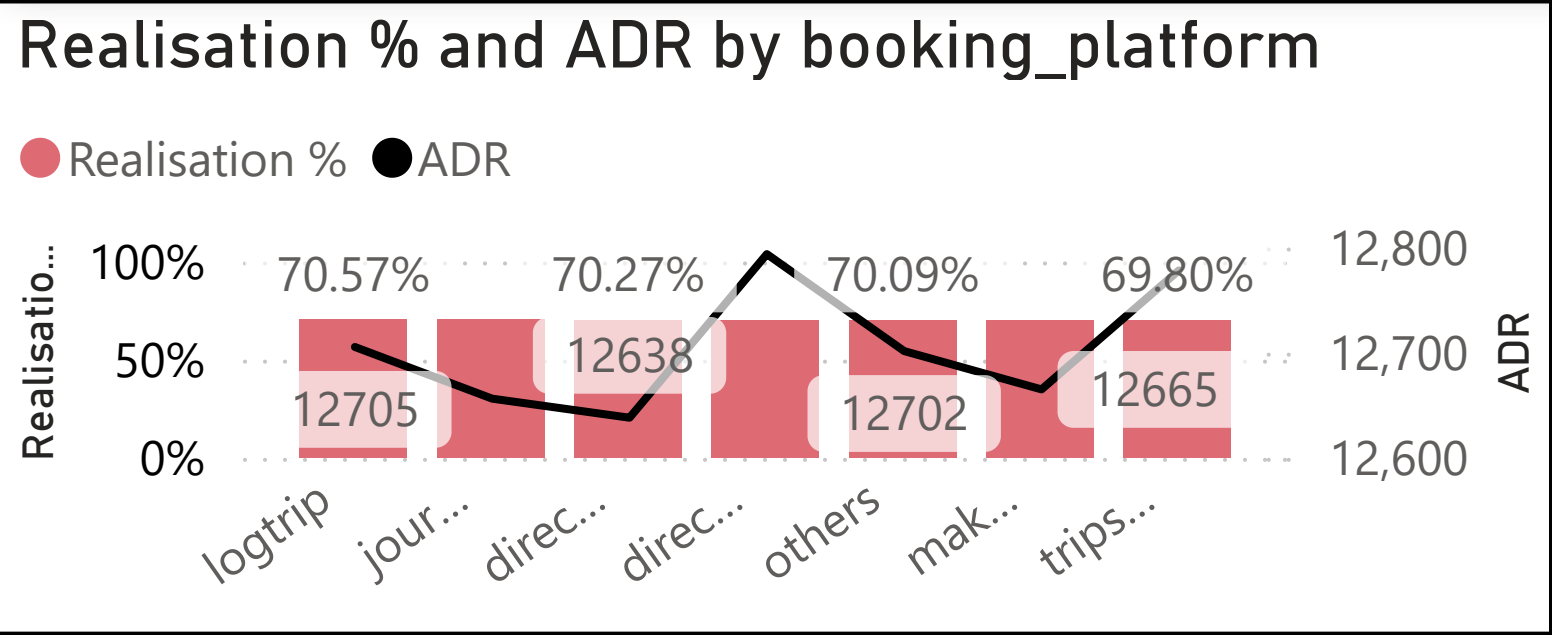
Realisation %

70.14%

↓ -0.03%



Day Type	RevPAR	Occupancy %	ADR	Realisation %
Weekend	7,971.63	62.64%	12,725.49	70.59%
Weekday	7,082.53	55.85%	12,682.41	69.94%
Total	7,336.56	57.79%	12,695.75	70.14%



proper ty_id	property_na me	city	Revenue	Total Bookings	RevPAR	Occup ancy %	ADR	DSRN	DBRN	DuRN	Realisa tion %	Cancell ation %	Average Rating
19563	Atliq Palace	Bangalore	68M	5347	6,768	53.42%	12,670	110	59	41	69.50%	25.36%	3.02
19562	Atliq Bay	Bangalore	81M	5736	9,312	65.66%	14,183	96	63	44	70.47%	24.29%	4.28
19561	Atliq Blu	Bangalore	72M	5669	6,774	53.25%	12,722	117	62	43	69.80%	24.64%	3.08
19560	Atliq City	Bangalore	81M	5904	8,965	65.53%	13,680	99	65	45	69.00%	26.46%	4.28
19559	Atliq Exotica	Bangalore	59M	4645	6,851	53.73%	12,751	95	51	36	70.76%	24.54%	3.04
19558	Atliq Grands	Bangalore	54M	4316	5,527	44.33%	12,468	107	47	33	70.06%	24.49%	2.37
18563	Atliq Palace	Hyderabad	44M	4669	5,014	52.89%	9,480	97	51	36	69.57%	26.00%	3.07
18562	Atliq Bay	Hyderabad	68M	7246	6,216	65.81%	9,446	121	80	56	70.20%	24.68%	4.31
18561	Atliq Blu	Hyderabad	55M	6374	5,679	65.46%	8,676	107	70	49	70.36%	24.27%	4.25
18560	Atliq City	Hyderabad	60M	6553	6,068	66.07%	9,185	109	72	51	70.91%	24.13%	4.26
18559	Atliq Exotica	Hyderabad	47M	5192	4,061	44.57%	9,111	128	57	40	70.57%	24.33%	2.33
18558	Atliq Grands	Hyderabad	46M	4420	5,514	53.38%	10,331	91	49	34	69.73%	25.07%	3.06
17564	Atliq Seasons	Mumbai	65M	3934	7,397	44.57%	16,597	97	43	31	70.59%	24.81%	2.30
17563	Atliq Palace	Mumbai	100M	6259	10,592	66.13%	16,016	104	69	49	70.67%	24.38%	4.29
17562	Atliq Bay	Mumbai	51M	3388	6,803	44.86%	15,167	83	37	26	69.60%	25.44%	2.37
17561	Atliq Blu	Mumbai	73M	5120	9,447	66.19%	14,271	85	56	39	70.14%	24.41%	4.30
17560	Atliq City	Mumbai	87M	5940	7,763	53.07%	14,629	123	65	45	69.51%	25.12%	3.04
Total			1688M	132939	7,337	57.79%	12,696	2,528	1,461	1,025	70.14%	24.84%	3.62