

Summary

Archive_Date

31/01/2018

31/03/2021

Case_Type

All

Specialty_Name

All

Total Wait List Comparislon

709K

LAST MONTH WAIT LIST

640K

PY LAST MONTH WAIT LIST

Case Type SPLIT

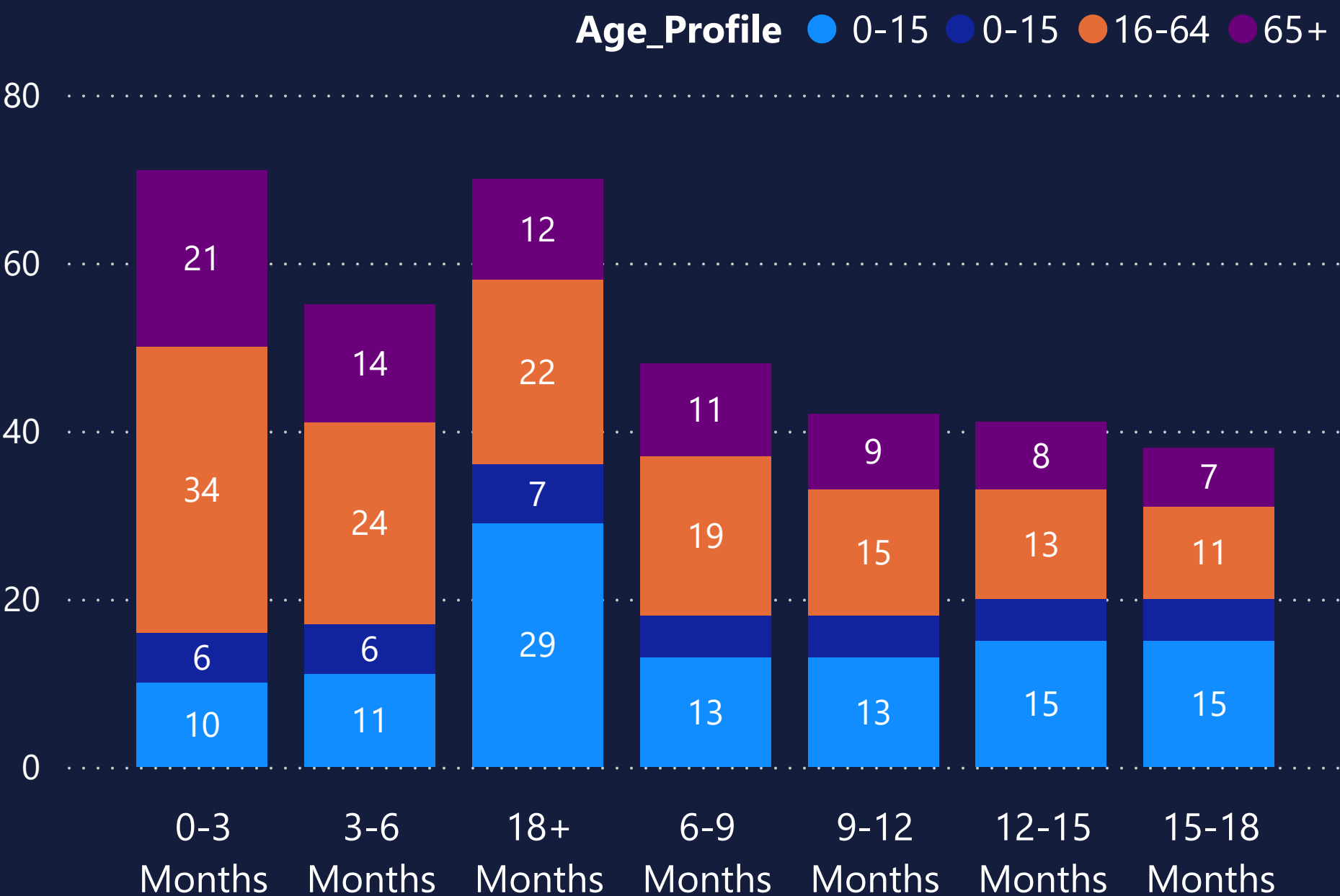


Key Indicators - Patient Wait List (Median)

Average

Median

Time_Bands vs Age_Profile



Top 5 Specialty

Accident & Emergency

70

Cardiology

28

Clinical (Medical) Genetics

29

Dermatology

35

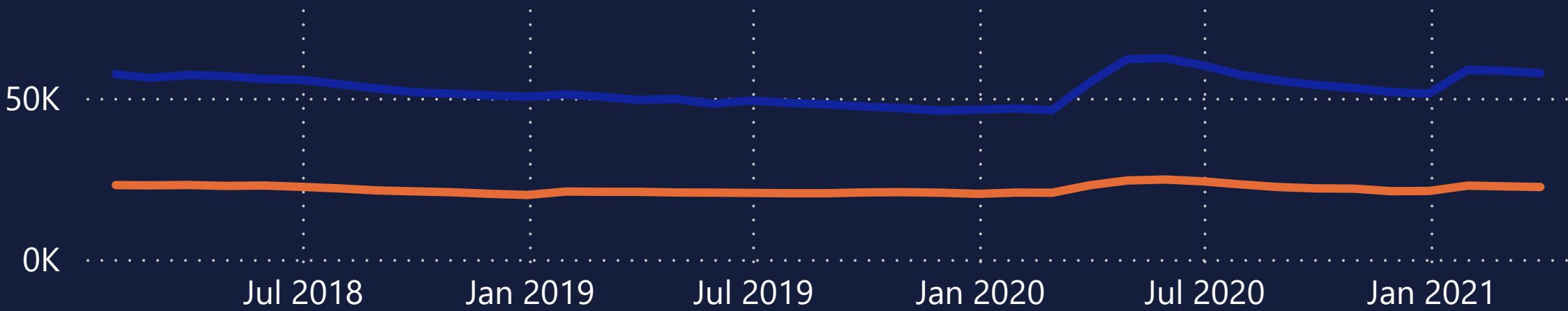
Pain Relief

27

Monthly Trend Analysis - Day Case / Inpatient vs Outpatients

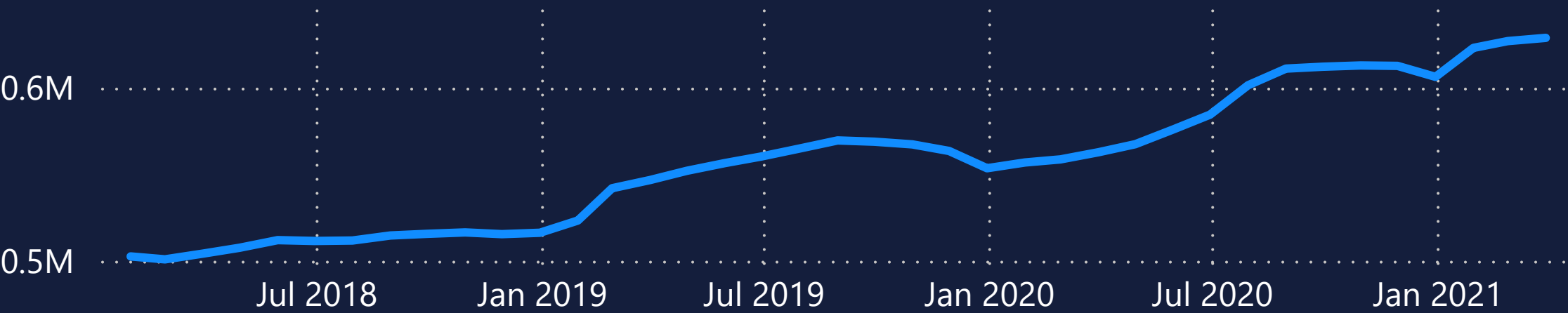
Case_Type

- Day Case
- Inpatient



Case_Type

- Outpatient



Detailed View



Filter Criteria

Archive_Date

31/01/2018



31/03/2021



Case_Type

All



Specialty_Name

All



Age_Profile

All



Time_Bands

All



Detail Grid View

Archive_Date	Day Case	Inpatient	Outpatient	Total
▲				
[-] 31 January 2018	57267	22937	502482	582686
[-] Anaesthetics	204		1949	2153
[-] 0-15			18	18
0-3 Months			5	5
12-15 Months			1	1
15-18 Months			1	1
3-6 Months			3	3
6-9 Months			3	3
9-12 Months			5	5
[-] 16-64	157		1458	1615
0-3 Months	57		442	499
12-15 Months			74	74
15-18 Months			73	73
18+ Months			419	419
3-6 Months	51		195	246
6-9 Months	43		150	193
9-12 Months	6		105	111
[-] 65+	47		473	520
0-3 Months	14		144	158
12-15 Months			16	16
15-18 Months			23	23
Total	2059882	845348	21735739	24640969