

Dashboard Layout <

Default
Phone

Device Preview

Size

Generic Desktop (1366 x 768) -

Sheets

- ☐ Reasons behind...
- ☐ Relationship
- ☐ Age wise analysi...
- ☐ State VS No. of ...

Objects

- ☐ Horizontal Container
- ☐ Vertical Container
- ☐ Text
- ☐ Extension
- ☐ Ask Data
- ☐ Data Story
- ☐ Image

Tiled Floating

☐ Show dashboard title

Suicides in India Visualization 2001-2012



Data Source

Reasons behind suicides happen...

Relationship Between years & S...

Age wise analysis of Suicide data

State VS No. of Suicides based o...

Dashboard 3

Dashboard 1

Dashboard 1 (2)

Story 1



Connections

Add

Suicides in India 2001-2012
Text file

Files

+

☐ Use Data Interpreter

Data Interpreter might be able to
clean your Text file workbook

☒ Suicides in India 2001-2012.csv

☐ New Union

☐ New Table Extension

Suicides in India 2001-2012

Connection

☒ Live

☐ Extract

Filters

0 Add

Suicides in India 2001-201...



Need more data?

Drag tables here to relate them. [Learn more](#)

Suicides in India 2001-201...

7 fields 237519 rows

100

rows

Name

Suicides in India 2001-2012.csv

Fields

Type	Field Name	Physical Table	Rem...
	State	Suicides in India 2001-201...	State
	Year	Suicides in India 2001-201...	Year
	Type code	Suicides in India 2001-201...	Type ...

Suicides in India 2001-2012.csv	Suicides in India 2001-2012.csv	Abc Suicides in India 2001-2012.csv	Abc Suicides in India 2001-2012.csv	Abc Suicides in India 2001-2012.csv
State	Year	Type code	Type	Gender
Delhi (Ut)	2009	Means_adopted	By Consuming Insecticides	Female
Delhi (Ut)	2009	Means_adopted	By Machine	Female
Delhi (Ut)	2009	Means_adopted	By Self Infliction of injury	Female
Delhi (Ut)	2009	Means_adopted	By Hanging	Female
Delhi (Ut)	2009	Means_adopted	By coming under running veh...	Female
Delhi (Ut)	2009	Means_adopted	By Consuming Other Poison	Female

Data Source

Reasons behind suicides happen...

Relationship Between years & S...

Age wise analysis of Suicide data

State VS No. of Suicides based o...

Dashboard 3

Dashboard 1

Dashboard 1 (2)

Story 1

+

+

+

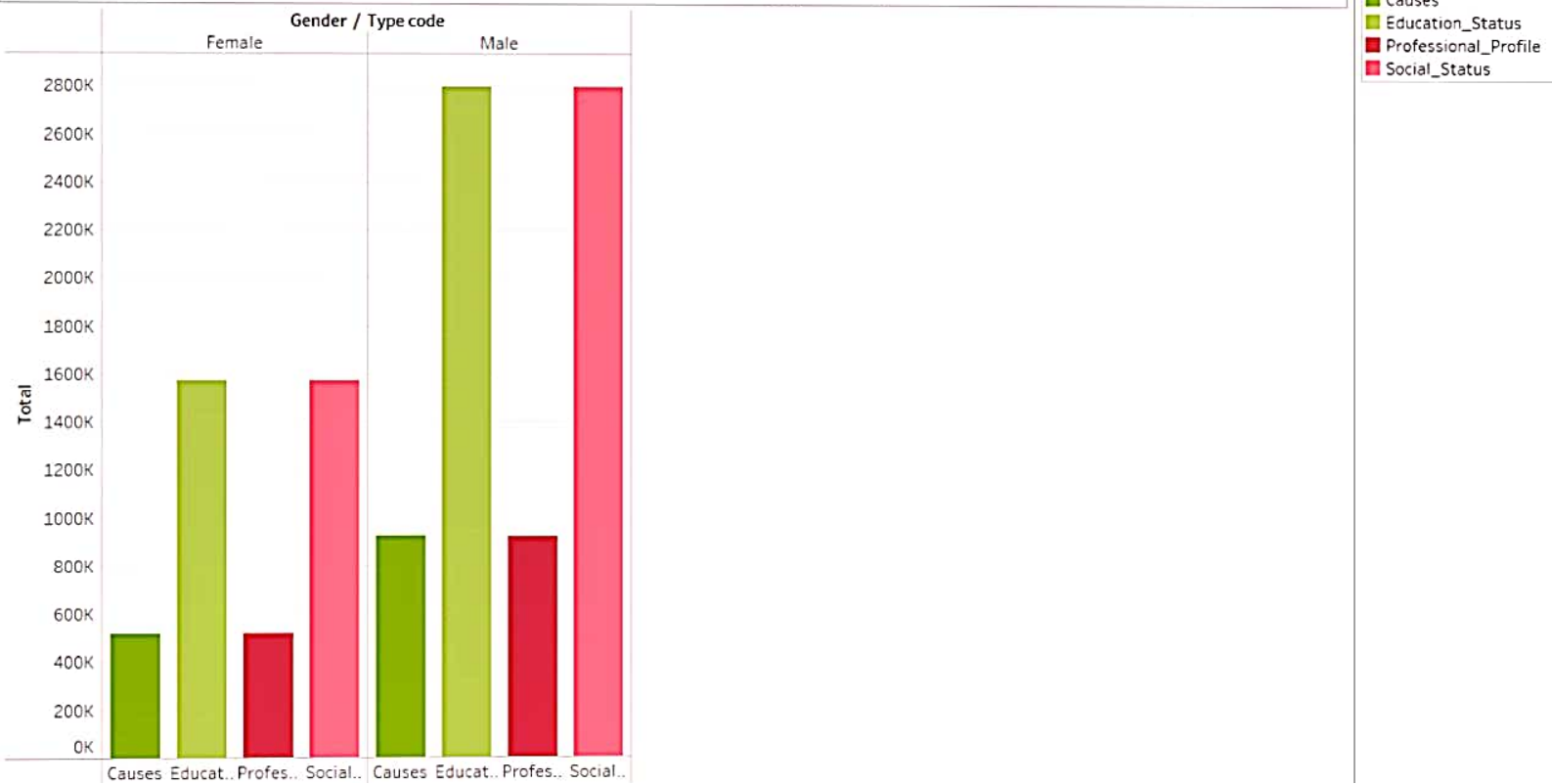
+

+

+

+

Reasons behind Suicides happening in India





Data Analytics
Suicides in India 2001-20...

Search

Tables

Age group

Gender

State

Type

Type code

Year

Measure Names

Total

Latitude (generated)

Longitude (generated)

Suicides in India 2001-201...

Measure Values

Filters

Age group

Marks

Automatic

Color

Size

Label

Detail

Tooltip

Age group

Columns

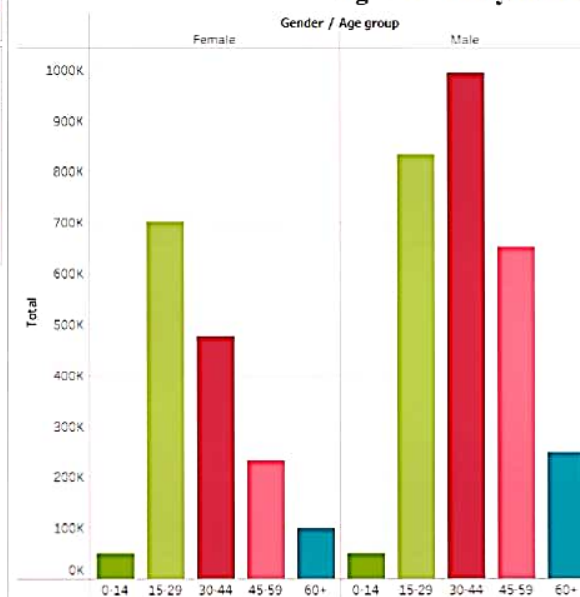
Gender

Age group

Rows

SUM(Total)

Age wise analysis of Suicide data



Age group

0-14

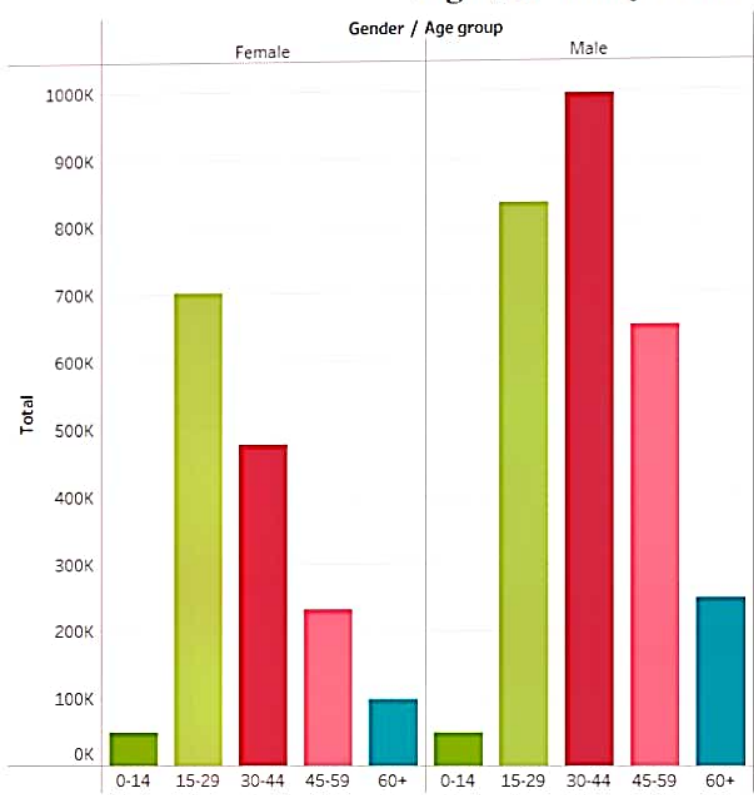
15-29

30-44

45-59

60+

Age wise analysis of Suicide data



- 0-14
- 15-29
- 30-44
- 45-59
- 60+

Data Analytics

Suicides in India 2001-20...

Search 🔍

Tables

Age group

Gender

State

Type

Type code

Year

Measure Names

Total

Latitude (generated)

Longitude (generated)

Suicides in India 2001-201...

Measure Values

Filters

Type code

Action (Gender, Ty...

Marks

Automatic

Color

Size

Label

Detail

Tooltip

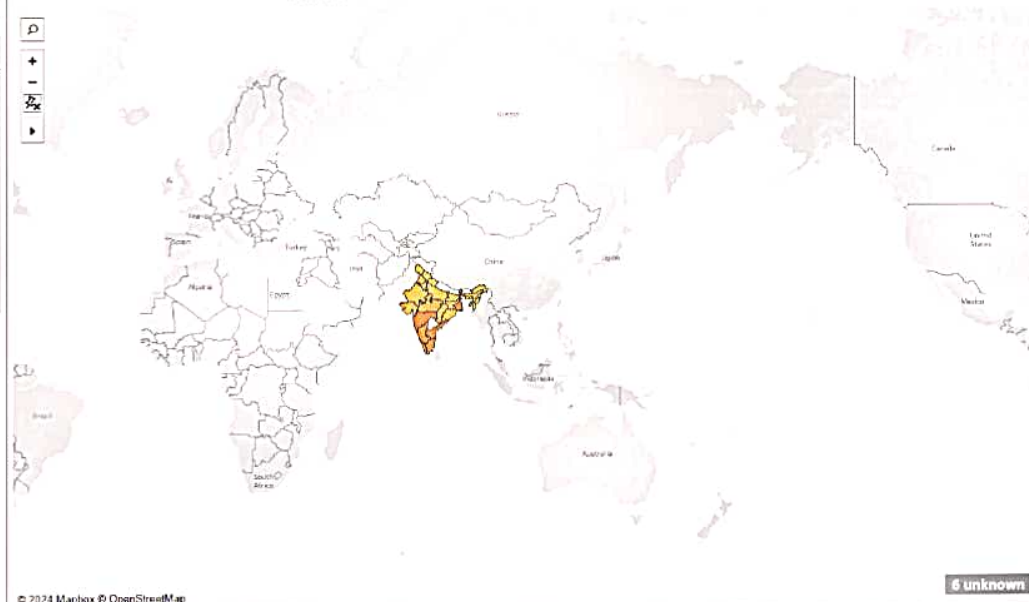
State

SUM(Total)

Columns Longitude (generate...

Rows Latitude (generated)

State VS No. of Suicides based on Reason



Type code

☒ (All)☒ Causes☒ Education_Status☒ Means_adopted☒ Professional_Profile☒ Social_Status

SUM(Total)

50 29,11,862

6 unknown

Data Source

Reasons behind suicides happen...

Relationship Between years & S...

Age wise analysis of Suicide data

State VS No. of Suicides based...

Dashboard 3

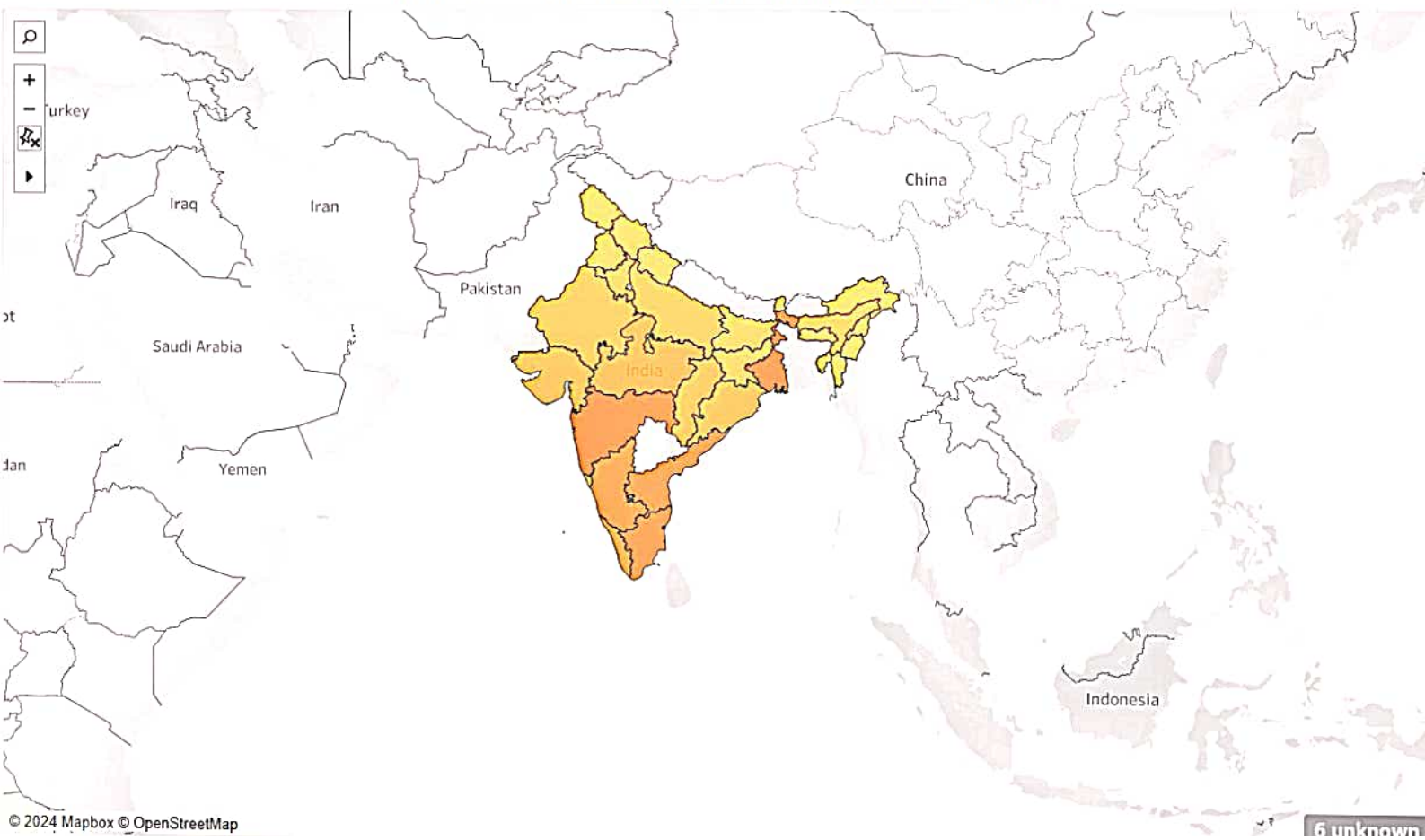
Dashboard 1

Dashboard 1 (2)

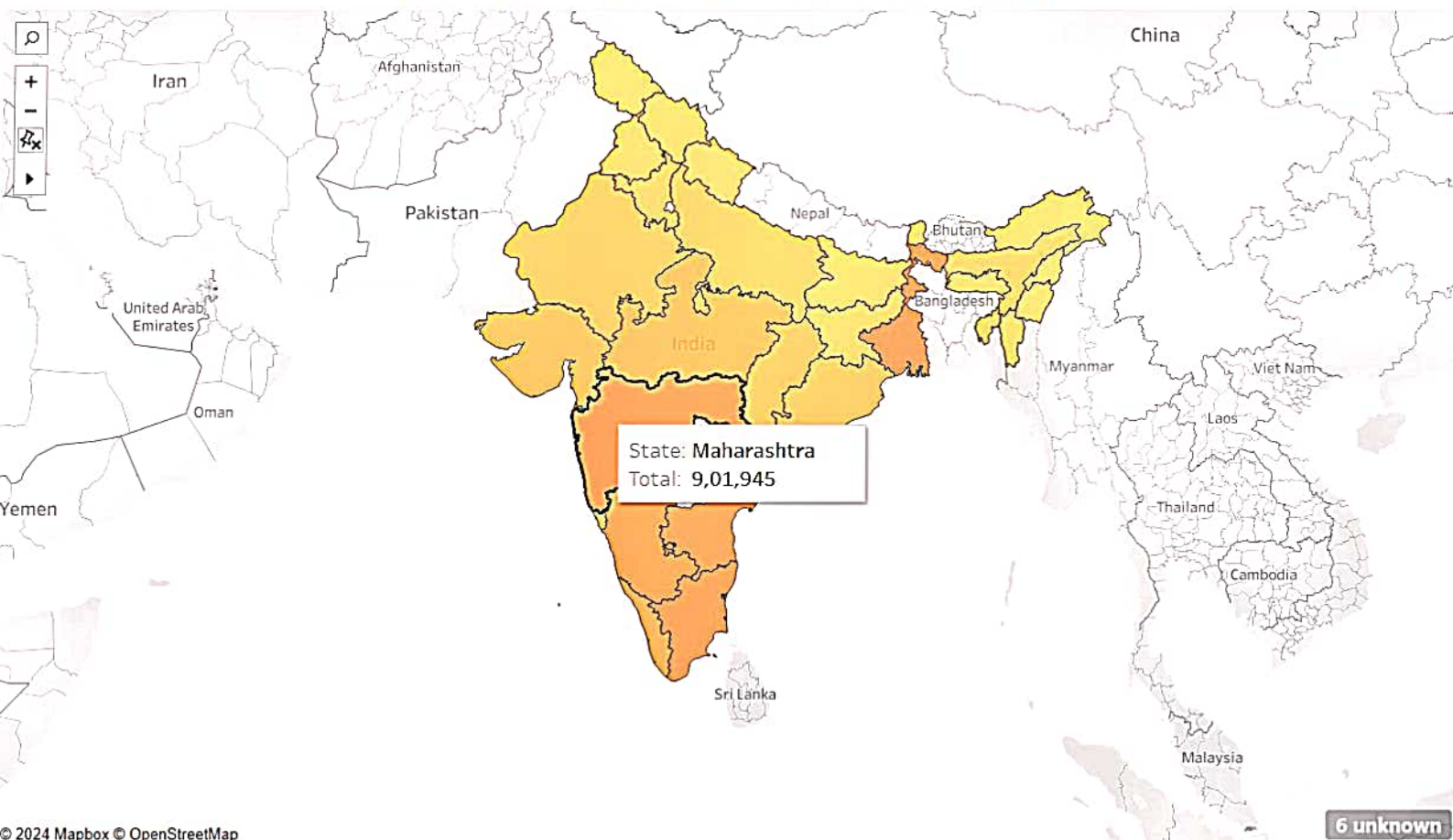
Story 1

Suicides in India 2001-2011: 13,071,714

State VS No. of Suicides based on Reason



State VS No. of Suicides based on Reason



Dashboard Layout

Default
Phone

Device Preview

Size
Automatic

Sheets

- Reasons behind...
- Relationship...
- Age wise analysi...
- State VS No. of ...

Objects

- Horizontal Container
- Vertical Container
- Text
- Extension
- Ask Data
- Data Story
- Image

Tiled Floating

☐ Show dashboard title

Data Source Reasons behind suicides happen... Relationship Between years & S... Age wise analysis of Suicide data State VS No. of Suicides based o... Dashboard 3 Dashboard 1 Dashboard 1 (2) Story 1

39°C
Sunny

Search

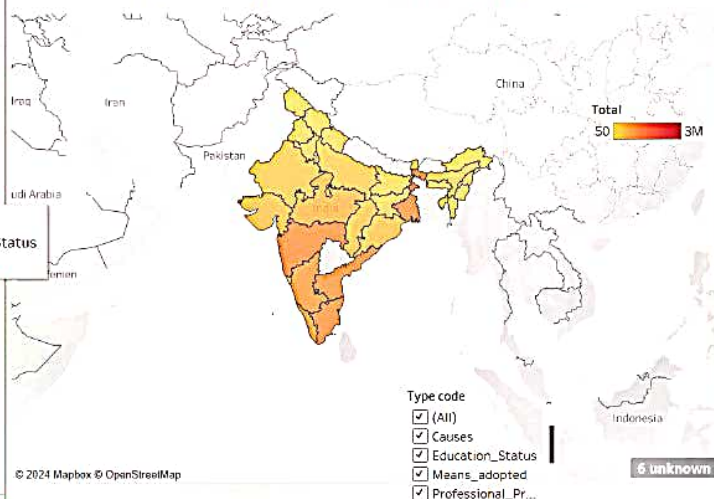
ENG
IN16:38
27-04-2024

Suicides in India Visualizations 2001-2012

Reasons behind Suicides happening in India



State VS No. of Suicides based on Reason



Dashboard Layout

- Default
- Phone
- Device Preview

Size Automatic

Sheets

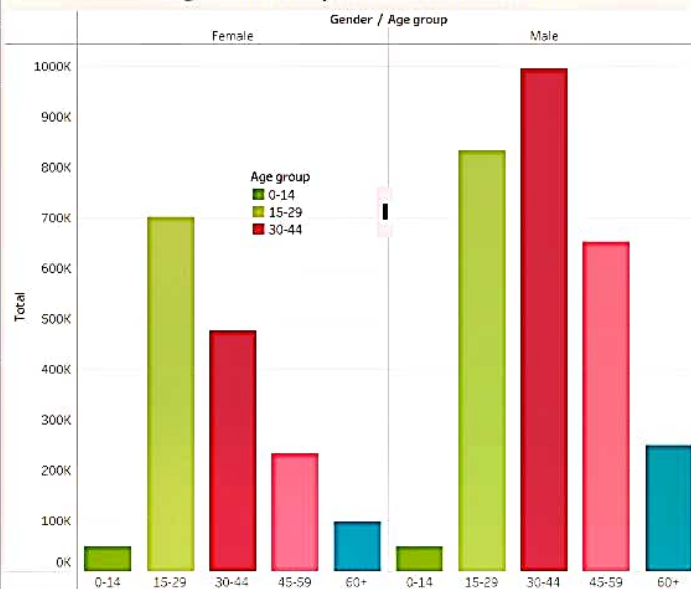
- Reasons behind...
- Relationship...
- Age wise analysi...
- State VS No. of ...

Objects

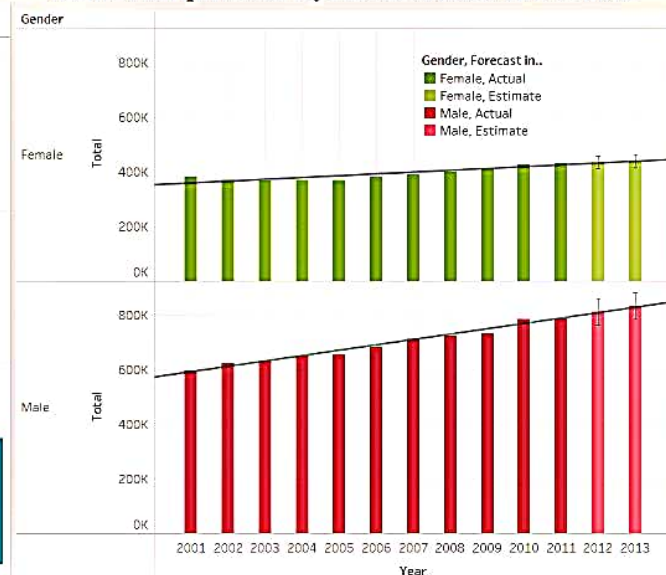
- Horizontal Container
- Vertical Container
- Text
- Extension
- Ask Data
- Data Story
- Image

Tiled Floating Show dashboard title

Age wise analysis of Suicide data



Relationship Between years & Suicide cases count

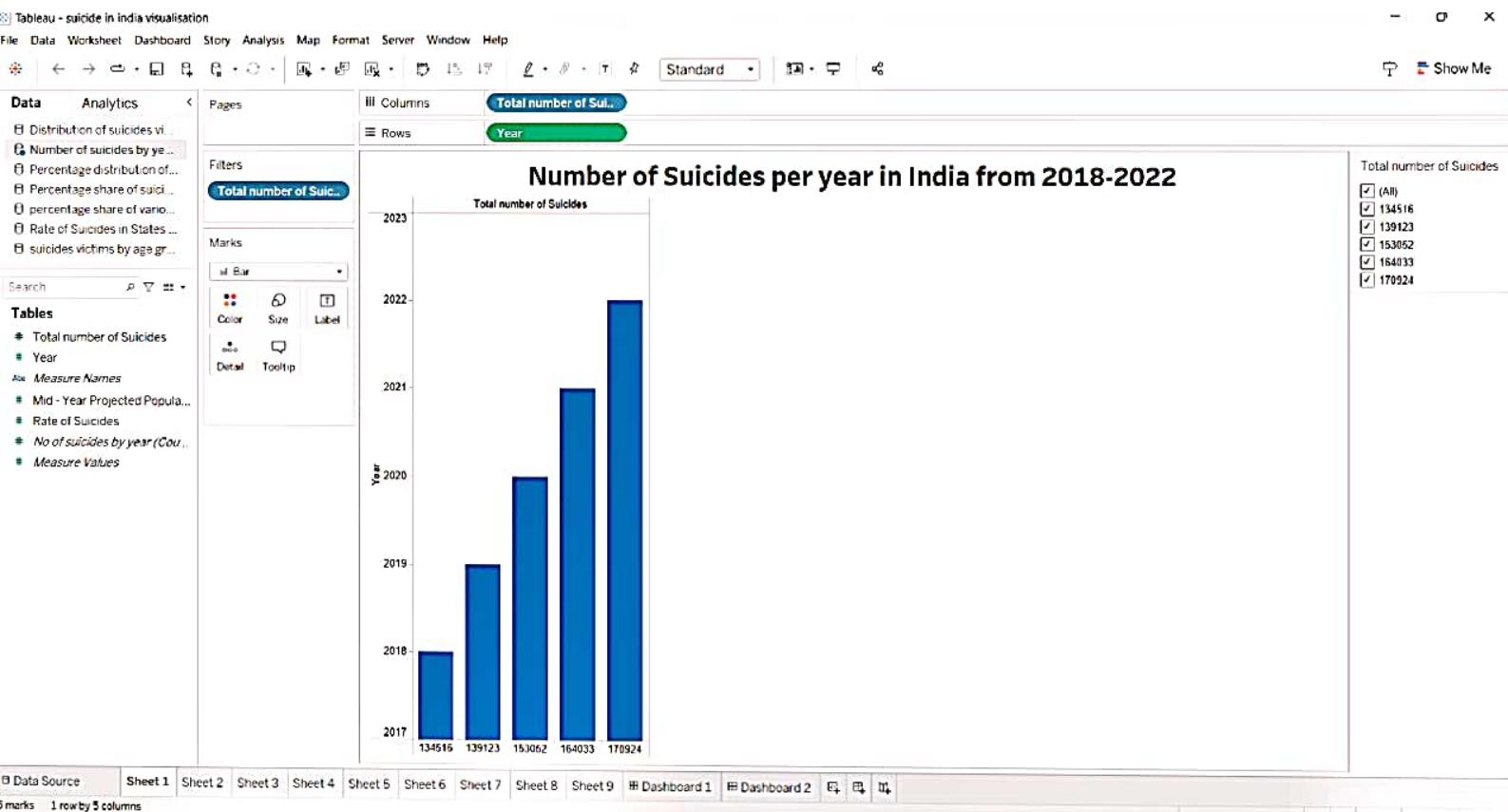


Blank	Duplicate
1	1
2	2
3	3
4	4
5	5
6	6
7	7
8	8
9	9
10	10
11	11
12	12
13	13
14	14
15	15
16	16
17	17
18	18
19	19
20	20
21	21
22	22
23	23
24	24
25	25
26	26
27	27
28	28
29	29
30	30
31	31
32	32
33	33
34	34
35	35
36	36
37	37
38	38
39	39
40	40
41	41
42	42
43	43
44	44
45	45
46	46
47	47
48	48
49	49
50	50
51	51
52	52
53	53
54	54
55	55
56	56
57	57
58	58
59	59
60	60
61	61
62	62
63	63
64	64
65	65
66	66
67	67
68	68
69	69
70	70
71	71
72	72
73	73
74	74
75	75
76	76
77	77
78	78
79	79
80	80
81	81
82	82
83	83
84	84
85	85
86	86
87	87
88	88
89	89
90	90
91	91
92	92
93	93
94	94
95	95
96	96
97	97
98	98
99	99
100	100

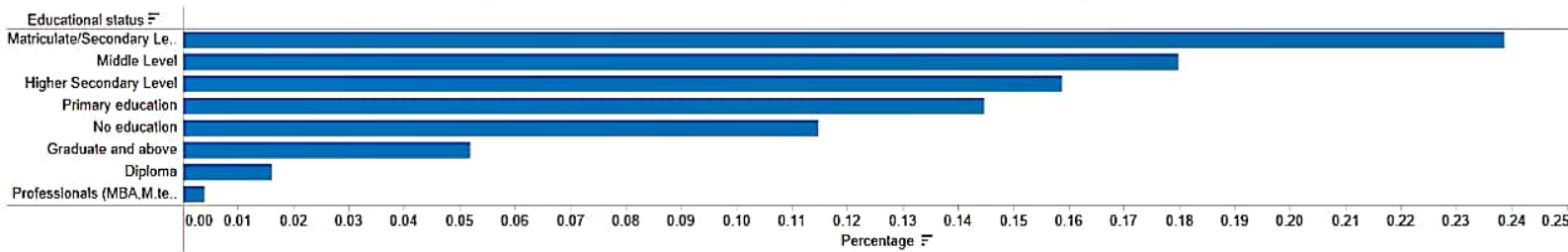
Generic Desktop (1366 x 7... -

[title page](#)
[Top Reasons Behind Suicides in](#)
[Relationship Between Age](#)

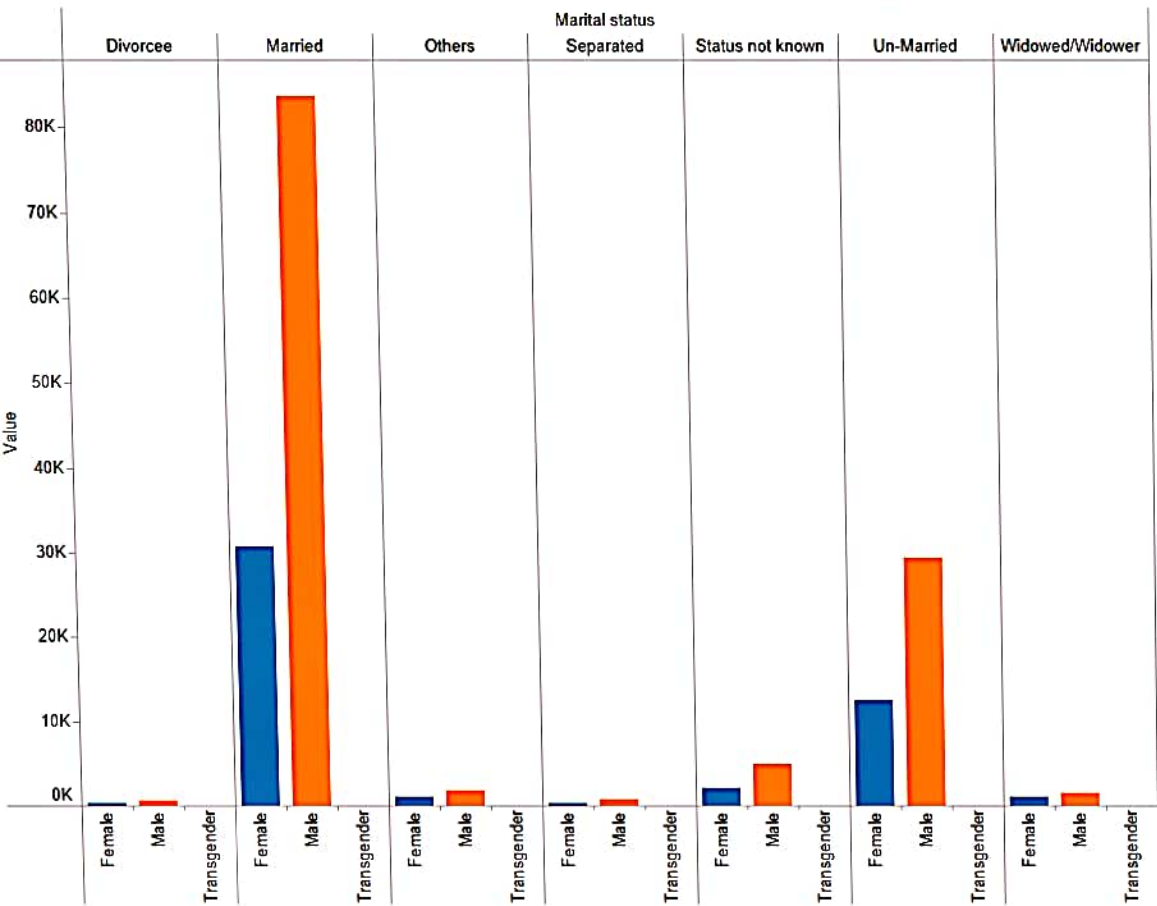




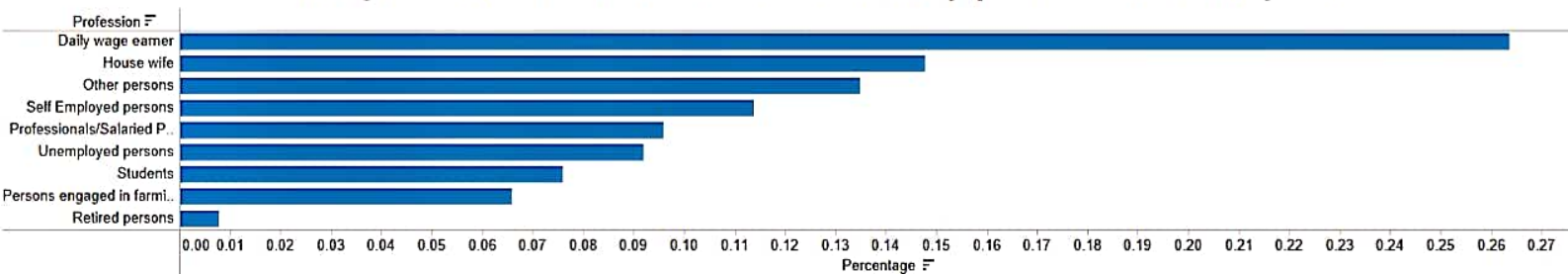
Percentage share of Suicides based on Educational status 2022



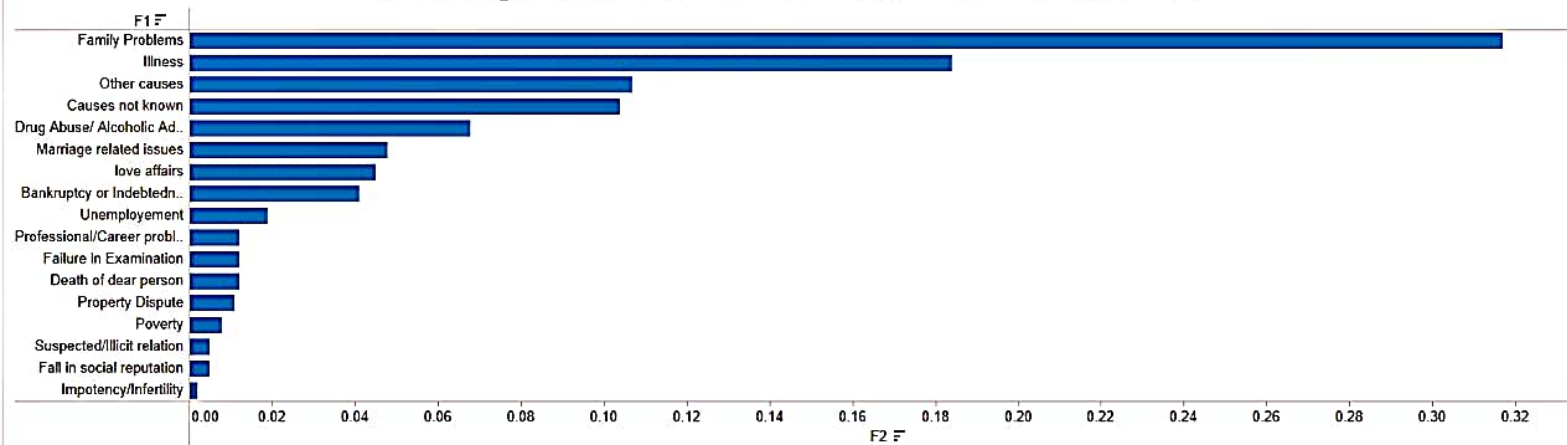
Distribution of suicides victims by martial status 2022



Percentage distribution of suicide victims by profession during 2022



Percentage share of Various Causes of Suicides 2022



Data Analytics

- Distribution of suicides vi...
- Number of suicides by ye...
- Percentage distribution of...
- Percentage share of suici...
- percentage share of vario...
- Rate of Suicides in States ...
- suicides victims by age gr...

Search

Tables

- Alt: States/UTs
- Alt: Measure Names
- # Rate
- # rate of suicides in states (C...
- # Measure Values

Pages

Filters

Marks

Automatic

- Color
- Size
- Label
- Detail
- Tooltip

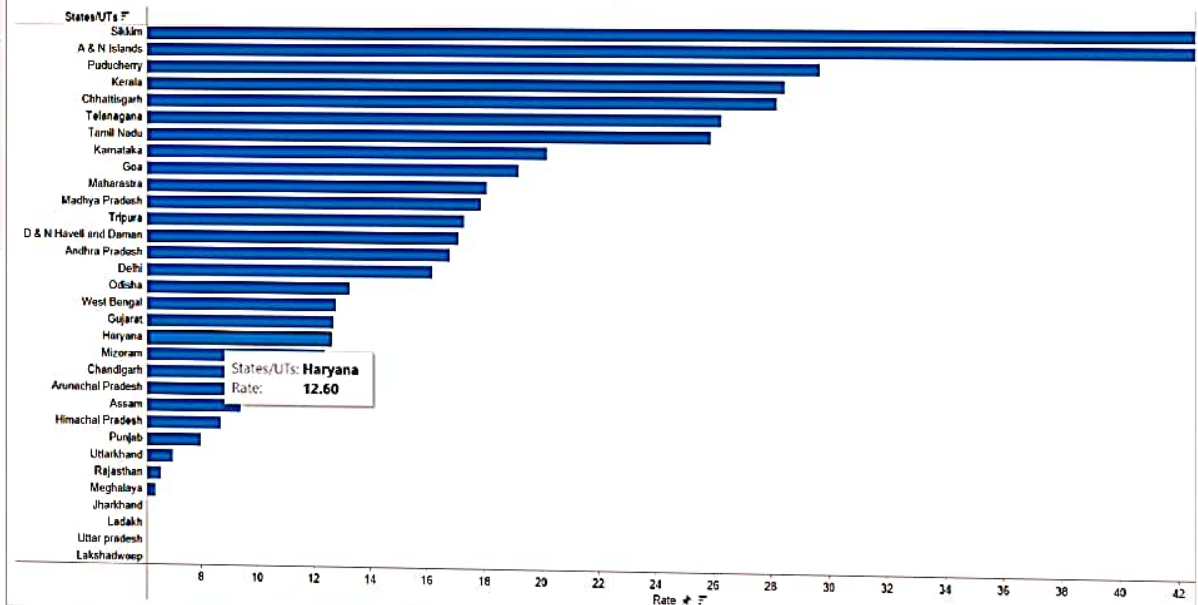
Columns

SUM(Rate)

Rows

States/UTs

Rate of Suicides in States in 2022



Dashboard Layout

Default
Phone

Device Preview

Size

Automatic

Sheets

- Sheet 1
- Sheet 2
- Sheet 3
- Sheet 4
- Sheet 5
- Sheet 6
- Sheet 7
- Sheet 8
- Sheet 9

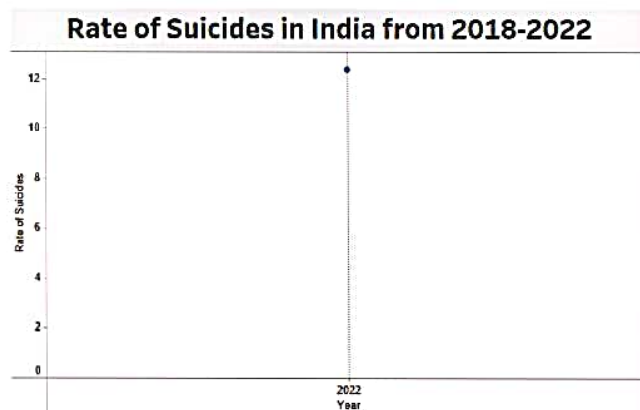
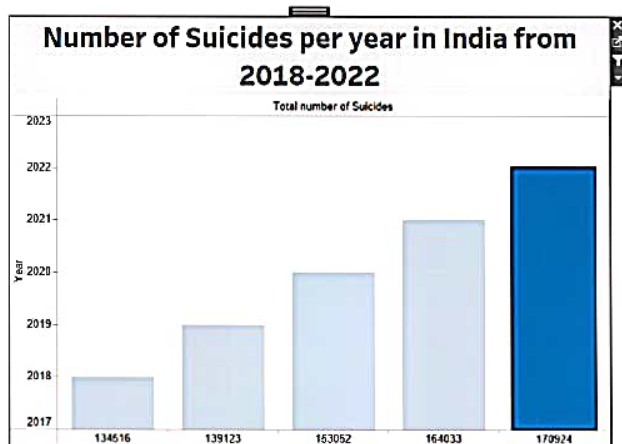
Objects

- Horizontal Container
- Vertical Container
- Text
- Extension
- Ask Data
- Data Story
- Image

Tiled Floating

Show dashboard title

Suicide Rate in India from 2018-2022



Dashboard Layout

Default
Phone

Device Preview

Size

Automatic

Sheets

- Sheet 1
- Sheet 2
- Sheet 3
- Sheet 4
- Sheet 5
- Sheet 6
- Sheet 7
- Sheet 8
- Sheet 9

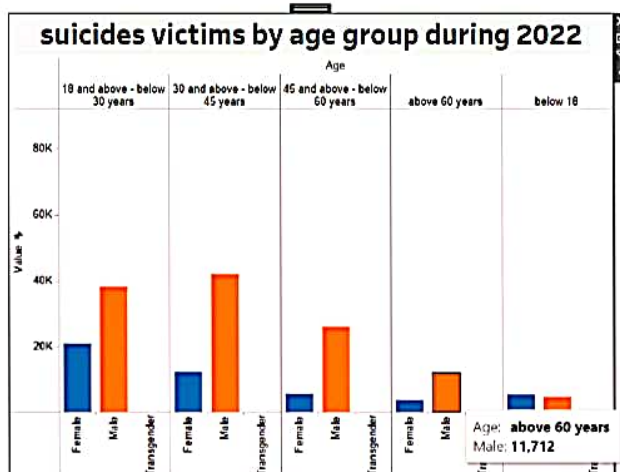
Objects

- Horizontal Container
- Vertical Container
- Text
- Extension
- Ask Data
- Data Story
- Image

Tiled Floating

Show dashboard title

Suicides in India 2022



Distribution of suicides victims by marital status 2022

