



# Executive Dashboard

Select Year

2016 2017 2018

## SUMMARY for All

8,578,989 €

Revenue

7,078

Total Units

1,615

# Units

1,444

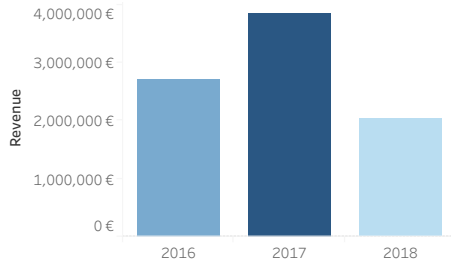
# Customers

## Profitability at a glance for All Regions

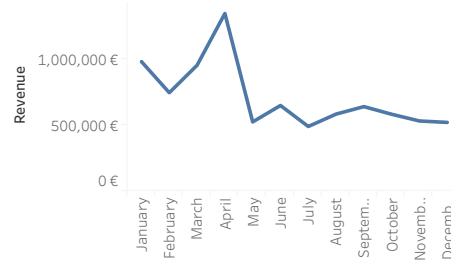
State

All

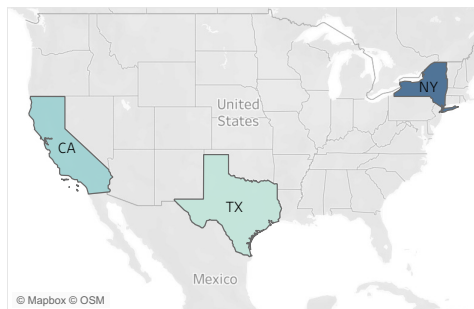
### Revenue/Year



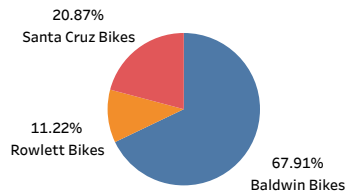
### Revenue/Month



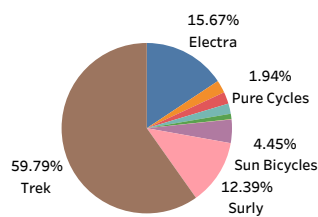
### Revenue/State



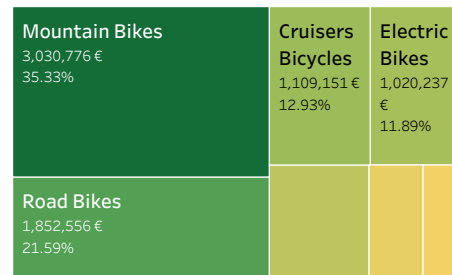
### Revenue/Store



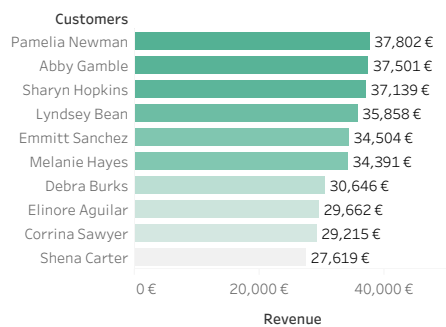
### Revenue/Brand



### Revenue/Category



## Top Customers



## Revenue Per Sales Rep

