

Bug reports

API Bugs:

a- POST

| Bug | Description |
|--------------------|--|
| ID | - 1 |
| Title | - Token isn't returned in response when creating a user |
| Priority | - High |
| Steps to reproduce | <p>1- Create a new user using this Curl (change value of email)</p> <pre>curl --location 'http://localhost:3000/api/v1/users' \ --header 'Content-Type: application/json' \ --data-raw '{ "email": "test@test.testt", "name": "test", "password": "mee" }'</pre> |
| Expected Results | - Response should return message of success and token |
| Actual Result | - Token isn't returned |

| Bug | | Description |
|--------------------|-----|---|
| ID | - 2 | |
| Title | - | Creating a user empty json is acceptable |
| Priority | - | High |
| Steps to reproduce | 1- | Create a new user using this Curl <pre>curl --location 'http://localhost:3000/api/v1/users' \ --header 'Content-Type: application/json' \ --data '{ }'</pre> |
| Expected Results | - | Request should return 400, and user shouldn't be registered. |
| Actual Result | - | Request returns OK and user is registered. |

b- PATCH

| Bug | Description |
|--------------------|---|
| ID | - 3 |
| Title | - Updating a user empty json is acceptable |
| Priority | - High |
| Steps to reproduce | <p>1- Create a new user using this Curl.</p> <pre>curl --location 'http://localhost:3000/api/v1/users' \ --header 'Content-Type: application/json' \ --data-raw '{ "email": "test11@test.test", "name": "test", "password": "mee" }'</pre> <p>2- Run this Curl have the user token.</p> <pre>curl --location 'http://localhost:3000/api/v1/auth' \ --header 'Content-Type: application/json' \ --data-raw '{ "email": "test11@test.test", "password": "mee" }'</pre> <p>3- Run the update curl and add the token to the authorization header.</p> <pre>curl --location --request PATCH 'http://localhost:3000/api/v1/users' \ --header 'Authorization: eyJhbGciOiJIUzI1NiIsInR5cCI6IkpXVCJ9.eyJlbWFpbCI6InRlc3QxMUB0Z XN0LnRlc3QlLCJpZCI6MjMyMjAsImhhdCI6MTY4OTYyMDc2OCwiZXhwIjoxNjg 5NzA3MTY4fQ.Cv0uuuvYJZoJoGePzolflxnCFGOs602Xi-sGLETDokI' \ --header 'Content-Type: text/plain' \ --data '{}'</pre> |

| | |
|--|---|
| Ex pec ted Res ults | <ul style="list-style-type: none">- Request should return 400 and bad request |
| Act ual Res ult | <ul style="list-style-type: none">- Request returns OK and user is updated. |

| Bug | Description |
|--------------------|---|
| ID | - 4 |
| Title | - Extra “!” in response message |
| Priority | - low |
| Steps to reproduce | <p>1- Update a user using this Curl</p> <pre>curl --location --request PATCH 'http://localhost:3000/api/v1/users' \ --header 'Authorization: eyJhbGciOiJIUzI1NiIsInR5cCI6IkpXVCJ9.eyJlbWFpbCI6Im5ld2JiX2VtYWlsQGdtYWlsLmNvbSIsImklIjo0NTg3MCwiaWF0IjoxNjg5MzcxNDcyLCJleHAiOjE2ODk0NTc4NzJ9.TFPSgqySD8rnWWx_zGgmtsgS3vX7KYk3VXZPO6BSAN4' \ --header 'Content-Type: application/json' \ --data-raw '{ "name": "newName", "email": "new_email2@gmail.com", "password": "newpassword123" }'</pre> |
| Expected Results | - “User updated with success” |
| Actual Result | - “User updated with success!” |

C. AUTH

| Bug | | Description |
|--------------------|----|---|
| ID | - | 5 |
| Title | - | Authenticating a user with empty json is acceptable |
| Priority | - | High |
| Steps to reproduce | 1- | Run this Curl have the user token. <pre>curl --location 'http://localhost:3000/api/v1/auth' \ --header 'Content-Type: application/json' \ --data-raw '{ }'</pre> |
| Expected Results | - | Request should return 400 and bad request |
| Actual Result | - | Request returns OK and user is updated. |

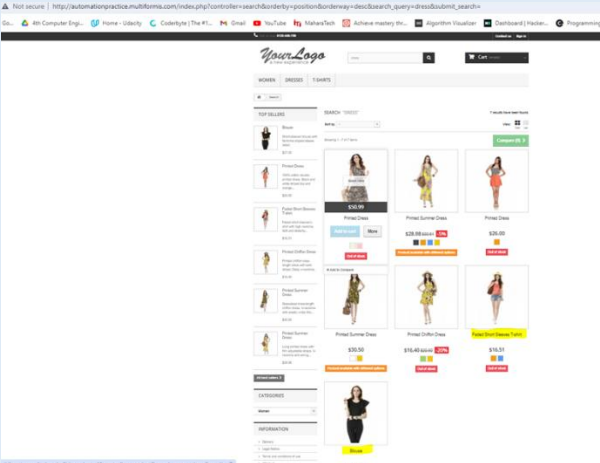
d. DELETE

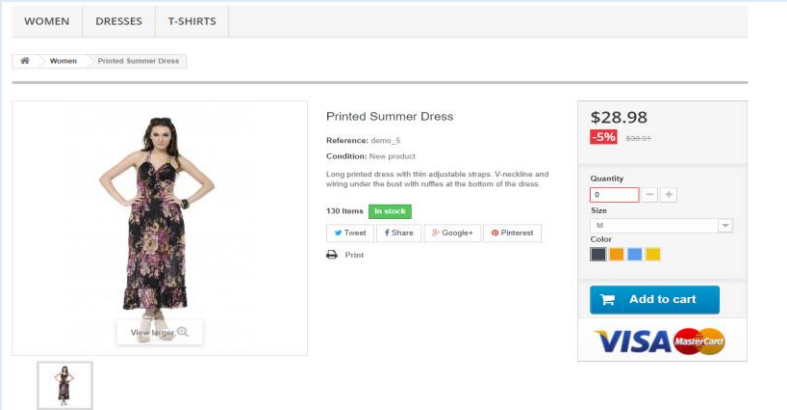
| Bug | Description |
|--------------------|--|
| ID | - 6 |
| Title | - Deleting a user returns internal server error even if the user is deleted |
| Priority | - High |
| Steps to reproduce | <p>1- Create a new user using this Curl.</p> <pre>curl --location 'http://localhost:3000/api/v1/users' \ --header 'Content-Type: application/json' \ --data-raw '{ "email": "test11@test.test", "name": "test", "password": "mee" }'</pre> <p>2- Run this Curl have the user token.</p> <pre>curl --location 'http://localhost:3000/api/v1/auth' \ --header 'Content-Type: application/json' \ --data-raw '{ "email": "test11@test.test", "password": "mee" }'</pre> <p>3- Run the delete curl and add the token to the authorization header.</p> <pre>curl --location --request DELETE 'http://localhost:3000/api/v1/users' \ --header 'Authorization: eyJhbGciOiJIUzI1NiIsInR5cCI6IkpXVCJ9.eyJlbWFnZW50IjI0ODk0NDM5ODZ9.fTNCTXmX6wVflnYVtuzis2oxcu-DXJxCso4SVLM_gHY' \ --data ''</pre> |
| Expected | - User should be deleted successfully, and response should return 200 |

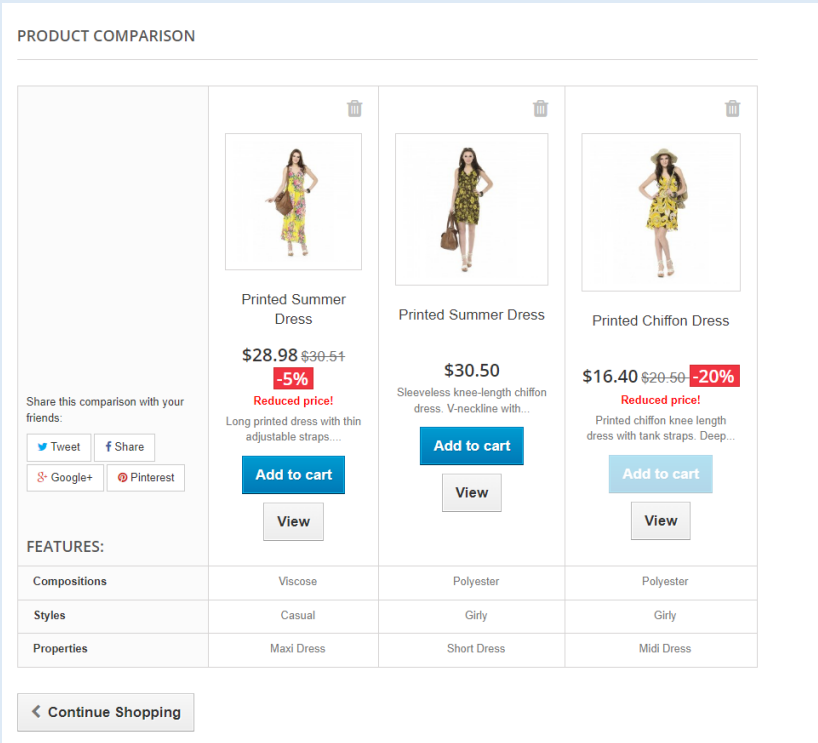
| | |
|------------------------------------|---|
| ted Res ults | |
| Act ual Res ult | <ul style="list-style-type: none">- Internal server error and user is deleted |

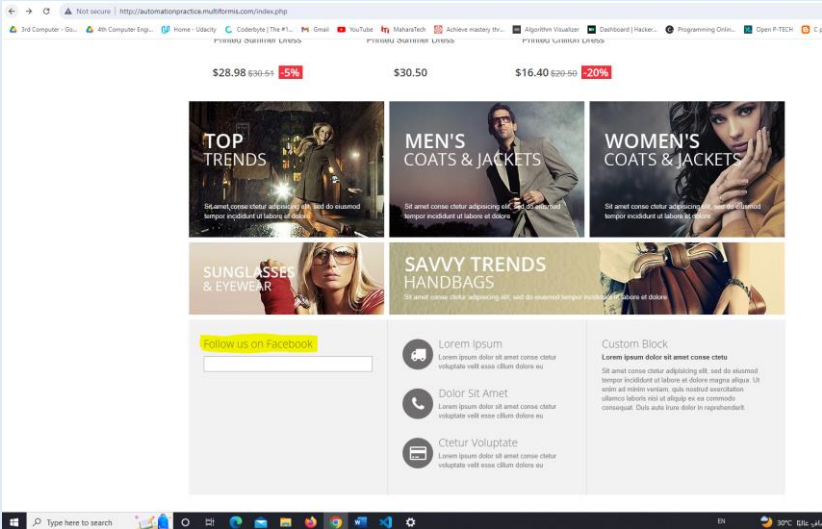
| Bug | | Description |
|--------------------|---|-------------|
| ID | - 7 | |
| Title | - Token isn't returned in response when creating a user | |
| Priority | - High | |
| Steps to reproduce | 1- Create a new user using this Curl (change value of email) <pre>curl --location 'http://localhost:3000/api/v1/users' \ --header 'Content-Type: application/json' \ --data-raw '{ "email": "test@test.testt", "name": "test", "password": "mee" }'</pre> | |
| Expected Results | - Response should return message of success and token | |
| Actual Result | - Token isn't returned | |

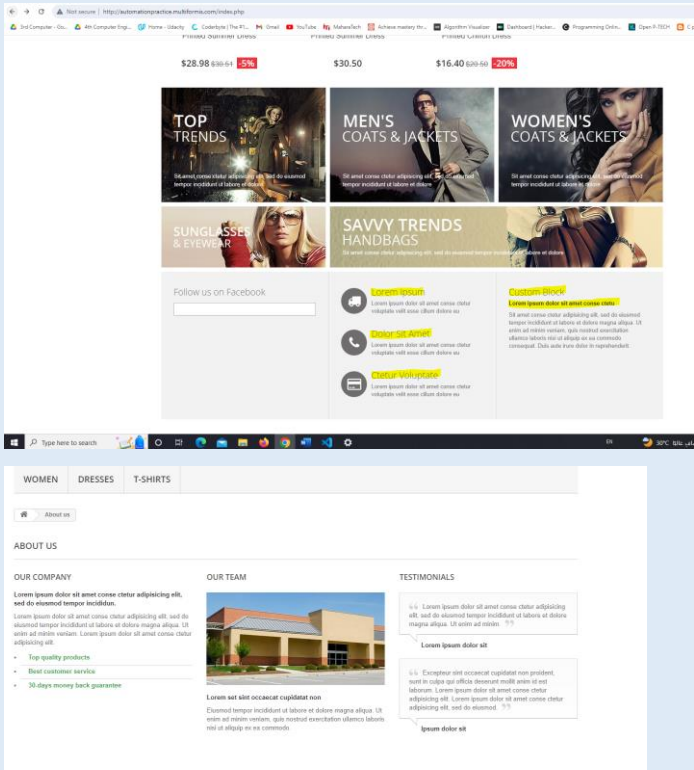
UI Bugs:

| Bug | Description |
|--------------------|--|
| ID | - 1 |
| Title | - Other results appear when searching for dress. |
| Priority | - High |
| Steps to reproduce | 1- Navigate to website http://automationpractice.multiformis.com/index.php?searchorderby=position&orderway=desc&search_query=dress&submit_search= 2- Search for dress. |
| Expected Results | - Only dress results should be returned |
| Actual Result | - Other results appear, not only dresses |
| Screenshot |  <p>The screenshot displays the homepage of 'Your Logo' after a search for 'dress'. On the left, there's a sidebar with categories like 'TOP SELLERS', 'New Arrivals', 'Featured Products', and 'Recommended Products'. The main area shows a grid of product listings. Each listing includes a product image, name, price, and a 'View Product' button. Some products are highlighted as 'Special Price' or 'New'. The search results include various types of dresses, such as 'Dress - Black', 'Dress - White', 'Dress - Yellow', etc., along with other clothing items like 'Top - Black' and 'Skirt - Black'.</p> |

| Bug | Description |
|--------------------|--|
| ID | - 2 |
| Title | - Quantity field accepts 0 when it shouldn't |
| Priority | - Medium |
| Steps to reproduce | 1- Navigate to website http://automationpractice.multiformis.com/index.php? 2- Open any product. 3- Edit the quantity field to be 0 |
| Expected Results | - Add to cart button should be disabled or have a more descriptive message when changing quantity to 0 and adding it to cart. |
| Actual Result | - Add to cart button isn't disabled, error message is "Null quantity." |
| Screenshot |  <p>The screenshot shows a product page for a 'Printed Summer Dress'. The page includes a navigation bar with 'WOMEN', 'DRESSES', and 'T-SHIRTS'. Below the navigation bar, there's a breadcrumb trail: 'Women > Printed Summer Dress'. The main content area features a large image of a woman wearing the dress, a 'View image' link, and a smaller thumbnail image. To the right of the image, the product name 'Printed Summer Dress' is displayed, along with its reference 'demo_5', condition 'New product', and a description: 'Long printed dress with thin adjustable straps. V-neckline and wiring under the bust with ruffles at the bottom of the dress.' Below the description, there's a '130 Items' count, a 'In stock' status, and social media sharing links for Twitter, Facebook, Google+, and Pinterest. A 'Print' button is also visible. On the right side of the page, the price is '\$28.98' with a '-5%' discount. Below the price, there's a 'Quantity' field set to '0', a 'Size' dropdown menu set to 'M', and a 'Color' dropdown menu. At the bottom of this section, there's an 'Add to cart' button and a 'VISA MasterCard' logo.</p> |

| Bug | Description |
|--------------------|---|
| ID | - 3 |
| Title | - Pictures and Buttons aren't aligned in comparison page. |
| Priority | - Medium |
| Steps to reproduce | 1- Navigate to website http://automationpractice.multiformis.com/index.php? 2- Add 3 or more products to the comparison that have different prices or discount values. |
| Expected Results | - All UI should be aligned regardless of the extra text, they should be aligned. |
| Actual Result | - Pictures, Add to cart and view buttons aren't aligned. |
| Screenshot |  <p>The screenshot shows a 'PRODUCT COMPARISON' page with three dresses. The layout is misaligned: the first dress's 'Add to cart' button is below its description, while the others are to the right. The second dress's 'View' button is below its description, while the others are to the right. The third dress's 'Add to cart' button is below its description, while the others are to the right. The 'View' button for the third dress is below its description, while the others are to the right. The 'Continue Shopping' button is at the bottom left.</p> |

| Bug | Description |
|--------------------|---|
| ID | - 4 |
| Title | - Missing Link for follow us on Facebook |
| Priority | - Medium |
| Steps to reproduce | 1- Navigate to website http://automationpractice.multiformis.com/index.php? 2- Scroll down to the bottom of the Page |
| Expected Results | - A link or icon should be found |
| Actual Result | - An empty label is found instead |
| Screenshot |  <p>The screenshot shows the footer of a website. It features a 'Follow us on Facebook' button with a yellow background and a white outline. Below the button is a search bar. To the right of the button are three social media icons: a truck, a phone, and a wallet, each with a corresponding label and a brief description. The labels are 'Lorem ipsum', 'Dolor Sit Amet', and 'Cretur Voluptate'. The descriptions are placeholder text. The button is empty, which is the bug being reported.</p> |

| Bug | Description |
|--------------------|--|
| ID | - 5 |
| Title | - Different language is added to the website for some sections |
| Priority | - Medium |
| Steps to reproduce | 1- Navigate to website http://automationpractice.multiformis.com/index.php? 2- Scroll down to the bottom of the Page 3- Open A bout us Page |
| Expected Results | - All text should be in unified in one language |
| Actual Result | - Different language is detected in some sections such as the bottom of the home page and in the “About us” page. |
| Screenshot |  <p>The screenshot shows two parts of the website. The top part is the main shopping page with product categories like 'TOP TRENDS', 'MEN'S COATS & JACKETS', 'WOMEN'S COATS & JACKETS', 'SUNGLASSES & EYEWEAR', and 'SAVVY TRENDS HANDBAGS'. The bottom part is the 'About us' page, which contains sections for 'OUR COMPANY', 'OUR TEAM', and 'TESTIMONIALS'. The text in the 'About us' page is a mix of English and Arabic, indicating a language detection or translation issue.</p> |

